

NOTICE OF SPECIAL MEETING

NOTICE IS HEREBY GIVEN that the President of the Board of Directors of the Mammoth Community Water District has called a **SPECIAL MEETING** to be held **WEDNESDAY, OCTOBER 28, 2020** at **9:00 A.M.**

Please Note:

Members of the public will have the opportunity to directly address the District Board of Directors concerning any item listed on the Agenda below before or during consideration of that item.

In accordance with the California Department of Public Health's and Governor Newsom's Executive Orders N-29-20 and N-33-20, the District boardroom is closed and this meeting will be conducted solely by video/teleconference with members of the Board attending from separate remote locations in response to the threat of COVID-19. The public is invited to listen, observe, and provide comments during the meeting by either method provided for below. The Board President will call for public comment on each agenda at the appropriate time and all votes will be taken by roll call.

For members of the public interested in viewing and having the ability to comment at the public meeting via Zoom, an internet enabled computer equipped with a microphone and speaker or a mobile device with a data plan is required. Use of a webcam is optional. You also may call in to the meeting using teleconference without video. Directors, staff, and members of the public who wish to participate in the meeting may do so by joining the following Zoom Videoconference Meeting: https://zoom.us/j/7609342596 (meeting ID: 760 934 2596) OR join via teleconference by dialing 1-669-900-9128,760-934-2596#.

<u>AGENDA</u>

9:00 A.M.

Roll Call

Directors Cage, Creasy, Domaille, Smith, and Thompson

Consent Agenda A

All matters listed are considered to be routine by the Board and may be enacted on by one motion. There will be no separate discussion on these items unless requested by the Board. If discussion is requested, that item will be moved and considered separately after adoption of the consent agenda.

A-1 Approval of September 2020 Check Disbursements (Springbrook #'s 58148 – 58313)

Consent Agenda B — **Staff Reports**

All matters listed are considered to be routine by the Board and may be acted on by one motion. There will be no separate discussion on these items unless requested by the Board. If discussion is requested, that item will be moved and considered separately after adoption of the consent agenda.

- B-1 Operations Department Report
- **B-2** Maintenance Department Report
- B-3 Finance Department Report
- **B-4** Engineering Department Report
- B-5 Information Services Report
- B-6 Personnel Services Report
- **B-7** Regulatory Support Services Report
- **B-8** General Manager's Report

Current Business

C-1 Quarterly Water Supply Update

C-2 Presentation, Discussion, and Possible Direction Regarding the Fiscal Year 2021 Mid-Year Financial Forecast

C-3 Update on Status of the Fiscal Year 2021 Strategic Plan

C-4 Discussion and Possible Approval of a Request to Refinance a Primary Loan under the Employee Home Purchase Assistance Program

C-5 Consideration and Possible Approval of Adjustments in Compensation and Benefits provided to the General Manager (*to be considered after closed session*)

Board Member's Committee Reports

Committee Meetings Held:

Technical Services Committee – *October 27, 2020* Investment Committee – *October 27, 2020* Finance Committee – *October 27, 2020*

Director Comments, Requests, and Reports

Attorney's Report

Closed Session

D-1 Conference with Real Property Negotiators

Pursuant to Government Code Sections 54954.5(e) and 54956.8 Property Description: Mono County APNs – 035-100-003; 035-010-020; 022-322-035 Under Negotiation: Price and Terms of Payment MCWD Negotiators: Mark Busby, Garrett Higerd, and Tom Cage Property Owner Negotiator: Town of Mammoth Lakes

D-2 Conference with Real Property Negotiators

Pursuant to Government Code Sections 54954.5(e) and 54956.8 Property Description: Mono County APN – 035-090-008 Under Negotiation: Price and Terms of Payment MCWD Negotiators: Mark Busby, Garrett Higerd, and Tom Cage Property Owner Negotiator: Scott Voss

D-3 Public Employee Performance Evaluation – General Manager

Pursuant to Government Code sections 54954.5(e) and 54957

D-4 Conference with District Labor Negotiators

Pursuant to Government Code sections 54954.5(f) and 54957.6 District Negotiators: Tom Smith and Robert Creasy Direction concerning proposed terms of General Manager Employment agreement, including compensation and benefits

D-5 Conference with Legal Counsel

Existing Litigation – Pursuant to Government Code section 54956.9(a); International Union of Operating Engineers, Local 12 v. Mammoth Community Water District; Public Employment Relations Board

Adjournment

NOTE: Items listed on the agenda may be reviewed or acted upon by the Board in any order or sequence. The items are listed for identification purposes only.

The meeting will be held in the conference room at the District facility located one mile east of Old Mammoth Road on Meridian Boulevard, just off Highway 203, Mammoth Lakes, California.

MARK BUSBY General Manager

Date of Issuance: Friday, October 23, 2020

Posted: MCWD Office

MCWD Website: www.mcwd.dst.ca.us

cc: Members, Board of Directors Town of Mammoth Lakes KMMT, KIBS, KSRW Radio

In compliance with the Americans with Disabilities Act, if you need a disability related modification or accommodation to participate in this meeting please call Stephanie Hake at (760) 934-2596 at least one full day before the meeting.

Documents and material relating to an open session agenda item that are provided to the Mammoth Community Water District Board of Directors less than 72 hours prior to a regular meeting will be available for public inspection and copying at the District facility located at 1315 Meridian Boulevard, Mammoth Lakes, California.



NOTICE OF A TECHNICAL SERVICES COMMITTEE MEETING

NOTICE IS HEREBY GIVEN that the Technical Services Committee of the Board of Directors of the Mammoth Community Water District will hold a <u>TECHNICAL SERVICES COMMITTEE</u> <u>MEETING</u> to be held <u>TUESDAY, OCTOBER 27, 2020</u> at 8:00 A.M.

Please Note:

Members of the public will have the opportunity to directly address the District Board of Directors concerning any item listed on the Agenda below before or during consideration of that item.

In accordance with the California Department of Public Health's and Governor Newsom's Executive Orders N-29-20 and N-33-20, the District boardroom is closed and this meeting will be conducted solely by video/teleconference with members of the Board attending from separate remote locations in response to the threat of COVID-19. The public is invited to listen, observe, and provide comments during the meeting by either method provided for below. The Board President will call for public comment on each agenda item at the appropriate time and all votes will be taken by roll call.

For members of the public interested in viewing and having the ability to comment at the public meeting via Zoom, an internet enabled computer equipped with a microphone and speaker or a mobile device with a data plan is required. Use of a webcam is optional. You also may call in to the meeting using teleconference without video. Directors, staff, and members of the public who wish to participate in the meeting may do so by joining the following Zoom Videoconference Meeting: <u>https://zoom.us/i/7609342596 (</u>meeting ID: 760 934 2596) OR join via teleconference by dialing 1-669-900-9128, 760-934-2596#.

The agenda items are:

- 1. Review of the Operations Department Report (B-1)
- 2. Review of the Maintenance Department Report (B-2)
- 3. Review of the Engineering Department Report (B-4)
- 4. Review of the Information Services Report (B-5)
- 5. Discussion / Questions Regarding Other Department Reports
 - B-3 Finance Department Report
 - B-6 Personnel Services Report
 - B-7 Regulatory Support Services Report
 - B-8 General Manager's Report

The meeting will be held in the conference room at the District facility located one mile east of Old Mammoth Road on Meridian Boulevard, just off Highway 203, Mammoth Lakes, California.

TR

MARK BUSBY General Manager

Date of Issuance: Friday, October 23, 2020

Posted: MCWD Office

- MCWD Website: www.mcwd.dst.ca.us cc: Members, Board of Directors
- Town of Mammoth Lakes KMMT, KIBS, KSRW Radio

If you are an individual with a disability and need assistance or accommodation to participate in this Board meeting at any time, please call Stephanie Hake at (760) 934-2596, ext. 321, or email Ms. Hake at: <u>shake@mcwd.dst.ca.us</u>.

Documents and material relating to an open session agenda item that are provided to the Mammoth Community Water District Board of Directors less than 72 hours prior to a regular meeting will be available for public inspection and copying at the District facility located at 1315 Meridian Boulevard, Mammoth Lakes, California.



NOTICE OF A INVESTMENT COMMITTEE MEETING

NOTICE IS HEREBY GIVEN that the Finance Committee of the Board of Directors of the Mammoth Community Water District will hold an **INVESTMENT COMMITTEE MEETING** on **TUESDAY, OCTOBER 27, 2020** at **12:00 P.M.**

Please Note:

Members of the public will have the opportunity to directly address the District Board of Directors concerning any item listed on the Agenda below before or during consideration of that item.

In accordance with the California Department of Public Health's and Governor Newsom's Executive Orders N-29-20 and N-33-20, the District boardroom is closed and this meeting will be conducted solely by video/teleconference with members of the Board attending from separate remote locations in response to the threat of COVID-19. The public is invited to listen, observe, and provide comments during the meeting by either method provided for below. The Board President will call for public comment on each agenda item at the appropriate time and all votes will be taken by roll call.

For members of the public interested in viewing and having the ability to comment at the public meeting via Zoom, an internet enabled computer equipped with a microphone and speaker or a mobile device with a data plan is required. Use of a webcam is optional. You also may call in to the meeting using teleconference without video. Directors, staff, and members of the public who wish to participate in the meeting may do so by joining the following Zoom Videoconference Meeting: <u>https://zoom.us/j/7609342596</u> (meeting ID: 760 934 2596) OR Join via teleconference by dialing 1-669-900-9128, 760-934-2596#

The agenda items are:

- 1. Review Management of Investment Accounts with Advisors from Chandler Asset Management, Inc. (CAM) (CAM advisors will participate by teleconference)
- 2. Provide Direction to General Manager to Maintain or Change Current Allocation of Investments, Maintain or Change Specific Investments, or Make a Combination of Changes to Allocations or Investments to Meet Cash Flow Objectives

The meeting will be held in the conference room at the District facility located one mile east of Old Mammoth Road on Meridian Boulevard, just off Highway 203, Mammoth Lakes, California.

MARK BUSBY General Manager

Date of Issuance: Friday, October 23, 2020

Posted: MCWD Office MCWD Website: www.mcwd.dst.ca.us cc: Members, Board of Directors Town of Mammoth Lakes KMMT, KIBS, KSRW Radio

If you are an individual with a disability and need assistance or accommodation to participate in this Board meeting at any time, please call Stephanie Hake at (760) 934-2596, ext. 321, or email Ms. Hake at: shake@mcwd.dst.ca.us.

Documents and material relating to an open session agenda item that are provided to the Mammoth Community Water District Board of Directors less than 72 hours prior to a regular meeting will be available for public inspection and copying at the District facility located at 1315 Meridian Boulevard, Mammoth Lakes, California.



NOTICE OF A FINANCE COMMITTEE MEETING

NOTICE IS HEREBY GIVEN that the Finance Committee of the Board of Directors of the Mammoth Community Water District will hold a **<u>FINANCE COMMITTEE MEETING</u>** on **<u>TUESDAY, OCTOBER 27, 2020</u>** at <u>1:00 P.M.</u>

Please Note:

Members of the public will have the opportunity to directly address the District Board of Directors concerning any item listed on the Agenda below before or during consideration of that item.

In accordance with the California Department of Public Health's and Governor Newsom's Executive Orders N-29-20 and N-33-20, the District boardroom is closed and this meeting will be conducted solely by video/teleconference with members of the Board attending from separate remote locations in response to the threat of COVID-19. The public is invited to listen, observe, and provide comments during the meeting by either method provided for below. The Board President will call for public comment on each agenda item at the appropriate time and all votes will be taken by roll call.

For members of the public interested in viewing and having the ability to comment at the public meeting via Zoom, an internet enabled computer equipped with a microphone and speaker or a mobile device with a data plan is required. Use of a webcam is optional. You also may call in to the meeting using teleconference without video. Directors, staff, and members of the public who wish to participate in the meeting may do so by joining the following Zoom Videoconference Meeting: <u>https://zoom.us/i/7609342596 (</u>meeting ID: 760 934 2596) OR join via teleconference by dialing 1-669-900-9128, 760-934-2596#.

The agenda items are:

- 1. Review and Approval of Board of Director Payment Requests for September 2020
- 2. Review and Approval of Accounts Payable Payment Vouchers for September 2020
- 3. Discussion and Review of September 2020 Check Register (A-1)
- 4. Discussion of Finance Department Report (B-3)
- 5. Discussion Regarding the Fiscal Year 2021 Mid-Year Financial Forecast (C-2)
- Discussion Regarding the Request to Refinance a Primary Loan under the Employee Home Purchase Assistance Program (C-4)
- 7. Discussion / Questions Regarding Other Department Reports
 - B-1 Operations Department Report
 - B-2 Maintenance Department Report

- B-4 Engineering Department Report
- B-5 Information Services Report
- B-6 Personnel Services Report
- B-7 Regulatory Support Services Report
- B-8 General Manager's Report

The meeting will be held in the conference room at the District facility located one mile east of Old Mammoth Road on Meridian Boulevard, just off Highway 203, Mammoth Lakes, California.

MARK BUSBY General Manager

Date of Issuance: Friday, October 23, 2020

Posted: MCWD Office

- MCWD Website: www.mcwd.dst.ca.us
- cc: Members, Board of Directors Town of Mammoth Lakes KMMT, KIBS, KSRW Radio

If you are an individual with a disability and need assistance or accommodation to participate in this Board meeting at any time, please call Stephanie Hake at (760) 934-2596, ext. 321, or email Ms. Hake at: shake@mcwd.dst.ca.us.

Documents and material relating to an open session agenda item that are provided to the Mammoth Community Water District Board of Directors less than 72 hours prior to a regular meeting will be available for public inspection and copying at the District facility located at 1315 Meridian Boulevard, Mammoth Lakes, California.

Check Register for the Month of September 2020

Springbrook Software Report

(Check #58148 - #58313)

MCWD Accounts Payable

Check Register Notes

September 2020

Check #	<u>Amount</u>	<u>Vendor</u>	Notes
58188	\$13,000.00	US Geological Survey	Well Monitoring - 4/1/20 - 6/30/20
58192	\$25,162.36	Wildermuth Environmental	Well 32 (\$21,932.11)
			CD-VI Expansion (\$1,001.75)
			Laurel Pond Monitoring Well (\$1,104.00)
			WDR and MRP Documents (\$1,124.50)
58193	\$13,779.84	MCS Inspection	Tank 6 Coating Inspection
58195	\$44,745.46	Bishop Ford	2020 Ford Transit AWD Van
58236	\$153,913.30	Simpson Sandblasting & Special Coatings	Tank 6 Rehab
58237	\$20,878.00	Teaman, Ramirez & Smith, Inc.	2020 Fiscal Year Audit
58243	\$69,940.00	Ayala Engineering, Inc.	Manhole Rehab
58274	\$31,029.24	MCS Inspection	Tank 6 Coating Inspection
58282	\$10,291.00	Collier Geophysics, LLC	Geophysical Survey - Laurel Pond Monitoring Wells
58286	\$117,762.14	Great Western Leasing & Sales, LLC	Two 39' End Dump Trailers
58302	\$18,000.00	Tesco Controls, Inc.	PLC Programming - East Lake Mary and Tamarack
			Lift Stations
58312	\$11,039.81	Wildermuth Environmental	Well 32 (\$8,406.21)
			CD-VI Expansion (\$395.50)
			Laurel Pond Monitoring Well (\$966)
			WDR and MRP Documents (\$1,272.10)
58313	\$319,380.88	Yellow Jacket Drilling	Well 32

Rebates

17 customers purchased 33 high efficiency toilets and received rebates totaling \$6,030.47 1 customer purchased 1 high efficiency washing machine and received a rebate of \$400.00 2 customers purchased high efficiency dishwashers and received rebates totaling \$400.00

Payroll Expenses

Employee Gross Payroll:	\$473,307.25
Board Gross Payroll:	\$1,353.00
Net Payroll:	\$325,238.34
Employer Paid Payroll Taxes:	\$6,988.12
Employer Paid 401a:	\$94,661.45 (20% of Gross)
Employer Paid 457b Match:	\$9,216.12 (1.95 % of Gross)
Employee Paid 457b:	\$56,447.16 (11.9% of Gross)
Other Employer Paid Benefits:	\$83,240.56

Accounts Payable

Checks by Date - Detail by Check Number

User: mbretz Printed: 9/30/2020 11:03 AM



heck No	Vendor No	Vendor Name	Check Date	Check Amount
	Invoice No	Description	Reference	
ACH	PR*AFLAC	AFLAC	09/02/2020	
		PR Batch 00002.09.2020 Aflac After Tax	PR Batch 00002.09.2020 Afla	15.60
		PR Batch 00002.09.2020 Aflac After Tax	PR Batch 00002.09.2020 Afla	15.62
		PR Batch 00002.09.2020 Aflac Pre-Tax	PR Batch 00002.09.2020 Afla	33.59
		PR Batch 00002.09.2020 Aflac Pre-Tax	PR Batch 00002.09.2020 Afla	33.61
		Total for this ACH	Check for Vendor PR*AFLAC:	98.42
ACH	PR*CATAX	CA Tax Payment ACH	09/02/2020	
		PR Batch 00002.09.2020 Ca. State Disability	PR Batch 00002.09.2020 Ca.	420.33
		PR Batch 00002.09.2020 Ca. State Disability	PR Batch 00002.09.2020 Ca.	474.08
		PR Batch 00002.09.2020 Ca. State Disability	PR Batch 00002.09.2020 Ca.	21.66
		PR Batch 00002.09.2020 Ca. State Disability	PR Batch 00002.09.2020 Ca.	80.02
		PR Batch 00002.09.2020 Ca. State Disability	PR Batch 00002.09.2020 Ca.	398.38
		PR Batch 00002.09.2020 State Income Tax	PR Batch 00002.09.2020 State	2,109.15
		PR Batch 00002.09.2020 State Income Tax	PR Batch 00002.09.2020 State	1,823.36
		PR Batch 00002.09.2020 State Income Tax	PR Batch 00002.09.2020 State	115.31
		PR Batch 00002.09.2020 State Income Tax	PR Batch 00002.09.2020 State	311.23
		PR Batch 00002.09.2020 State Income Tax	PR Batch 00002.09.2020 State	1,631.69
		Total for this ACH	Check for Vendor PR*CATAX:	7,385.21
ACH	PR*FEDTX	Federal Tax Payment ACH	09/02/2020	
		PR Batch 00002.09.2020 Federal Income Tax	PR Batch 00002.09.2020 Fede	5,602.54
		PR Batch 00002.09.2020 Federal Income Tax	PR Batch 00002.09.2020 Fede	5,197.08
		PR Batch 00002.09.2020 Federal Income Tax	PR Batch 00002.09.2020 Fede	306.42
		PR Batch 00002.09.2020 Federal Income Tax	PR Batch 00002.09.2020 Fede	1,143.68
		PR Batch 00002.09.2020 Federal Income Tax	PR Batch 00002.09.2020 Fede	4,152.15
		PR Batch 00002.09.2020 Medicare Employee Pc		654.79
		PR Batch 00002.09.2020 Medicare Employee Pc		690.84
		PR Batch 00002.09.2020 Medicare Employee Pc		31.47
		PR Batch 00002.09.2020 Medicare Employee Pc		117.68
		PR Batch 00002.09.2020 Medicare Employee Pc		580.63
		PR Batch 00002.09.2020 Medicare Employee re		654.79
		PR Batch 00002.09.2020 Medicare Employer Po		690.84
		PR Batch 00002.09.2020 Medicare Employer Po		31.47
		PR Batch 00002.09.2020 Medicare Employer Po		117.68
		PR Batch 00002.09.2020 Medicare Employer Po PR Batch 00002.09.2020 Medicare Employer Po		580.63
		Total for this ACH	Check for Vendor PR*FEDTX:	20,552.69
ACH	PR*FTJ	FTJ Fund Choice	09/02/2020	
		PR Batch 00002.09.2020 Deferred Comp. Match	PR Batch 00002.09.2020 Defe	865.39
		PR Batch 00002.09.2020 Deferred Comp. Match		932.89
		PR Batch 00002.09.2020 Deferred Comp. Match		43.33
		PR Batch 00002.09.2020 Deferred Comp. Match		149.64
		PR Batch 00002.09.2020 Deferred Comp. Match		782.24
		PR Batch 00002.09.2020 Orion Deferred Comp	PR Batch 00002.09.2020 Deta	4,453.11
		PR Batch 00002.09.2020 Orion Deferred Comp	PR Batch 00002.09.2020 Oric	5,355.89
		PR Batch 00002.09.2020 Orion Deferred Comp	PR Batch 00002.09.2020 Oric	143.01

heck No	Vendor No	Vendor Name	Check Date	Check Amour
	Invoice No	Description	Reference	
		PR Batch 00002.09.2020 Orion Deferred Comp	PR Batch 00002.09.2020 Oric	692.9
		PR Batch 00002.09.2020 Orion Deferred Comp	PR Batch 00002.09.2020 Oric	4,638.
		PR Batch 00002.09.2020 Orion Pension	PR Batch 00002.09.2020 Oric	8,993.4
		PR Batch 00002.09.2020 Orion Pension	PR Batch 00002.09.2020 Oric	9,478.2
		PR Batch 00002.09.2020 Orion Pension	PR Batch 00002.09.2020 Oric	433.4
		PR Batch 00002.09.2020 Orion Pension	PR Batch 00002.09.2020 Oric	1,600.
		PR Batch 00002.09.2020 Orion Pension	PR Batch 00002.09.2020 Oric	7,971.0
		Total for this a	ACH Check for Vendor PR*FTJ:	46,533.5
ACH	PR*STERL	Sterling Health Service Administration	09/02/2020	
		PR Batch 00002.09.2020 Health Savings Acct. I		260.0
		PR Batch 00002.09.2020 Health Savings Acct. I		152.2
		PR Batch 00002.09.2020 Health Savings Acct. I		152.1
		PR Batch 00002.09.2020 Health Savings Acct. I		33.
		PR Batch 00002.09.2020 Health Savings Acct. I		16.
		PR Batch 00002.09.2020 Health Savings Acct. I	E PR Batch 00002.09.2020 Heal	16.:
		Total for this ACI	H Check for Vendor PR*STERL:	630.5
ACH	121	Rob Motley	09/02/2020	
	RMotley	Fuel, DEF, Lunch	Expenses Related to Crane Pic	143.0
	RMotley	Fuel, DEF, Lunch	Expenses Related to Crane Pic	143.0
		Total for	this ACH Check for Vendor 121:	287.2
ACH	275	Brianne Lopez	09/11/2020	
	BLopez	B. Lopez	Work Shirts	54.2
		Total for	this ACH Check for Vendor 275:	54.2
ACH	RA2000	Raftelis Financial Consultants, Inc.	09/16/2020	
	16609	August	Wastewater Cost of Service St	8,255.0
		Total for this A	ACH Check for Vendor RA2000:	8,255.0
ACH	PR*AFLAC	AFLAC	09/16/2020	
		PR Batch 00016.09.2020 Aflac After Tax	PR Batch 00016.09.2020 Afla	15.:
		PR Batch 00016.09.2020 Aflac After Tax	PR Batch 00016.09.2020 Afla	15.
		PR Batch 00016.09.2020 Aflac Pre-Tax	PR Batch 00016.09.2020 Afla	33.
		PR Batch 00016.09.2020 Aflac Pre-Tax	PR Batch 00016.09.2020 Afla	33.
		Total for this ACH	I Check for Vendor PR*AFLAC:	98.
ACH	PR*CATAX	CA Tax Payment ACH	09/16/2020	
		PR Batch 00016.09.2020 Ca. State Disability	PR Batch 00016.09.2020 Ca.	390.
		PR Batch 00016.09.2020 Ca. State Disability	PR Batch 00016.09.2020 Ca.	429.
		PR Batch 00016.09.2020 Ca. State Disability	PR Batch 00016.09.2020 Ca.	50.
		PR Batch 00016.09.2020 Ca. State Disability	PR Batch 00016.09.2020 Ca.	62.
		PR Batch 00016.09.2020 Ca. State Disability	PR Batch 00016.09.2020 Ca.	371.
		PR Batch 00016.09.2020 State Income Tax	PR Batch 00016.09.2020 State	2,255.
		PR Batch 00016.09.2020 State Income Tax	PR Batch 00016.09.2020 State	1,604.
		PR Batch 00016.09.2020 State Income Tax	PR Batch 00016.09.2020 State	222.4
		PR Batch 00016.09.2020 State Income Tax	PR Batch 00016.09.2020 State	223.
		PR Batch 00016.09.2020 State Income Tax	PR Batch 00016.09.2020 State	1,549.
		Total for this ACF	I Check for Vendor PR*CATAX:	7,162.
ACH	PR*FEDTX	Federal Tax Payment ACH	09/16/2020	
		PR Batch 00016.09.2020 Federal Income Tax	PR Batch 00016.09.2020 Fede	6,019.
		PR Batch 00016.09.2020 Federal Income Tax	PR Batch 00016.09.2020 Fed6	4,804.2
		PR Batch 00016.09.2020 Federal Income Tax	PR Batch 00016.09.2020 Fede	608.5

PR Bach 00016 09 2020 Federal Income Tax PR Bach 00016 09 2020 Federal Income Tax PR Bach 00016 09 2020 Medicare Employee Pr	heck No	Vendor No	Vendor Name	Check Date	Check Amoun
PR Rach 00016 09 2020 Medicar Employse Pr PR Rach 000016 09 2020 Medicar Employse Pr PR Rach 00016 09 20		Invoice No	Description	Reference	
PR Banch 0016 09 2020 Medicare Employee Pr PR Banch 0016 09 2020 Mede PR Banch 0016 09 2020 Medicare Employee Pr PR Banch 0016 09 2020 Med PR Banch 0016 09 2020 Medicare Employee Pr PR Banch 0016 09 2020 Med PR Banch 0016 09 2020 Medicare Employee Pr PR Banch 0016 09 2020 Med PR Banch 0016 09 2020 Medicare Employee Pr PR Banch 0016 09 2020 Med PR Banch 0016 09 2020 Medicare Employee Pr PR Banch 0016 09 2020 Med PR Banch 0016 09 2020 Medicare Employee Pr PR Banch 0016 09 2020 Med PR Banch 0016 09 2020 Medicare Employee Pr PR Banch 0016 09 2020 Med PR Banch 0016 09 2020 Medicare Employee Pr PR Banch 0016 09 2020 Med PR Banch 0016 09 2020 Medicare Employee Pr PR Banch 0016 09 2020 Med PR Banch 0016 09 2020 Medicare Employee Pr PR Banch 0016 09 2020 Med PR Banch 0016 09 2020 Deferred Comp Match PR Banch 0016 09 2020 Defe PR Banch 0016 09 2020 Deferred Comp Match PR Banch 0016 09 2020 Defe PR Banch 0016 09 2020 Deferred Comp Match PR Banch 0016 09 2020 Defe PR Banch 0016 09 2020 Deferred Comp Match PR Banch 0016 09 2020 Defe PR Banch 0016 09 2020 Deferred Comp Match PR Banch 0016 09 2020 Defe PR Banch 0016 09 2020 Deferred Comp Match PR Banch 0016 09 2020 Defe PR Banch 0016 09 2020 Deferred Comp Match PR Banch 0016 09 2020 Defe PR Banch 0016 09 2020 Deferred Comp Match PR Banch 0016 09 2020 Defe PR Banch 0016 09 2020 Orion Deferred Comp PR Banch 0016 09 2020 Oric 4, PR Banch 0016 09 2020 Orion Deferred Comp PR Banch 0016 09 2020 Oric PR Banch 0016 09 2020 Orion Deferred Comp PR Banch 0016 09 2020 Oric PR Banch 0016 09 2020 Orion Deferred Comp PR Banch 0016 09 2020 Oric PR Banch 0016 09 2020 Orion Deferred Comp PR Banch 0016 09 2020 Oric PR Banch 0016 09 2020 Orion Pension PR Banch 0016 09 2020 Oric PR Banch 00016 09 2020 Orion Pension PR Banch 00016 09 2020 Oric PR Banch 00016 09 2020 Orion Pension PR Banch 00016 09 2020 Oric PR Banch 00016 09 2020 Orion Pension PR Banch 00016 09 2020 Oric PR Banch 00016 09 2020 Orion Pension PR Banch 00016 09 2020 Oric PR Banch 00016 09 2020 Orion Pens			PR Batch 00016.09.2020 Federal Income Tax	PR Batch 00016.09.2020 Fede	821.9
PR Bach 00016 09 2020 Medicare Employee Pr PR Bach 00016 09 2020 Defer PR Bach 00016 09 2020 Origin PR Bach 00016 09 2020 Defer PR Bach 00016 09 2020 Defer PR Bach 00016 09 2020 Origin PR Bach 0001			PR Batch 00016.09.2020 Federal Income Tax	PR Batch 00016.09.2020 Fede	4,127.2
PR Banch 00016 09 2020 Medicare Employee Pr PR Banch 00016 09 2020 Med PR Banch 00016 09 2020 Medicare Employee Pr PR Banch 00016 09 2020 Med PR Banch 00016 09 2020 Medicare Employee Pr PR Banch 00016 09 2020 Med PR Banch 00016 09 2020 Medicare Employee Pr PR Banch 00016 09 2020 Med PR Banch 00016 09 2020 Medicare Employee Pr PR Banch 00016 09 2020 Med PR Banch 00016 09 2020 Medicare Employee Pr PR Banch 00016 09 2020 Med PR Banch 00016 09 2020 Medicare Employee Pr PR Banch 00016 09 2020 Med PR Banch 00016 09 2020 Medicare Employee Pr PR Banch 00016 09 2020 Med PR Banch 00016 09 2020 Deferred Comp. Match PR Banch 00016 09 2020 Defi PR Banch 00016 09 2020 Deferred Comp. Match PR Banch 00016 09 2020 Defi PR Banch 00016 09 2020 Deferred Comp. Match PR Banch 00016 09 2020 Defi PR Banch 00016 09 2020 Deferred Comp. Match PR Banch 00016 09 2020 Defi PR Banch 00016 09 2020 Deferred Comp. Match PR Banch 00016 09 2020 Defi PR Banch 00016 09 2020 Deferred Comp. Match PR Banch 00016 09 2020 Defi PR Banch 00016 09 2020 Orion Deferred Comp. PR Banch 00016 09 2020 Defi PR Banch 00016 09 2020 Orion Deferred Comp. PR Banch 00016 09 2020 Defi PR Banch 00016 09 2020 Orion Deferred Comp. PR Banch 00016 09 2020 Oric PR Banch 00016 09 2020 Orion Deferred Comp. PR Banch 00016 09 2020 Oric PR Banch 00016 09 2020 Orion Deferred Comp. PR Banch 00016 09 2020 Oric PR Banch 00016 09 2020 Orion Deferred Comp. PR Banch 00016 09 2020 Oric PR Banch 00016 09 2020 Orion Pension PR Banch 00016 09 2020 Orien Pension PR Banch 00016 09 2020 Find Hist Swings Acct. F PR Banch 00016 09 2020 Find PR Banch 00016 09 2020 Find Hist Swings Acct. F PR Banch 00016 09 2020 Find PR Banch 00016 09 2020 Find Hist Swings Acct. F PR Banch 00016 09 2020 Find PR Banch 00016 09 2020 Find Hist Swings Acct. F PR Banch 00			PR Batch 00016.09.2020 Medicare Employee Pc	PR Batch 00016.09.2020 Med	670.6
PR Batch 00016 09 2020 Medicare Employee Pr B Batch 00016 09 2020 Med PR Batch 00016 09 2020 Medicare Employee Pr P R Batch 00016 09 2020 Med PR Batch 00016 09 2020 Medicare Employee Pr P R Batch 00016 09 2020 Med PR Batch 00016 09 2020 Medicare Employee Pr P R Batch 00016 09 2020 Med PR Batch 00016 09 2020 Medicare Employee P P P R Batch 00016 09 2020 Med PR Batch 00016 09 2020 Medicare Employee P P P R Batch 00016 09 2020 Med PR Batch 00016 09 2020 Medicare Employee P P P R Batch 00016 09 2020 Med PR Batch 00016 09 2020 Medicare Employee P P P R Batch 00016 09 2020 Med PR Batch 00016 09 2020 Medicare Employee P P P R Batch 00016 09 2020 Med PR Batch 00016 09 2020 Defered Comp Match P R Batch 00016 09 2020 Defe PR Batch 00016 09 2020 Defered Comp Match P R Batch 00016 09 2020 Defe PR Batch 00016 09 2020 Defered Comp Match P R Batch 00016 09 2020 Defe PR Batch 00016 09 2020 Defered Comp Match P R Batch 00016 09 2020 Defe PR Batch 00016 09 2020 Defered Comp Match P R Batch 00016 09 2020 Defe PR Batch 00016 09 2020 Orien Defered Comp P R Batch 00016 09 2020 Defe PR Batch 00016 09 2020 Orien Defered Comp P R Batch 00016 09 2020			PR Batch 00016.09.2020 Medicare Employee Pc	PR Batch 00016.09.2020 Med	663.0
PR Batch 00016 09 2020 Medicare Employer Pr PR Batch 00016 09 2020 Med PR Batch 00016 09 2020 Medicare Employer Pr PR Batch 00016 09 2020 Med PR Batch 00016 09 2020 Medicare Employer Pr PR Batch 00016 09 2020 Med PR Batch 00016 09 2020 Medicare Employer Pr PR Batch 00016 09 2020 Med PR Batch 00016 09 2020 Medicare Employer Pr PR Batch 00016 09 2020 Med PR Batch 00016 09 2020 Medicare Employer Pr PR Batch 00016 09 2020 Med PR Batch 00016 09 2020 Deferred Comp. Match PR Batch 00016 09 2020 Defi PR Batch 00016 09 2020 Deferred Comp. Match PR Batch 00016 09 2020 Defi PR Batch 00016 09 2020 Deferred Comp. Match PR Batch 00016 09 2020 Defi PR Batch 00016 09 2020 Deferred Comp. Match PR Batch 00016 09 2020 Defi PR Batch 00016 09 2020 Deferred Comp. Match PR Batch 00016 09 2020 Defi PR Batch 00016 09 2020 Deferred Comp. Match PR Batch 00016 09 2020 Defi PR Batch 00016 09 2020 Orion Deferred Comp. PR Batch 00016 09 2020 Defi PR Batch 00016 09 2020 Orion Deferred Comp. PR Batch 00016 09 2020 Orio PR Batch 00016 09 2020 Orion Deferred Comp. PR Batch 00016 09 2020 Orio PR Batch 00016 09 2020 Orion Deferred Comp. PR Batch 00016 09 2020 Orio PR Batch 00016 09 2020 Orion Deferred Comp. PR Batch 00016 09 2020 Orio PR Batch 00016 09 2020 Orion Deferred Comp. PR Batch 00016 09 2020 Orio PR Batch 00016 09 2020 Orion Deferred Comp. PR Batch 00016 09 2020 Orio PR Batch 00016 09 2020 Orion Deferred Comp. PR Batch 00016 09 2020 Orio PR Batch 00016 09 2020 Orion Deferred Comp. PR Batch 00016 09 2020 Orio PR Batch 00016 09 2020 Orion Deferred Comp. PR Batch 00016 09 2020 Orio PR Batch 00016 09 2020 Orion Deferred Comp. PR Batch 00016 09 2020 Orio PR Batch 00016 09 2020 Orion Pension PR Batch 00016 09 2020 Iteldift			PR Batch 00016.09.2020 Medicare Employee Pc	PR Batch 00016.09.2020 Med	73.3
PF Batch 00016 09 2020 Medicare Employer Po PR Batch 00016 09 2020 Deferred Comp, Match PR Batch 00016 09 2020 Deferred Comp, PR Batch 00016 09 2020 Defer PR Batch 00016 09 2020 Orion Deferred Comp, PR Batch 00016 09 2020 Defer PR Batch 00016 09 2020 Orion Deferred Comp, PR Batch 00016 09 2020 Orio PR Batch 00016 09 2020 Orion Deferred Comp, PR Batch 00016 09 2020 Orio PR Batch 00016 09 2020 Orion Deferred Comp, PR Batch 00016 09 2020 Orio PR Batch 00016 09 2020 Orion Deferred Comp, PR Batch 00016 09 2020 Orio PR Batch 00016 09 2020 Orion Persion PR Batch 00016 09 2020 Itelath Savings Acct. F PR Batch 00016 09 2020 Itela PR Batch 00016 09 2020 Itelath Savings Acct. F PR Batch 00016 09 2020 Itela PR Batch 00016 09 2020 Itelath Savings Acct. F PR Batch 00016 09 2020 Itela PR Batch 00016 09 2020 Itelath Savings Acct. F PR Batch 00016 09 2020 Itela PR Batch 00016 09 2020 Itelath Savings Acct. F PR Batch 00016 09 2020 I			PR Batch 00016.09.2020 Medicare Employee Pc	PR Batch 00016.09.2020 Med	93.1
PF Batch 00016.09 2020 Medicare Employer Po PR Batch 00016.09 2020 Deferred Comp. Match PR Batch 00016.09 2020 Deferred Comp. PR Batch 00016.09 2020 Defe PR Batch 00016.09 2020 Orion Deferred Comp. PR Batch 00016.09 2020 Orio PR Batch 00016.09 2020 Orion Deferred Comp. PR Batch 00016.09 2020 Orion Persion PR Batch 00016.09 2020 Field PR Batch 00017.0			PR Batch 00016.09.2020 Medicare Employee Pc	PR Batch 00016.09.2020 Med	576.8
PR Batch 00016.09 2020 Medicare Employer Po PR Batch 00016.09 2020 Deferred Comp Match PR Batch 00016.09 2020 Orion Deferred Comp PR Batch 00016.09 2020 Orion Pension PR Batch 00016.09 2020 Health Savings Acct. E PR Batch 00016.09 2020 Health Savings Acct. E			PR Batch 00016.09.2020 Medicare Employer Po	PR Batch 00016.09.2020 Med	670.6
PR Batch 00016.09 2020 Medicare Employer Po PR Batch 00016.09 2020 Deferred Comp Match PR Batch 00016.09 2020 Orion Deferred Comp PR Batch 00016.09 2020 Orion Pension PR Batch 00016.09 2020 Health Savings Acet. E PR Batch 00016.09 2020 Health Savings Acet. E			PR Batch 00016.09.2020 Medicare Employer Po	PR Batch 00016.09.2020 Med	663.0
PR Batch 00016.09.2020 Medicare Employer Po PR Batch 00016.09.2020 Medi					73.3
PR Batch 00016.09.2020 Medicare Employer Po PR Batch 00016.09.2020 Defered 20. ACH PR*FTJ FTJ Fund Choice 09/16/2020 PR Batch 00016.09.2020 Deferred Comp. Match PR Batch 00016.09.2020 Oricn 4, PR Batch 00016.09.2020 Orion Deferred Comp. Match PR Batch 00016.09.2020 Oricn 6, 4, PR Batch 00016.09.2020 Orion Deferred Comp. PR Batch 00016.09.2020 Oricn 6, PR Batch 00016.09.2020 Orion Deferred Comp. PR Batch 00016.09.2020 Oricn 9, PR Batch 00016.09.2020 Oricn 6, PR Batch 00016.09.2020 Orion Deferred Comp. PR Batch 00016.09.2020 Oricn 9, PR Batch 00016.09.2020 Oricn 9, PR Batch 00016.09.2020 Orion Deferred Comp. PR Batch 00016.09.2020 Oricn 9, 9, PR Batch 00016.09.2020 Oricn 9, PR Batch 00016.09.2020 Orion Deferred Comp. PR Batch 00016.09.2020 Oricn 9, 1, PR Batch 00016.09.2020 Oricn 9, PR Batch 00016.09.2020 Orion Deferred Comp. PR Batch 00016					93.1
ACH PR*FTJ FTJ Fund Choice 09/16/2020 PR Batch 00016.09.2020 Deferred Comp. Match PR Batch 00016.09.2020 Defi 1 PR Batch 00016.09.2020 Deferred Comp. Match PR Batch 00016.09.2020 Defi 1 PR Batch 00016.09.2020 Deferred Comp. Match PR Batch 00016.09.2020 Defi 1 PR Batch 00016.09.2020 Deferred Comp. Match PR Batch 00016.09.2020 Orio 4 PR Batch 00016.09.2020 Orion Deferred Comp. PR Batch 00016.09.2020 Orio 4 PR Batch 00016.09.2020 Orion Deferred Comp. PR Batch 00016.09.2020 Orio 6 PR Batch 00016.09.2020 Orion Deferred Comp. PR Batch 00016.09.2020 Orio 5 PR Batch 00016.09.2020 Orion Deferred Comp. PR Batch 00016.09.2020 Orio 5 PR Batch 00016.09.2020 Orion Deferred Comp. PR Batch 00016.09.2020 Orio 5 PR Batch 00016.09.2020 Orion Deferred Comp. PR Batch 00016.09.2020 Orio 5 PR Batch 00016.09.2020 Orion Pension PR Batch 00016.09.2020 Orio 5 PR Batch 00016.09.2020 Orion Pension PR Batch 00016.09.2020 Orio 1 PR Batch 00016.09.2020 Orion Pension PR Batch 00016.09.2020 Orio 1 PR Batch 00016.09.2020 Heath Savings Acct. E PR Batch 00016.09.2020 Orio 1 <					576.8
PR Batch 00016.09.2020 Deferred Comp. Match PR Batch 00016.09.2020 Def PR Batch 00016.09.2020 Deferred Comp. Match PR Batch 00016.09.2020 Def PR Batch 00016.09.2020 Deferred Comp. Match PR Batch 00016.09.2020 Def PR Batch 00016.09.2020 Deferred Comp. Match PR Batch 00016.09.2020 Def PR Batch 00016.09.2020 Orion Deferred Comp. PR Batch 00016.09.2020 Oric 4, PR Batch 00016.09.2020 Orion Deferred Comp. PR Batch 00016.09.2020 Oric 6, PR Batch 00016.09.2020 Orion Deferred Comp. PR Batch 00016.09.2020 Oric 6, PR Batch 00016.09.2020 Orion Deferred Comp. PR Batch 00016.09.2020 Oric 6, PR Batch 00016.09.2020 Orion Deferred Comp. PR Batch 00016.09.2020 Oric 9, PR Batch 00016.09.2020 Orion Deferred Comp. PR Batch 00016.09.2020 Oric 9, PR Batch 00016.09.2020 Orion Pension PR Batch 00016.09.2020 Oric 9, PR Batch 00016.09.2020 Orion Pension PR Batch 00016.09.2020 Oric 1, PR Batch 00016.09.2020 Orion Pension PR Batch 00016.09.2020 Oric 1, PR Batch 00016.09.2020 Orion Pension PR Batch 00016.09.2020 Oric 1, PR Batch 00016.09.2020 Orion Pension PR Batch 00016.09.2020 Oric 1, PR Batch 00016.09.2020 Orion Pension			Total for this ACH	Check for Vendor PR*FEDTX:	20,535.5
PR Batch 00016.09.2020 Deferred Comp. Match PR Batch 00016.09.2020 Defi PR Batch 00016.09.2020 Deferred Comp. Match PR Batch 00016.09.2020 Defi PR Batch 00016.09.2020 Deferred Comp. Match PR Batch 00016.09.2020 Defi PR Batch 00016.09.2020 Deferred Comp. Match PR Batch 00016.09.2020 Oric PR Batch 00016.09.2020 Orion Deferred Comp PR Batch 00016.09.2020 Oric PR Batch 00016.09.2020 Orion Deferred Comp PR Batch 00016.09.2020 Oric PR Batch 00016.09.2020 Orion Deferred Comp PR Batch 00016.09.2020 Oric PR Batch 00016.09.2020 Orion Deferred Comp PR Batch 00016.09.2020 Oric PR Batch 00016.09.2020 Orion Deferred Comp PR Batch 00016.09.2020 Oric PR Batch 00016.09.2020 Orion Deferred Comp PR Batch 00016.09.2020 Oric PR Batch 00016.09.2020 Orion Pension PR Batch 00016.09.2020 Oric PR Batch 00016.09.2020 Orion Pension PR Batch 00016.09.2020 Oric PR Batch 00016.09.2020 Orion Pension PR Batch 00016.09.2020 Oric PR Batch 00016.09.2020 Orion Pension PR Batch 00016.09.2020 Oric PR Batch 00016.09.2020 Orion Pension PR Batch 00016.09.2020 Oric PR Batch 00016.09.2020 Orion Pension PR Batch 00016.09.2020 Oric PR Batch 00016.09.2020 Orion Pension PR Batch 00016.09.2020 Oric PR Batch 0001	ACH	PR*FTJ	FTJ Fund Choice	09/16/2020	
PR Batch 00016.09.2020 Deferred Comp. Match PR Batch 00016.09.2020 Defi PR Batch 00016.09.2020 Deferred Comp. Match PR Batch 00016.09.2020 Defi PR Batch 00016.09.2020 Deferred Comp. Match PR Batch 00016.09.2020 Defi PR Batch 00016.09.2020 Deferred Comp. Match PR Batch 00016.09.2020 Oric PR Batch 00016.09.2020 Orion Deferred Comp PR Batch 00016.09.2020 Oric PR Batch 00016.09.2020 Orion Deferred Comp PR Batch 00016.09.2020 Oric PR Batch 00016.09.2020 Orion Deferred Comp PR Batch 00016.09.2020 Oric PR Batch 00016.09.2020 Orion Deferred Comp PR Batch 00016.09.2020 Oric PR Batch 00016.09.2020 Orion Deferred Comp PR Batch 00016.09.2020 Oric PR Batch 00016.09.2020 Orion Deferred Comp PR Batch 00016.09.2020 Oric PR Batch 00016.09.2020 Orion Pension PR Batch 00016.09.2020 Oric PR Batch 00016.09.2020 Orion Pension PR Batch 00016.09.2020 Oric PR Batch 00016.09.2020 Orion Pension PR Batch 00016.09.2020 Oric PR Batch 00016.09.2020 Orion Pension PR Batch 00016.09.2020 Oric PR Batch 00016.09.2020 Orion Pension PR Batch 00016.09.2020 Oric PR Batch 00016.09.2020 Orion Pension PR Batch 00016.09.2020 Oric PR Batch 00016.09.2020 Orion Pension PR Batch 00016.09.2020 Oric PR Batch 0001				PR Batch 00016.09.2020 Defe	867.5
PR Batch 00016.09 2020 Deferred Comp. Match PR Batch 00016.09 2020 Deferred Comp. PR Batch 00016.09 2020 Orion Deferred Comp. PR Batch 00016.09 2020 Orion Deferred Comp. PR Batch 00016.09 2020 Orion Deferred Comp. PR Batch 00016.09 2020 Orion Deferred Comp. PR Batch 00016.09 2020 Orion Deferred Comp. PR Batch 00016.09 2020 Orion Deferred Comp. PR Batch 00016.09 2020 Orion Deferred Comp. PR Batch 00016.09 2020 Orion Deferred Comp. PR Batch 00016.09 2020 Orion Deferred Comp. PR Batch 00016.09 2020 Orion Deferred Comp. PR Batch 00016.09 2020 Orion Deferred Comp. PR Batch 00016.09 2020 Orion Deferred Comp. PR Batch 00016.09 2020 Orion Deferred Comp. PR Batch 00016.09 2020 Orion PR Batch 00016.09 2020 Oric 5 PR Batch 00016.09 2020 Orion Pension PR Batch 00016.09 2020 Oric 9 9 PB Batch 00016.09 2020 Oric 9 PR Batch 00016.09 2020 Orion Pension PR Batch 00016.09 2020 Oric 1 1 9 PR Batch 00016.09 2020 Orion Pension PR Batch 00016.09 2020 Oric 1 1 1 PR Batch 00016.09 2020 Orion Pension PR Batch 00016.09 2020 Oric 1<			*		890.7
PR Batch 00016.09 2020 Deferred Comp. Match PR Batch 00016.09 2020 Oric PR Batch 00016.09 2020 Orion Deferred Comp. PR Batch 00016.09 2020 Oric PR Batch 00016.09 2020 Orion Deferred Comp. PR Batch 00016.09 2020 Oric PR Batch 00016.09 2020 Orion Deferred Comp. PR Batch 00016.09 2020 Oric PR Batch 00016.09 2020 Orion Deferred Comp. PR Batch 00016.09 2020 Oric PR Batch 00016.09 2020 Orion Deferred Comp. PR Batch 00016.09 2020 Oric PR Batch 00016.09 2020 Orion Deferred Comp. PR Batch 00016.09 2020 Oric PR Batch 00016.09 2020 Orion Deferred Comp. PR Batch 00016.09 2020 Oric PR Batch 00016.09 2020 Orion Pension PR Batch 00016.09 2020 Oric PR Batch 00016.09 2020 Orion Pension PR Batch 00016.09 2020 Oric PR Batch 00016.09 2020 Orion Pension PR Batch 00016.09 2020 Oric PR Batch 00016.09 2020 Orion Pension PR Batch 00016.09 2020 Oric PR Batch 00016.09 2020 Orion Pension PR Batch 00016.09 2020 Oric PR Batch 00016.09 2020 Health Savings Acet. E PR Batch 00016.09 2020 Health Savings Acet. E PR Batch 00016.09 2020 Health Savings Acet. E PR Batch 00016.09 2020 Health Savings Acet. E PR Batch 00016.09 2020 Health Savings Acet. E PR Batch 00016.09 2020 Health Savings Acet. E PR Batch 00016.09 2020 Health Savings Acet. E			*		101.0
PR Batch 00016.09.2020 Orion Deferred Comp PR Batch 00016.09.2020 Orio 4, PR Batch 00016.09.2020 Orion Deferred Comp PR Batch 00016.09.2020 Oric 4, PR Batch 00016.09.2020 Orion Deferred Comp PR Batch 00016.09.2020 Oric 5, PR Batch 00016.09.2020 Orion Deferred Comp PR Batch 00016.09.2020 Oric 5, PR Batch 00016.09.2020 Orion Deferred Comp PR Batch 00016.09.2020 Oric 5, PR Batch 00016.09.2020 Orion Deferred Comp PR Batch 00016.09.2020 Oric 5, PR Batch 00016.09.2020 Orion Pension PR Batch 00016.09.2020 Oric 9, PR Batch 00016.09.2020 Orion Pension PR Batch 00016.09.2020 Oric 1, PR Batch 00016.09.2020 Orion Pension PR Batch 00016.09.2020 Oric 1, PR Batch 00016.09.2020 Orion Pension PR Batch 00016.09.2020 Oric 1, PR Batch 00016.09.2020 Orion Pension PR Batch 00016.09.2020 Oric 1, PR Batch 00016.09.2020 Orion Pension PR Batch 00016.09.2020 Oric 1, PR Batch 00016.09.2020 Orion Pension PR Batch 00016.09.2020 Oric 1, PR Batch 00016.09.2020 Orion Pension PR Batch 00016.09.2020 Oric 1, PR Batch 00016.09.2020 Orion Pension PR Batch 00016.09.2020 Oric 1, <td< td=""><td></td><td></td><td>*</td><td></td><td>114.9</td></td<>			*		114.9
PR Batch 00016 09.2020 Orion Deferred Comp PR Batch 00016 09.2020 Oric44, PR Batch 00016 09.2020 Orion Deferred Comp PR Batch 00016 09.2020 Oric66, PR Batch 00016 09.2020 Orion Deferred Comp PR Batch 00016 09.2020 Oric76, PR Batch 00016 09.2020 Orion Deferred Comp PR Batch 00016 09.2020 Oric78, PR Batch 00016 09.2020 Orion Deferred Comp PR Batch 00016 09.2020 Oric79, PR Batch 00016 09.2020 OrionPR Batch 00016 09.2020 Orion Dension PR Batch 00016 09.2020 Oric79, PR Batch 00016 09.2020 Orion Pension PR Batch 00016 09.2020 Oric79, PR Batch 00016 09.2020 Orion PR Batch 00016 09.2020 Oric71, PR Batch 00016 09.2020 OricPR Batch 00016 09.2020 Orion Pension PR Batch 00016 09.2020 Oric77, Total for this ACH Check for Vendor PR*FTJ:48,ACHPR*STERLSterling Health Service Administration PR Batch 00016 09.2020 Health Savings Acet. E PR Batch 00016 09.2020 Health Savings Acet. E PR Batch 00016 09.2020 Heal PR Batch 00016 09.2020 Health Savings Acet. E PR Batch 00016 09.2020 Heal PR Batch 00016 09.2020 Health Savings Acet. E PR Batch 00016 09.2020 Heal PR Batch 00016 09.2020 Health Savings Acet. E PR Batch 00016 09.2020 Heal PR Batch 00016 09.2020 Health Savings Acet. E PR Batch 00016 09.2020 Heal PR Batch 00016 09.2020 Health Savings Acet. E PR Batch 00016 09.2020 Health Savings Acet. E PR Batch 00016 09.2020 Heal PR Batch 00016 09.2020 Heal PR Batch 00016 09.2020 Health Savings Acet. E PR Batch 00016 09.2020 Heal PR Batch 00016 09.2020 Health Savings Acet. E PR Batch 00016 09.2020 Heal PR Batch 00017 09.2020 Fed<			*		773.0
PR Batch 00016.09.2020 Orion Deferred Comp PR Batch 00016.09.2020 Oric 6 PR Batch 00016.09.2020 Orion Deferred Comp PR Batch 00016.09.2020 Oric 7 PR Batch 00016.09.2020 Orion Deferred Comp PR Batch 00016.09.2020 Oric 9 PR Batch 00016.09.2020 Orion Deferred Comp PR Batch 00016.09.2020 Oric 9 PR Batch 00016.09.2020 Orion Pension PR Batch 00016.09.2020 Oric 9 PR Batch 00016.09.2020 Orion Pension PR Batch 00016.09.2020 Oric 1 PR Batch 00016.09.2020 Orion Pension PR Batch 00016.09.2020 Oric 1 PR Batch 00016.09.2020 Orion Pension PR Batch 00016.09.2020 Oric 1 PR Batch 00016.09.2020 Orion Pension PR Batch 00016.09.2020 Oric 1 PR Batch 00016.09.2020 Orion Pension PR Batch 00016.09.2020 Oric 1 PR Batch 00016.09.2020 Orion Pension PR Batch 00016.09.2020 Oric 1 PR Batch 00016.09.2020 Orion Pension PR Batch 00016.09.2020 Oric 7 Total for this ACH Check for Vendor PR*FTJ: 48; ACH PR*STERL Sterling Health Service Administration 09/16/2020 PR Batch 00016.09.2020 Health Savings Acet. E PR Batch 00016.09.2020 Heal PR PR Batch 00016.09.2020 Health Savings A			*		4,446.5
PR Batch 00016.09.2020 Orion Deferred Comp PR Batch 00016.09.2020 Orio - PR Batch 00016.09.2020 Orion Deferred Comp PR Batch 00016.09.2020 Oric 5, PR Batch 00016.09.2020 Orion Deferred Comp PR Batch 00016.09.2020 Oric 9, PR Batch 00016.09.2020 Orion Pension PR Batch 00016.09.2020 Oric 9, PR Batch 00016.09.2020 Orion Pension PR Batch 00016.09.2020 Oric 1, PR Batch 00016.09.2020 Orion Pension PR Batch 00016.09.2020 Oric 1, PR Batch 00016.09.2020 Orion Pension PR Batch 00016.09.2020 Oric 1, PR Batch 00016.09.2020 Orion Pension PR Batch 00016.09.2020 Oric 1, PR Batch 00016.09.2020 Orion Pension PR Batch 00016.09.2020 Oric 1, PR Batch 00016.09.2020 Orion Pension PR Batch 00016.09.2020 Oric 7, Total for this ACH Check for Vendor PR*FTJ: 48, ACH PR*STERL Sterling Health Service Administration 09/16/2020 PR Batch 00016.09.2020 Health Savings Acet. E PR Batch 000			*		6,225.6
PR Batch 00016.09.2020 Orion Deferred Comp PR Batch 00016.09.2020 Orio 5, PR Batch 00016.09.2020 Orion Deferred Comp PR Batch 00016.09.2020 Oric 5, PR Batch 00016.09.2020 Orion Pension PR Batch 00016.09.2020 Oric 9, PR Batch 00016.09.2020 Orion Pension PR Batch 00016.09.2020 Oric 1, PR Batch 00016.09.2020 Orion Pension PR Batch 00016.09.2020 Oric 1, PR Batch 00016.09.2020 Orion Pension PR Batch 00016.09.2020 Oric 1, PR Batch 00016.09.2020 Orion Pension PR Batch 00016.09.2020 Oric 1, PR Batch 00016.09.2020 Orion Pension PR Batch 00016.09.2020 Oric 7, Total for this ACH Check for Vendor PR*FTJ: 48, ACH PR*STERL Sterling Health Service Administration 09/16/2020 PR Batch 00016.09.2020 Health Savings Acet. E PR Batch 00016.09.2020 Heal 22 PR Batch 00016.09.2020 Health Savings Acet. E PR Batch 00016.09.2020 Heal 22 PR Batch 00016.09.2020 Health Savings Acet. E PR Batch 00016.09.2020 Heal 22 PR Batch 00016.09.2020 Health Savings Acet. E PR Batch 00016.09.2020 Heal 22 PR Batch 00016.09.2020 Health Savings Acet. E PR Batch 00016.09.2020 Hea 22 PR B			1		476.9
PR Batch 00016.09.2020 Orion Deferred Comp PR Batch 00016.09.2020 Oric5, PR Batch 00016.09.2020 Orion Pension PR Batch 00016.09.2020 Oric5, PR Batch 00016.09.2020 Oric9, PR Batch 00016.09.2020 Oric1, PR Batch 00016.09.2020 Oric9, PR Batch 00016.09.2020 Oric1, PR Batch 00016.09.2020 Heat1, PR Batch 00017.09.2020 Heat1, PR Batc					
PR Batch 00016.09.2020 Orion PensionPR Batch 00016.09.2020 Oric9,PR Batch 00016.09.2020 Orion PensionPR Batch 00016.09.2020 Oric9,PR Batch 00016.09.2020 Orion PensionPR Batch 00016.09.2020 Oric1,PR Batch 00016.09.2020 Orion PensionPR Batch 00016.09.2020 Oric1,PR Batch 00016.09.2020 Orion PensionPR Batch 00016.09.2020 Oric7,Total for this ACH Check for Vendor PR*FTJ:48,ACHPR*STERLSterling Health Service Administration09/16/2020PR Batch 00016.09.2020 Health Savings Acct. EPR Batch 00016.09.2020 Heal220PR Batch 00016.09.2020 Health Savings Acct. EPR Batch 00016.09.2020 Heal220PR Batch 00016.09.2020 Health Savings Acct. EPR Batch 00016.09.2020 Heal220PR Batch 00016.09.2020 Health Savings Acct. EPR Batch 00016.09.2020 Heal220PR Batch 00016.09.2020 Health Savings Acct. EPR Batch 00016.09.2020 Heal220PR Batch 00016.09.2020 Health Savings Acct. EPR Batch 00016.09.2020 Heal220PR Batch 00016.09.2020 Health Savings Acct. EPR Batch 00016.09.2020 Heal220PR Batch 00017.09.2020 Health Savings Acct. EPR Batch 00016.09.2020 Heal220PR Batch 00017.09.2020 State Income TaxPR Batch 00017.09.2020 State200ACHPR*FEDTXFederal Tax Payment ACH09/17/202009/17/2020PR Batch 00017.09.2020 FICA Employee PoritoPR Batch 00017.09.2020 FiCA202PR Batch 00017.09.2020 FICA Employee PoritoPR Batch 00017.09.2020 FiCA202PR Batch 00017.09.2020 FICA					577.4
PR Batch 00016.09.2020 Orion PensionPR Batch 00016.09.2020 Oric9,PR Batch 00016.09.2020 Orion PensionPR Batch 00016.09.2020 Oric1,PR Batch 00016.09.2020 Orion PensionPR Batch 00016.09.2020 Oric1,PR Batch 00016.09.2020 Orion PensionPR Batch 00016.09.2020 Oric7,Total for this ACH Check for Vendor PR*FTJ:48;ACHPR*STERLSterling Health Service Administration09/16/2020PR Batch 00016.09.2020 Health Savings Acet. EPR Batch 00016.09.2020 Heal200PR Batch 00016.09.2020 Health Savings Acet. EPR Batch 00016.09.2020 Heal200PR Batch 00016.09.2020 Health Savings Acet. EPR Batch 00016.09.2020 Heal200PR Batch 00016.09.2020 Health Savings Acet. EPR Batch 00016.09.2020 Heal200PR Batch 00016.09.2020 Health Savings Acet. EPR Batch 00016.09.2020 Heal200PR Batch 00016.09.2020 Health Savings Acet. EPR Batch 00016.09.2020 Heal200PR Batch 00016.09.2020 Health Savings Acet. EPR Batch 00016.09.2020 Heal200PR Batch 00016.09.2020 Health Savings Acet. EPR Batch 00016.09.2020 Heal200PR Batch 00016.09.2020 Health Savings Acet. EPR Batch 00016.09.2020 Heal200PR Batch 00016.09.2020 Health Savings Acet. EPR Batch 00016.09.2020 Heal200PR Batch 00017.09.2020 State Income TaxPR Batch 00017.09.2020 Fed200PR Batch 00017.09.2020 State Income TaxPR Batch 00017.09.2020 State200PR Batch 00017.09.2020 Federal Income TaxPR Batch 00017.09.2020 Fed200PR Batch 00			1		5,142.5
PR Batch 00016.09.2020 Orion PensionPR Batch 00016.09.2020 Oric1,PR Batch 00016.09.2020 Orion PensionPR Batch 00016.09.2020 Oric1,PR Batch 00016.09.2020 Orion PensionPR Batch 00016.09.2020 Oric7,Total for this ACH Check for Vendor PR*FTJ:48,ACHPR*STERLSterling Health Service Administration09/16/2020PR Batch 00016.09.2020 Health Savings Acet. EPR Batch 00016.09.2020 Heal2PR Batch 00016.09.2020 Health Savings Acet. EPR Batch 00016.09.2020 Heal2PR Batch 00016.09.2020 Health Savings Acet. EPR Batch 00016.09.2020 Heal2PR Batch 00016.09.2020 Health Savings Acet. EPR Batch 00016.09.2020 Heal2PR Batch 00016.09.2020 Health Savings Acet. EPR Batch 00016.09.2020 Heal2PR Batch 00016.09.2020 Health Savings Acet. EPR Batch 00016.09.2020 Heal2PR Batch 00016.09.2020 Health Savings Acet. EPR Batch 00016.09.2020 Heal2PR Batch 00016.09.2020 Health Savings Acet. EPR Batch 00016.09.2020 Heal2PR Batch 00016.09.2020 Health Savings Acet. EPR Batch 00016.09.2020 Heal2PR Batch 00016.09.2020 Health Savings Acet. EPR Batch 00016.09.2020 Heal2PR Batch 00016.09.2020 Health Savings Acet. EPR Batch 00016.09.2020 Heal2PR Batch 00017.09.2020 Health Savings Acet. EPR Batch 00016.09.2020 Heal2PR Batch 00017.09.2020 Health Savings Acet. EPR Batch 00016.09.2020 Heal2PR Batch 00017.09.2020 State Income TaxPR Batch 00017.09.2020 State2ACHPR*FE					9,203.5
PR Batch 00016.09.2020 Orion Pension PR Batch 00016.09.2020 Orio 1, PR Batch 00016.09.2020 Orion Pension PR Batch 00016.09.2020 Orio 7, Total for this ACH Check for Vendor PR*FTJ: 48, ACH PR*STERL Sterling Health Service Administration 09/16/2020 PR Batch 00016.09.2020 Health Savings Acct. E PR Batch 00016.09.2020 Health Saving				PR Batch 00016.09.2020 Oric	9,052.9
PR Batch 00016.09.2020 Orion Pension PR Batch 00016.09.2020 Oric 7, Total for this ACH Check for Vendor PR*FTJ: 48, ACH PR*STERL Sterling Health Service Administration 09/16/2020 PR Batch 00016.09.2020 Health Savings Acct. E PR Batch 00016.09.2020 Heal 20 PR Batch 00016.09.2020 Health Savings Acct. E PR Batch 00016.09.2020 Heal 20 PR Batch 00016.09.2020 Health Savings Acct. E PR Batch 00016.09.2020 Heal 20 PR Batch 00016.09.2020 Health Savings Acct. E PR Batch 00016.09.2020 Heal 20 PR Batch 00016.09.2020 Health Savings Acct. E PR Batch 00016.09.2020 Heal 20 PR Batch 00016.09.2020 Health Savings Acct. E PR Batch 00016.09.2020 Heal 20 PR Batch 00016.09.2020 Health Savings Acct. E PR Batch 00016.09.2020 Heal 20 PR Batch 00016.09.2020 Health Savings Acct. E PR Batch 00016.09.2020 Heal 20 PR Batch 00016.09.2020 Health Savings Acct. E PR Batch 00016.09.2020 Heal 20 PR Batch 00016.09.2020 Health Savings Acct. E PR Batch 00016.09.2020 Heal 20 PR Batch 00017.09.2020 Health Savings Acct. E PR Batch 00016.09.2020 Heal 20 PR Batch 00017.09.2020 State Income Tax PR Batch 00017.09.2020 State			PR Batch 00016.09.2020 Orion Pension	PR Batch 00016.09.2020 Oric	1,010.1
Total for this ACH Check for Vendor PR*FTJ: 48, ACH PR*STERL Sterling Health Service Administration 09/16/2020 PR Batch 00016.09.2020 Health Savings Acct. E PR Batch 00016.09.2020 Heal 1 PR Batch 00016.09.2020 Health Savings Acct. E PR Batch 00016.09.2020 Heal 1 PR Batch 00016.09.2020 Health Savings Acct. E PR Batch 00016.09.2020 Heal 1 PR Batch 00016.09.2020 Health Savings Acct. E PR Batch 00016.09.2020 Heal 1 PR Batch 00016.09.2020 Health Savings Acct. E PR Batch 00016.09.2020 Heal 1 PR Batch 00016.09.2020 Health Savings Acct. E PR Batch 00016.09.2020 Heal 1 PR Batch 00016.09.2020 Health Savings Acct. E PR Batch 00016.09.2020 Heal 1 PR Batch 00016.09.2020 Health Savings Acct. E PR Batch 00016.09.2020 Heal 1 PR Batch 00016.09.2020 Health Savings Acct. E PR Batch 00016.09.2020 Heal 1 PR Batch 00016.09.2020 Health Savings Acct. E PR Batch 00016.09.2020 Heal 1 PR Batch 00016.09.2020 Health Savings Acct. E PR Batch 00016.09.2020 Heal 1 PR Batch 00017.09.2020 State Income Tax PR Batch 00017.09.2020 State 1 Fotal for this ACH Check for Vendor PR*CATAX: 1 1 1			PR Batch 00016.09.2020 Orion Pension	PR Batch 00016.09.2020 Oric	1,257.8
ACHPR*STERLSterling Health Service Administration PR Batch 00016.09.2020 Health Savings Acet. E PR Batch 00017.09.2020 State PR Batch 00017.09.2020 State Income Tax PR Batch 00017.09.2020 State Income Tax PR Batch 00017.09.2020 Federal Income Tax PR Batch 00017.09.2020 Federal Income Tax PR Batch 00017.09.2020 FiCA Employee Portio PR Batc			PR Batch 00016.09.2020 Orion Pension	PR Batch 00016.09.2020 Oric	7,877.3
PR Batch 00016.09.2020 Health Savings Acet. EPR Batch 00016.09.2020 HealPR Batch 00016.09.2020 Health Savings Acet. EPR Batch 00016.09.2020 HealPR Batch 00016.09.2020 Health Savings Acet. EPR Batch 00016.09.2020 HealPR Batch 00016.09.2020 Health Savings Acet. EPR Batch 00016.09.2020 HealPR Batch 00016.09.2020 Health Savings Acet. EPR Batch 00016.09.2020 HealPR Batch 00016.09.2020 Health Savings Acet. EPR Batch 00016.09.2020 HealPR Batch 00016.09.2020 Health Savings Acet. EPR Batch 00016.09.2020 HealPR Batch 00016.09.2020 Health Savings Acet. EPR Batch 00016.09.2020 HealPR Batch 00017.09.2020 Health Savings Acet. EPR Batch 00016.09.2020 HealACHPR*CATAXCA Tax Payment ACH09/17/2020PR Batch 00017.09.2020 State Income TaxPR Batch 00017.09.2020 State Income TaxPR Batch 00017.09.2020 Federal Income TaxACHPR*FEDTXFederal Tax Payment ACH09/17/2020PR Batch 00017.09.2020 FICA Employee PortioPR Batch 00017.09.2020 FICAPR Batch 00017.09.2020 FICAPR Batch 00017.09.2020 FICA Employee PortioPR Batch 00017.09.2020 FICAPR Batch 00017.09.2020 FICPR Batch 00017.09.2020 Medicare Employee PortioPR Batch 00017.09.2020 FICPR Batch 00017.09.2020 Medicare Employee Portio			Total for this A	CH Check for Vendor PR*FTJ:	48,018.1
PR Batch 00016.09.2020 Health Savings Acct. EPR Batch 00017.09.2020 StatPR Batch 00017.09.2020 StatPR Batch 00017.09.2020 FedPR Batch 00017.09.2020 FIC.PR Batch 00017.09.2020 MedPR	ACH	PR*STERL	Sterling Health Service Administration	09/16/2020	
PR Batch 00016.09.2020 Health Savings Acct. EPR Batch 00016.09.2020 HealPR Batch 00016.09.2020 Health Savings Acct. EPR Batch 00016.09.2020 HealPR Batch 00016.09.2020 Health Savings Acct. EPR Batch 00016.09.2020 HealPR Batch 00016.09.2020 Health Savings Acct. EPR Batch 00016.09.2020 HealPR Batch 00016.09.2020 Health Savings Acct. EPR Batch 00016.09.2020 HealPR Batch 00016.09.2020 Health Savings Acct. EPR Batch 00016.09.2020 HealPR Batch 00016.09.2020 Health Savings Acct. EPR Batch 00016.09.2020 HealTotal for this ACHCheck for Vendor PR*STERL:ACHPR*CATAXCA Tax Payment ACH PR Batch 00017.09.2020 State Income Tax09/17/2020 PR Batch 00017.09.2020 StateTotal for this ACHCheck for Vendor PR*CATAX:ACHPR*FEDTXFederal Tax Payment ACH PR Batch 00017.09.2020 Federal Income Tax PR Batch 00017.09.2020 FICA Employee Portio PR Batch 00017.09.2020 Medicare Employee PcPR Batch 00017.09.2020 Medicare Employee Pc		in siene	e e		260.0
PR Batch 00016.09.2020 Health Savings Acct. EPR Batch 00016.09.2020 HealPR Batch 00016.09.2020 Health Savings Acct. EPR Batch 00016.09.2020 HealPR Batch 00016.09.2020 Health Savings Acct. EPR Batch 00016.09.2020 HealPR Batch 00016.09.2020 Health Savings Acct. EPR Batch 00016.09.2020 HealPR Batch 00016.09.2020 Health Savings Acct. EPR Batch 00016.09.2020 HealTotal for this ACHCheck for Vendor PR*STERL:ACHPR*CATAXCA Tax Payment ACH PR Batch 00017.09.2020 State Income Tax09/17/2020PR Batch 00017.09.2020 State Income TaxPR Batch 00017.09.2020 StateTotal for this ACHCheck for Vendor PR*CATAX:ACHPR*FEDTXFederal Tax Payment ACH PR Batch 00017.09.2020 Federal Income Tax PR Batch 00017.09.2020 Federal Income Tax PR Batch 00017.09.2020 FICA Employee Portio PR Batch 00017.09.2020 FedPR Batch 00017.09.2020 FedPR Batch 00017.09.2020 FICA Employee Portio PR Batch 00017.09.2020 FIC PR Batch 00017.09.2020 Medicare Employee PcPR Batch 00017.09.2020 Medicare Employee Pc			6		152.2
PR Batch 00016.09.2020 Health Savings Acct. EPR Batch 00016.09.2020 HealPR Batch 00016.09.2020 Health Savings Acct. EPR Batch 00016.09.2020 HealPR Batch 00016.09.2020 Health Savings Acct. EPR Batch 00016.09.2020 HealTotal for this ACHPR Batch 00016.09.2020 HealACHPR*CATAXCA Tax Payment ACH PR Batch 00017.09.2020 State Income Tax09/17/2020 PR Batch 00017.09.2020 StateACHPR*FEDTXFederal Tax Payment ACH PR Batch 00017.09.2020 Federal Income Tax09/17/2020 PR Batch 00017.09.2020 StateACHPR*FEDTXFederal Tax Payment ACH PR Batch 00017.09.2020 Federal Income Tax PR Batch 00017.09.2020 Federal Income Tax PR Batch 00017.09.2020 Federal Income Tax PR Batch 00017.09.2020 FICA Employee Portio PR Batch 00017.09.2020 FICA PR Batch 00017.09.2020 FICA PR Batch 00017.09.2020 FICAPR Batch 00017.09.2020 FICA PR Batch 00017.09.2020 FICA			•		152.2
PR Batch 00016.09.2020 Health Savings Acct. EPR Batch 00016.09.2020 Health PR Batch 00016.09.2020 Health Savings Acct. EPR Batch 00016.09.2020 HealACHPR*CATAXCA Tax Payment ACH PR Batch 00017.09.2020 State Income Tax09/17/2020 PR Batch 00017.09.2020 State09/17/2020 PR Batch 00017.09.2020 StateACHPR*FEDTXFederal Tax Payment ACH PR Batch 00017.09.2020 Federal Income Tax09/17/2020 PR Batch 00017.09.2020 Federal Income TaxACHPR*FEDTXFederal Tax Payment ACH PR Batch 00017.09.2020 Federal Income Tax09/17/2020 PR Batch 00017.09.2020 Federal Income TaxACHPR*FEDTXFederal Tax Payment ACH PR Batch 00017.09.2020 FICA Employee Portio PR Batch 00017.09.2020 FICA PR Batch 00017.09.2020 Medicare Employee PC PR Batch 00017.09.2020 Medicare					
PR Batch 00016.09.2020 Health Savings Acct. E PR Batch 00016.09.2020 Heal Total for this ACH Check for Vendor PR*STERL: ACH PR*CATAX CA Tax Payment ACH PR Batch 00017.09.2020 State Income Tax 09/17/2020 PR Batch 00017.09.2020 State Total for this ACH Check for Vendor PR*CATAX: ACH PR*FEDTX Federal Tax Payment ACH PR Batch 00017.09.2020 Federal Income Tax PR Batch 00017.09.2020 Federal Income Tax PR Batch 00017.09.2020 FICA Employee Portio PR Batch 00017.09.2020 FICA Employee Portio PR Batch 00017.09.2020 FICA Employee Portio PR Batch 00017.09.2020 FICA PR Batch 00017.09.2020 Medicare Employee P PR Batch 00017.09.2020 Medi			6		33.0
Total for this ACH Check for Vendor PR*STERL:ACHPR*CATAXCA Tax Payment ACH PR Batch 00017.09.2020 State Income Tax09/17/2020 PR Batch 00017.09.2020 StateACHPR*FEDTXFederal Tax Payment ACH PR Batch 00017.09.2020 Federal Income Tax09/17/2020 PR Batch 00017.09.2020 Federal Income TaxACHPR*FEDTXFederal Tax Payment ACH PR Batch 00017.09.2020 Federal Income Tax PR Batch 00017.09.2020 FICA Employee Portio PR Batch 00017.09.2020 FICA Employee Portio PR Batch 00017.09.2020 FICA9R Batch 00017.09.2020 Federal PR Batch 00017.09.2020 FICA PR Batch 00017.09.2020 FICA PR Batch 00017.09.2020 FICA					16.5 16.5
ACHPR*CATAXCA Tax Payment ACH PR Batch 00017.09.2020 State Income Tax09/17/2020 PR Batch 00017.09.2020 StateTotal for this ACHPR Batch 00017.09.2020 StateTotal for this ACHCertain TaxACHPR*FEDTXFederal Tax Payment ACH PR Batch 00017.09.2020 Federal Income Tax PR Batch 00017.09.2020 Federal Income Tax PR Batch 00017.09.2020 FICA Employee Portio PR Batch 00017.09.2020 FICA PR Batch 00017.09.2020 FICA			-		
PR Batch 00017.09.2020 State Income Tax PR Batch 00017.09.2020 State Total for this ACH Check for Vendor PR*CATAX: ACH PR*FEDTX Federal Tax Payment ACH 09/17/2020 PR Batch 00017.09.2020 Federal Income Tax PR Batch 00017.09.2020 Federal Income Tax PR Batch 00017.09.2020 FICA Employee Portio PR Batch 00017.09.2020 Federal Tax PR Batch 00017.09.2020 FICA Employee Portio PR Batch 00017.09.2020 FICA PR Batch 00017.09.2020 FICA Employee Portio PR Batch 00017.09.2020 FICA PR Batch 00017.09.2020 Medicare Employee Portio PR Batch 00017.09.2020 FICA					630.5
ACHPR*FEDTXFederal Tax Payment ACH09/17/2020PR Batch 00017.09.2020 Federal Income TaxPR Batch 00017.09.2020 Federal Income TaxPR Batch 00017.09.2020 Federal Income TaxPR Batch 00017.09.2020 FICA Employee PortioPR Batch 00017.09.2020 FICA Employee PortioPR Batch 00017.09.2020 FICAPR Batch 00017.09.2020 FICA Employee PortioPR Batch 00017.09.2020 FICAPR Batch 00017.09.2020 FICAPR Batch 00017.09.2020 FICA Employee PortioPR Batch 00017.09.2020 FICAPR Batch 00017.09.2020 FICAPR Batch 00017.09.2020 Medicare Employee PortioPR Batch 00017.09.2020 MedicarePR Batch 00017.09.2020 FICA	АСН	PR*CATAX	-		50.0
PR Batch 00017.09.2020 Federal Income TaxPR Batch 00017.09.2020 Federal Income TaxPR Batch 00017.09.2020 Federal Income TaxPR Batch 00017.09.2020 FICA Employee PortioPR Batch 00017.09.2020 FICAPR Batch 00017.09.2020 FICA Employee PortioPR Batch 00017.09.2020 FICA			Total for this ACH	Check for Vendor PR*CATAX:	50.00
PR Batch 00017.09.2020 FICA Employee PortioPR Batch 00017.09.2020 FIC.PR Batch 00017.09.2020 FICA Employee PortioPR Batch 00017.09.2020 FIC.PR Batch 00017.09.2020 Medicare Employee PcPR Batch 00017.09.2020 Med	ACH	PR*FEDTX	Federal Tax Payment ACH	09/17/2020	
PR Batch 00017.09.2020 FICA Employer PortioPR Batch 00017.09.2020 FIC.PR Batch 00017.09.2020 Medicare Employee PcPR Batch 00017.09.2020 Medicare			PR Batch 00017.09.2020 Federal Income Tax	PR Batch 00017.09.2020 Fed@	200.0
PR Batch 00017.09.2020 FICA Employer PortioPR Batch 00017.09.2020 FIC.PR Batch 00017.09.2020 Medicare Employee PcPR Batch 00017.09.2020 Medicare			PR Batch 00017.09.2020 FICA Employee Portio	PR Batch 00017.09.2020 FIC.	83.8
PR Batch 00017.09.2020 Medicare Employee Pc PR Batch 00017.09.2020 Med					83.8
					19.6
					19.6
Total for this ACH Check for Vendor PR*FEDTX:			Total for this ACH	Check for Vendor PR*FEDTX:	406.9
ACH 264 Melissa Bretz 09/22/2020	ACH	264	Melissa Bretz	09/22/2020	
	11011				324.4

Check Amoun	Check Date Reference	Vendor Name Description	Vendor No Invoice No	Check No
324.45	is ACH Check for Vendor 264:	Total for the		
	09/22/2020	Keller America, Inc.	KE4000	ACH
1,145.00	Line/Equipment M & R	15 psi AccuLevel Transducers	C202846	nen
1,145.00	CH Check for Vendor KE4000:	Total for this A		
	09/22/2020	Vision Service Plan - CA	PR*VSP	ACH
286.80		PR Batch 00002.09.2020 Vision Insurance Premi		
324.61	PR Batch 00002.09.2020 Visi	PR Batch 00002.09.2020 Vision Insurance Premi		
15.61	PR Batch 00002.09.2020 Visi	PR Batch 00002.09.2020 Vision Insurance Prema		
59.14	PR Batch 00002.09.2020 Visi	PR Batch 00002.09.2020 Vision Insurance Prem		
269.84	PR Batch 00002.09.2020 Visi	PR Batch 00002.09.2020 Vision Insurance Prem		
95.60	PR Batch 00017.09.2020 Visi	PR Batch 00017.09.2020 Vision Insurance Prem		
23.90	Vision Insurance Premium	Adjustment	9-2-20	
1,075.50	CH Check for Vendor PR*VSP:	Total for this A		
	09/25/2020	AT&T Data	AT7100	ACH
35.00	August Visa Transactions	Clay's iPad Data Plan	August	
35.00	CH Check for Vendor AT7100:	Total for this A		
	09/25/2020	DirectTV	DI7200	ACH
121.99	August Visa Transactions	Eng. Bldg. Satellite Service	August	
121.99	CH Check for Vendor DI7200:	Total for this A		
	09/25/2020	UPS	UN5000	ACH
77.50	August Visa Transactions	Service Fees	August	
82.41	August Visa Transactions	Shipping Charge	August	
11.69	August Visa Transactions	Shipping Charge	August	
284.23	August Visa Transactions	Shipping Charges	August	
455.83	CH Check for Vendor UN5000:	Total for this A		
	09/25/2020	Wells Fargo VISA	WF0100	ACH
61.28	August Visa Transactions	Zoom Accounts	August	
29.98	August Visa Transactions	Adobe - M. Reeves, S. Hake	August	
618.59	August Visa Transactions	Notary Commissions (4 year)	August	
223.01	August Visa Transactions	Disinfectant and Face Masks	August	
989.18	August Visa Transactions	Office Supplies	August	
550.88	August Visa Transactions	Webcams and Cable	August	
225.00	August Visa Transactions	Sample Board Policy Handbook	August	
0.99	August Visa Transactions	Cell Phone Storage	August	
14.99	August Visa Transactions	Adobe - M. Bretz Warehouse Fan	August	
35.55	August Visa Transactions		August	
-102.87 69.75	August Visa Transactions August Visa Transactions	Refund of Fraudulent Charges (July Statement) Printer Waste and Toner Cartridges for Printer	August August	
25.00	August Visa Transactions	IPS Training - J. Beatty	August	
119.92	August Visa Transactions	Zoom Accounts	August	
856.94	August Visa Transactions	Samsung Monitors (6)	August	
16.10	August Visa Transactions	Tockify Web Calendar for Internet and Intranet	August	
11.99	August Visa Transactions	USB Extension Cable	August	
56.20	August Visa Transactions	Monitor and HDMI Peripherals	August	
52.37	August Visa Transactions	500 GB External Drive	August	
60.00	August Visa Transactions	Safety Slogan Prize	August	
31.24	August Visa Transactions	First Aid Supplies	August	
	August Visa Transactions	Fuel for #85	August	
44.50				

	Vendor No	Vendor Name	Check Date	Check Amount
	Invoice No	Description	Reference	
	August	Backpack for Field Laptop	August Visa Transactions	53.08
	August	Adobe - R. Motley, K. Bedow	August Visa Transactions	29.98
	August	Powered Respirators	August Visa Transactions	2,734.70
	August	Tyvek Coveralls	August Visa Transactions	137.32
	August	Phone Case and Screen Protector	August Visa Transactions	53.7
	August	iPad Charging Block and Cable	August Visa Transactions	51.72
	August	Shirts for Crew	August Visa Transactions	225.14
	August	Chemical Feed Tubes	August Visa Transactions	575.2
	August	Tires for #86	August Visa Transactions	1,054.33
	August	Shirts for Crew	August Visa Transactions	225.1:
	August	Work Clothes for P. Ross	August Visa Transactions	105.90
	August	Work Clothes for J. Slover	August Visa Transactions	366.20
	August	Ratcheting Box Wrench Set	August Visa Transactions	498.22
	August	Gloves	August Visa Transactions	119.04
	August	iPad Charger	August Visa Transactions	32.2
	August	Training Webinar	August Visa Transactions	40.00
	August	Pea Gravel for Well 32	August Visa Transactions	739.8
	August	Concrete Cutting Blade	August Visa Transactions	191.7:
	August	Safety Glasses	August Visa Transactions	109.1
	August	Bacteria for QC	August Visa Transactions	262.6
	August	Distilled Water	August Visa Transactions	57.4
	August	Webinar	August Visa Transactions	25.00
	August	Sweatshirts for WW Crew	August Visa Transactions	184.19
	August	Adobe - S. Sornoso, T. Nelson	August Visa Transactions	27.98
	August	Plant Operating Course Enrollment	August Visa Transactions	162.53
	August	CWEA Membership and Cert. for A. DeRue	August Visa Transactions	372.0
	August	Zoom - L'Abri COA	August Visa Transactions	14.9
	August	DR Pro 400 Chipper/Shredder	August Visa Transactions	1,284.24
	August	Chevron ISO 320, Mobilgear XP 320	August Visa Transactions	714.0
	August	Microscope	August Visa Transactions	6,309.9
		Total for this A	ACH Check for Vendor WF0100:	20,801.85
ACH	275	Brianne Lopez	09/25/2020	
	BLopez	DMV Class B Permit	Staff Reimbursement	82.00
			this ACH Check for Vendor 275:	
		Total for	uns ACH Check for vendor 275.	82.00
ACH	PR*CATAX	Total for CA Tax Payment ACH	09/30/2020	82.00
АСН	PR*CATAX			
ACH	PR*CATAX	CA Tax Payment ACH	09/30/2020	488.1
АСН	PR*CATAX	CA Tax Payment ACH PR Batch 00030.09.2020 Ca. State Disability	09/30/2020 PR Batch 00030.09.2020 Ca.	488.1 457.7
ACH	PR*CATAX	CA Tax Payment ACH PR Batch 00030.09.2020 Ca. State Disability PR Batch 00030.09.2020 Ca. State Disability	09/30/2020 PR Batch 00030.09.2020 Ca. PR Batch 00030.09.2020 Ca.	488.1 457.7 40.9
АСН	PR*CATAX	CA Tax Payment ACH PR Batch 00030.09.2020 Ca. State Disability PR Batch 00030.09.2020 Ca. State Disability PR Batch 00030.09.2020 Ca. State Disability	09/30/2020 PR Batch 00030.09.2020 Ca. PR Batch 00030.09.2020 Ca. PR Batch 00030.09.2020 Ca.	488.1 457.7 40.9 26.0
АСН	PR*CATAX	CA Tax Payment ACH PR Batch 00030.09.2020 Ca. State Disability PR Batch 00030.09.2020 Ca. State Disability PR Batch 00030.09.2020 Ca. State Disability PR Batch 00030.09.2020 Ca. State Disability	09/30/2020 PR Batch 00030.09.2020 Ca. PR Batch 00030.09.2020 Ca. PR Batch 00030.09.2020 Ca. PR Batch 00030.09.2020 Ca.	488.1 457.7 40.9 26.0 405.0
АСН	PR*CATAX	CA Tax Payment ACH PR Batch 00030.09.2020 Ca. State Disability PR Batch 00030.09.2020 Ca. State Disability	09/30/2020 PR Batch 00030.09.2020 Ca. PR Batch 00030.09.2020 Ca. PR Batch 00030.09.2020 Ca. PR Batch 00030.09.2020 Ca. PR Batch 00030.09.2020 Ca.	488.1 457.7 40.9 26.0 405.0 2,444.6
АСН	PR*CATAX	CA Tax Payment ACH PR Batch 00030.09.2020 Ca. State Disability PR Batch 00030.09.2020 Ca. State Disability	09/30/2020 PR Batch 00030.09.2020 Ca. PR Batch 00030.09.2020 State	488.1 457.7 40.90 26.00 405.0 2,444.6 3,055.10
АСН	PR*CATAX	CA Tax Payment ACH PR Batch 00030.09.2020 Ca. State Disability PR Batch 00030.09.2020 State Income Tax PR Batch 00030.09.2020 State Income Tax	09/30/2020 PR Batch 00030.09.2020 Ca. ; PR Batch 00030.09.2020 State PR Batch 00030.09.2020 State	488.1 457.7 40.9 26.0 405.0 2,444.6 3,055.1 204.3
АСН	PR*CATAX	CA Tax Payment ACH PR Batch 00030.09.2020 Ca. State Disability PR Batch 00030.09.2020 State Income Tax PR Batch 00030.09.2020 State Income Tax PR Batch 00030.09.2020 State Income Tax	09/30/2020 PR Batch 00030.09.2020 Ca. ; PR Batch 00030.09.2020 State PR Batch 00030.09.2020 State PR Batch 00030.09.2020 State	488.1 457.7 40.9 26.0 405.0 2,444.6 3,055.10 204.3 111.70
АСН	PR*CATAX	CA Tax Payment ACH PR Batch 00030.09.2020 Ca. State Disability PR Batch 00030.09.2020 State Income Tax PR Batch 00030.09.2020 State Income Tax	09/30/2020 PR Batch 00030.09.2020 Ca. ; PR Batch 00030.09.2020 State PR Batch 00030.09.2020 State PR Batch 00030.09.2020 State PR Batch 00030.09.2020 State	488.1 457.7 40.90 26.0 405.0 2,444.6 3,055.10 204.30 111.7 3,028.8
АСН	PR*CATAX PR*FEDTX	CA Tax Payment ACH PR Batch 00030.09.2020 Ca. State Disability PR Batch 00030.09.2020 State Income Tax PR Batch 00030.09.2020 State Income Tax	09/30/2020 PR Batch 00030.09.2020 Ca. ; PR Batch 00030.09.2020 State PR Batch 00030.09.2020 State PR Batch 00030.09.2020 State PR Batch 00030.09.2020 State PR Batch 00030.09.2020 State	488.1 457.7 40.99 26.0 405.0 2,444.6 3,055.1 204.3 111.7 3,028.8
		CA Tax Payment ACH PR Batch 00030.09.2020 Ca. State Disability PR Batch 00030.09.2020 State Income Tax PR Batch 00030.09.2020 State Income Tax	09/30/2020 PR Batch 00030.09.2020 Ca. ; PR Batch 00030.09.2020 Stati PR Batch 00030.09.2020 Stati	488.1 457.7 40.9 26.0 405.0 2,444.6 3,055.1 204.3 111.7 3,028.8
		CA Tax Payment ACH PR Batch 00030.09.2020 Ca. State Disability PR Batch 00030.09.2020 State Income Tax PR Batch 00030.09.2020 State Income Tax	09/30/2020 PR Batch 00030.09.2020 Ca. ; PR Batch 00030.09.2020 Stati PR Batch 00030.09.2020 Stati	488.1 457.7 40.9 26.0 405.0 2,444.6 3,055.1 204.3 111.7 3,028.8 10,262.5 7,184.1
		CA Tax Payment ACH PR Batch 00030.09.2020 Ca. State Disability PR Batch 00030.09.2020 State Income Tax PR Batch 00030.09.2020 State Income Tax	09/30/2020 PR Batch 00030.09.2020 Ca. ; PR Batch 00030.09.2020 Stati PR Batch 00030.09.2020 Stati	488.1 457.7 40.9 26.0 405.0 2,444.6 3,055.1 204.3 111.7 3,028.8 10,262.5 7,184.1 8,141.9
		CA Tax Payment ACH PR Batch 00030.09.2020 Ca. State Disability PR Batch 00030.09.2020 State Income Tax PR Batch 00030.09.2020 State Income Tax	09/30/2020 PR Batch 00030.09.2020 Ca. ; PR Batch 00030.09.2020 Stati PR Batch 00030.09.2020 Fedi PR Batch 00030.09.2020 Fedi PR Batch 00030.09.2020 Fedi PR Batch 00030.09.2020 Fedi PR Batch 00030.09.2020 Fedi	488.1 457.7 40.9 26.0 405.0 2,444.6 3,055.1 204.3 111.7 3,028.8 10,262.5 7,184.1 8,141.9 571.4
		CA Tax Payment ACH PR Batch 00030.09.2020 Ca. State Disability PR Batch 00030.09.2020 State Income Tax PR Batch 00030.09.2020 Federal Income Tax	09/30/2020 PR Batch 00030.09.2020 Ca. ; PR Batch 00030.09.2020 Stati PR Batch 00030.09.2020 Fedi PR Batch 00030.09.2020 Fedi	488.1 457.7 40.9 26.0 405.0 2,444.6 3,055.1 204.3 111.7/ 3,028.8 10,262.5 7,184.1 8,141.9 571.4 305.1
		CA Tax Payment ACH PR Batch 00030.09.2020 Ca. State Disability PR Batch 00030.09.2020 State Income Tax PR Batch 00030.09.2020 State Income Tax	09/30/2020 PR Batch 00030.09.2020 Ca. ; PR Batch 00030.09.2020 Stati PR Batch 00030.09.2020 Fedi PR Batch 00030.09.2020 Fedi	82.00 488.11 457.71 40.90 26.02 405.07 2,444.61 3,055.10 204.30 111.70 3,028.82 10,262.52 7,184.10 8,141.92 571.40 305.10 7,531.80 829.82

Check Amou	Check Date	Vendor Name	Vendor No	heck No
	Reference	Description	Invoice No	
59.		PR Batch 00030.09.2020 Medicare Emp		
37.		PR Batch 00030.09.2020 Medicare Emp		
864.		PR Batch 00030.09.2020 Medicare Emp		
829.		PR Batch 00030.09.2020 Medicare Emp		
940.	PR Batch 00030.09.2020 Med	PR Batch 00030.09.2020 Medicare Emp		
59.	PR Batch 00030.09.2020 Med	PR Batch 00030.09.2020 Medicare Emp		
37.	PR Batch 00030.09.2020 Med	PR Batch 00030.09.2020 Medicare Emp		
864.	PR Batch 00030.09.2020 Med	PR Batch 00030.09.2020 Medicare Emp		
29,198.	Check for Vendor PR*FEDTX:	Total for		
	09/30/2020	FTJ Fund Choice	PR*FTJ	ACH
818.	PR Batch 00030.09.2020 Oric	PR Batch 00030.09.2020 Orion Pension		
520.	PR Batch 00030.09.2020 Oric	PR Batch 00030.09.2020 Orion Pensior		
12,021	PR Batch 00030.09.2020 Oric	PR Batch 00030.09.2020 Orion Pension		
1,076.		PR Batch 00030.09.2020 Deferred Con		
1,295.		PR Batch 00030.09.2020 Deferred Com		
85.		PR Batch 00030.09.2020 Deferred Com		
48.		PR Batch 00030.09.2020 Deferred Com		
1,190	PR Batch 00030.09.2020 Def	PR Batch 00030.09.2020 Deferred Com		
7,203	PR Batch 00030.09.2020 Oric	PR Batch 00030.09.2020 Orion Deferre		
8,763	PR Batch 00030.09.2020 Oric	PR Batch 00030.09.2020 Orion Deferre		
225.	PR Batch 00030.09.2020 Oric	PR Batch 00030.09.2020 Orion Deferre		
437.	PR Batch 00030.09.2020 Oric	PR Batch 00030.09.2020 Orion Deferre		
7,695.	PR Batch 00030.09.2020 Oric	PR Batch 00030.09.2020 Orion Deferre		
11,355.	PR Batch 00030.09.2020 Oric	PR Batch 00030.09.2020 Orion Pension		
13,067.	PR Batch 00030.09.2020 Orio	PR Batch 00030.09.2020 Orion Pension		
65,803.	CH Check for Vendor PR*FTJ:	Total		
	09/30/2020	Sterling Health Service Administration	PR*STERL	ACH
913.	PR Batch 00030.09.2020 Hea	PR Batch 00030.09.2020 Health Saving		
913.	PR Batch 00030.09.2020 Heal	PR Batch 00030.09.2020 Health Saving		
99.	PR Batch 00030.09.2020 Heal	PR Batch 00030.09.2020 Health Saving		
99.	PR Batch 00030.09.2020 Heal	PR Batch 00030.09.2020 Health Saving		
2,024	Check for Vendor PR*STERL:	Total for		
	09/02/2020	Allied Wire & Cable Inc.	AL5000	58148
378.	WWTP Backup Power	175' Spool	4165807	
2,718	WWTP Backup Power	125' Spool (3)	4165807	
3,096.	fotal for Check Number 58148:			
	09/02/2020	Aqua Ben Corporation	AQ6000	58149
8,145.	Operating Chemicals	Hydrofloc 860 Polymer	41182	
8,145	Total for Check Number 58149:			
	09/02/2020	Babcock Laboratories Inc.	BA1000	58150
2,208	Outside Lab Services	Outside Lab Services	CH00086	
2,760	Outside Lab Services	Outside Lab Services	CH00150	
552.	Outside Lab Services	Outside Lab Services	CH00152	
96.	Outside Lab Services	Outside Lab Services	CH00671	
384.	Outside Lab Services	Outside Lab Services	CH00679	
85.	Outside Lab Services	Outside Lab Services	CH01063	
96.	Outside Lab Services	Outside Lab Services	CH01065	
	Outside Lab Services	Outside Lab Services	CH01088	
56.	Sublue Lub Services			
56. 32.	Outside Lab Services	Outside Lab Services	CH01095	
		Outside Lab Services Outside Lab Services	CH01095 CH01342	

Check No	Vendor No	Vendor Name	Check Date	Check Amount
	Invoice No	Description	Reference	
	CH01921	Outside Lab Services	Outside Lab Services	96.00
	CH01923	Outside Lab Services	Outside Lab Services	138.00
	CH02052	Outside Lab Services	Outside Lab Services	384.00
			Total for Check Number 58150:	7,180.00
58151	BE8000	Berchtold Equipment Company	09/02/2020	
	58460876	Starter Switch	Line/Equipment Maintenance	468.17
			Total for Check Number 58151:	468.17
58152	BI6000	Bishop Welding Supply	09/02/2020	
	00002795	Tank Rental	Tank Rental	20.83
	00002795	Tank Rental	Tank Rental	20.83
	00002795	Tank Rental	Tank Rental	20.84
	00002796	Tank Rental	Tank Rental	25.00
	00002796	Tank Rental	Tank Rental	25.00
	00002797	Tank Rental	Tank Rental	37.50
			Total for Check Number 58152:	150.00
58153	CH9000	Chuck Villar Construction	09/02/2020	
00100	18912	Construction Hauling	Distribution System Improver	1,380.46
			Total for Check Number 58153:	1,380.46
58154	CO5800	Conriquez Cleaning	09/02/2020	
00101	0000045	August	Janatorial Services	2,200.00
			Total for Check Number 58154:	2,200.00
58155	DO4000	Do-It Center	09/02/2020	
	15595	Paint Wand, Tape Measure	Operating Tools/Equipment	55.24
	16135	Misc. Hardware	Operating Supplies	6.78
	16906	Spray Paint	Operating Supplies	9.68
	17199	Goof-Off	Operating Supplies	9.98
			Total for Check Number 58155:	81.68
50156	EU1000	Eurofing Estan Analytical LLC	00/02/2020	
58156	EU1000 L0525175	Eurofins Eaton Analytical LLC	09/02/2020 Well 32	900.00
	L0323173	Sample Analysis	weii 52	900.00
			Total for Check Number 58156:	900.00
58157	FG5000	FGL Environmental	09/02/2020	
	009960A	Outside Lab Services	Outside Lab Services	304.00
			Total for Check Number 58157:	304.00
58158	FO5000	Force Flow	09/02/2020	
	36521	Chlorine Scale for LMWTP	Line/Equipment M & R	9,059.79
			Total for Check Number 58158:	9,059.79
58159	FO6000	Forensic Analytical Consulting Services In	c 09/02/2020	
	IVTRN01666	Class III Asbestos	Safety Training	2,050.00
			Total for Check Number 58159:	2,050.00
58160	GR1000	Grainger Inc.	09/02/2020	
	9625717120	Reciprocal Saw	Refund for Returned Merchan	-294.76
	9632215159	Trash Bags, Fly Traps, Paper Towels, Masking T		585.74

Check Amoun	Check Date Reference	Vendor Name Description	Vendor No Invoice No	neck No
23.1	Operating Supplies	Paint Mix/Measure Container	9636307861	
	Operating Supplies	i and why/weasure container	7050507001	
314.1	Total for Check Number 58160:			
	09/02/2020	The Grasshopper	GR2000	58161
1,160.0	Landscaping Services	July (4 Sites)	6127	
1,160.0	Total for Check Number 58161:			
	09/02/2020	Haaker Equipment Company	HA1000	58162
13,468.7	Distribution System Improver	Vactor Rental - 7/21/20 - 8/20/20	E13545	
13,468.7	Total for Check Number 58162:			
	09/02/2020	Hach Company	HA3000	58163
40.9	Lab Supplies	Lab Supplies	12082392	20105
53.5	Lab Supplies	Lab Supplies	12082392	
292.2	Lab Supplies	Lab Supplies	12082392	
64.4	Lab Supplies	Lab Supplies	12082392	
170.3	Lab Supplies	Lab Supplies	12082392	
621.5	Total for Check Number 58163:			
	09/02/2020	Idexx Distribution, Inc.	ID3800	58164
511.0	Lab Supplies	Lab Supplies	3069779955	
3,322.0	Lab Supplies	Lab Supplies	3069779955	
3,833.0	Total for Check Number 58164:			
	09/02/2020	Inyo Crude, Inc.	IN8000	58165
19,498.5	Fuel Stock	Unleaded	2804	
19,498.5	Total for Check Number 58165:			
	09/02/2020	Mission Uniform & Linen	MI6000	58166
26.2	Operating Supplies	Hand Sanitizer	513086847	
602.1	Operating Supplies	Disposable Face Masks	513086848	
959.9	Uniform and Linen Service	Uniform and Linen Service	August	
97.3	Uniform and Linen Service	Uniform and Linen Service	August	
28.0	Uniform and Linen Service	Uniform and Linen Service	August	
28.0	Uniform and Linen Service	Uniform and Linen Service	August	
28.0	Uniform and Linen Service	Uniform and Linen Service	August	
72.2	Uniform and Linen Service	Uniform and Linen Service	August	
169.5 28.0	Uniform and Linen Service Uniform and Linen Service	Uniform and Linen Service Uniform and Linen Service	August August	
2,039.7	Total for Check Number 58166:			
,	09/02/2020	Mono County Clerk Recorder	MO6100	58167
9.0	Release of Lien	1629 Majestic Pines Drive, #18	033-301-018-000	50107
9.0	Total for Check Number 58167:			
	09/02/2020	Franchise Tax Board	PR*FTB	58168
100.0	Case #550198169	Garnishment	9-2-20	00100
100.0	Total for Check Number 58168:			
	09/02/2020	Int'l Union of Op. Engineers	PR*IUOE	58169
66.0	Union Dues	Union Dues	9-2-20	
169.8	Union Dues	Union Dues	9-2-20	
6.6	Union Dues	Union Dues	9-2-20	

Check No	Vendor No Invoice No	Vendor Name Description	Check Date Reference	Check Amount
	9-2-20	Union Dues	Union Dues	34.11
	9-2-20	Union Dues	Union Dues	141.41
			Total for Check Number 58169:	418.00
58170	RP1751	Mikki Weightman	09/02/2020	500.00
	HET3	Sunflower, #2	HET Rebate	500.00
			Total for Check Number 58170:	500.00
58171	RP1752 HET2	Jose Medina Villar Sierra Holiday MHP, #64	09/02/2020 HET Rebate	400.00
		•	Total for Check Number 58171:	400.00
59170	DD1752	Freeze Weichert		400.00
58172	RP1753 HECW1	Eugene Weisbeck Ski Trails MHP, #31	09/02/2020 HECW Rebate	400.00
			Total for Check Number 58172:	400.00
58173	RP1754	Daniel Molnar	09/02/2020	
36173	HET4	447 Wagon Wheel Road	HET Rebate	600.00
			Total for Check Number 58173:	600.00
58174	RP1755	Zuleyka Farnes	09/02/2020	
	HET2	Snowcreek IV, #625	HET Rebate	400.00
			Total for Check Number 58174:	400.00
58175	RP1756	Keith Yanov	09/02/2020	
	HEDW1	Mountain Shadows, #7	HEDW Rebate	200.00
			Total for Check Number 58175:	200.00
58176	RP1757	Sally Dickson	09/02/2020	
	HET2	Snowcreek V, #852	HET Rebate	400.00
			Total for Check Number 58176:	400.00
58177	RP1758	Tracy Scott	09/02/2020	
	HET2	Mammoth Estates, #200	HET Rebate	400.00
			Total for Check Number 58177:	400.00
58178	RP1759	Victor Cooper	09/02/2020	200.00
	HET1	Mammoth Estates, #209	HET Rebate	200.00
			Total for Check Number 58178:	200.00
58179	RP1760 HET2	Mark Grochowski Snowcreek V, #889	09/02/2020 HET Rebate	400.00
	IIL12	Showereek V, #889		
			Total for Check Number 58179:	400.00
58180	RP1761 HET3	Anthony Liebig 366 Tamarack Street	09/02/2020 HET Rebate	500.00
			Total for Check Number 58180:	500.00
58181	SI3300	Sierra Employment Services, Inc.	09/02/2020	
	29908	Temp Services	Temp Services	3,134.40
	29908	Temp Services	Temp Services	3,046.40

2908 Tang Services Tang Services 12,185.60 581.82 \$15900 Sierra Wave Media 09/02/2020 18,365.40 581.82 \$15900 Sierra Wave Media 09/02/2020 199.00 581.83 \$75000 Servis Auto & Truck Parts 09/02/2020 199.00 581.83 \$75000 Servis Auto & Truck Parts 09/02/2020 162.73 999726 Engine Degresser Secondary Clainfier #2 Drive 1 24.63 999726 Engine Degresser Secondary Clainfier #2 Drive 1 24.63 999726 Engine Degresser Secondary Clainfier #2 Drive 1 24.63 58184 \$W6100 \$WRCE-DWOCP 09/02/2020 D Vifauly Diat for Check Number 58184: 120.00 120.00 58185 1A1000 Tamarack HOA 09/02/2020 09/02/2020 58185 TA1000 Tamarack HOA 09/02/2020 12.21.25 58186 TE2000 Teace Controls, Inc. 09/02/2020 12.21.25 58187 T41100 Timberline HOA	heck No	Vendor No Invoice No	Vendor Name Description	Check Date Reference	Check Amount
58182 S13900 J465-2 Sterra Wave Media August 09/02/2020 District Advertising J99/00 58183 ST3000 99/452 Steves Auto & Truck Parts Outstruction Truck Parts 09/02/2020 J99/00 58183 ST3000 Steves Auto & Truck Parts Outstruction Truck Parts 09/02/2020 J80/00 58184 SW6100 SWRCB-DWOCP 09/02/2020 J80/00 J80/00 58185 TA1000 Tumaruck HOA 09/02/2020 J20/00 J20/00 58185 TA1000 Tumaruck HOA 09/02/2020 J20/00 J20/00 58186 TP/000 Tumaruck HOA 09/02/2020 J20/00 J20/00 58186 TP/000 Tumaruck HOA 09/02/2020 J20/00 J20/00 58186 TP/000 Tumaruck HOA 09/02/2020 J20/00 J20/00 58187 TA1000 Tumaruck HOA 09/02/2020 J20/00 J20/00 </th <th></th> <th></th> <th>-</th> <th></th> <th>12,185.60</th>			-		12,185.60
3463-2 August District Adventising 399.00 58183 95403 Construction Truck Parts 09/02/2020 3999.00 58183 954935 Construction Truck Parts 09/02/2020 346.31 192.736 58184 SW6100 SWRCPL-DWOCP 09/02/2020 02.000 20.000 58184 SW6100 SWRCPL-DWOCP 09/02/2020 120.000 120.000 58185 TA1000 Tamarack HOA 09/02/2020 120.000 120.000 58185 TA1000 Tamarack HOA 09/02/2020 100.0 Dues 475.00 58186 TE7000 Tamarack HOA 09/02/2020 100.0 Dues 475.00 58186 TE7000 Tesco Controls, Inc. 09/02/2020 100.0 Dues 580.00 58187 T14100 Timberline HOA 09/02/2020 100.0 Dues 580.00 58188 US4000 US Geological Survey 09/02/2020 100.0 Dues 13.000.00 58188 US4000 US Geological Survey 09/02/2020 13.000.00				Total for Check Number 58181:	18,366.40
Total for Check Number 58182: 399.00 58183 ST3000 Sieves Auto & Truck Parts Distribution System Improvem 162.73 999726 Engine Degraser Scendary Clarifier 42 Drive 1 34.63 58184 SW6100 SWRCB-DWOCP Distribution System Improvem 162.73 58184 SW6100 SWRCB-DWOCP Distribution System Improvem 120.00 58185 TA1000 Tumarack HOA 09.00.22020 120.00 58186 TV140 Unit 140 HOA Dates 475.00 58186 TF7000 Texac Controls, Inc. Professional Services 3.251.25 58186 TF1010 Timbertine HOA 09.02.2020 12.51.25 58186 TF1010 Timbertine HOA 09.02.2020 12.51.25 58187 T4100 Timbertine HOA 09.02.2020 13.51.05 58188 US4000 US Geological Survey 09.02.2020 13.000.00 58188 US4000 US Geological Survey 09.02.2020 13.000.00 58189 VE6150 <t< td=""><td>58182</td><td>SI3900</td><td>Sierra Wave Media</td><td>09/02/2020</td><td></td></t<>	58182	SI3900	Sierra Wave Media	09/02/2020	
S8183 ST3000 995435 999726 Steves Auto & Truck Parts Engine Degresser 09/02/2020 Distribution System Improvm 162.77 14463 S8184 SW6100 SWRCB-DWOCP 09/02/2020 00/02/2020 197.36 S8184 SW6100 SWRCB-DWOCP 09/02/2020 00/02/2020 120.00 S8185 TA1000 Tamarack HOA 09/02/2020 00/02/2020 120.00 S8185 TA1000 Tamarack HOA 09/02/2020 00/01/25-IN 475.00 S8186 TE7000 Tesse Controls, Inc. 1000 100 0071135-IN Emergency Repairs to PLCs at GWTP1 Professional Services 3,251.25 0071135-IN Emergency Repairs to PLCs at GWTP1 Professional Services 3,251.25 1011 Unit 14 HOA Dates 581.00 58188 US4000 US Geological Survey 09/02/2020 3,251.25 1011 Unit 11 HOA Dates 581.86 13,000.00 58189 US4000 US Geological Survey 09/02/2020 13,000.00 58189 US4000 US Geological Survey 09/02/2020		3463-2	August	District Advertising	399.00
995435 999726 Construction Truck Parts Engine Degreaser Distribution System Improven Secondary Clarifier #2 Drive ! 1462.73 34.63 58184 SW6100 SWRCB-DWOCP 09/02/2020 100/02/2020 102/00 58185 TA1000 Tamarack HOA 09/02/2020 120/00 120/00 58185 TA1000 Tamarack HOA 09/02/2020 120/00 475.00 58186 TET7000 Tesso Controls, Inc. 09/02/2020 09/02/2020 100/00 58186 TET7000 Tesso Controls, Inc. 09/02/2020 3251.25 00/1135-1N Emergency Repairs to PLCs at CWTP1 Professional Services 3251.25 00/1135-1N Emergency Repairs to PLCs at CWTP1 Professional Services 3251.25 00/01135-1N Emergency Repairs to PLCs at CWTP1 Professional Services 3251.25 00/01135-1N Emergency Repairs to PLCs at CWTP1 Professional Services 3251.25 00/01260 58180 0580.00 58187 T14100 Timberline HOA 09/02/2020 13.000.00 58100 58100 58100 58100 580.00 58100 58100				Total for Check Number 58182:	399.00
999226 Fagine Degresser Secondary Clarifier #2 Drive I 34.63 Total for Check Number 58183: 197.36 58184 SW6100 SWRCB-DWOCP 09/02/2020 120.00 Total for Check Number 58184: 120.00 58185 TA1000 Tamarack HOA 09/02/2020 Total for Check Number 58184: 120.00 58185 TA1000 Tamarack HOA 09/02/2020 Total for Check Number 58185: 475.00 071135-IN Emergency Repairs to PLCs at GWTP1 Professional Services 3.251.25 071135-IN Emergency Repairs to PLCs at LMTP Professional Services 3.251.25 58187 T14100 Timberline HOA 09/02/2020 580.00 Total for Check Number 58185: 13.000.00 581.88 13.000.00 58188 TOtal for Check Number 58185: 13.000.00 581.89 58189 T14100 Timberline HOA 09/02/2020 13.000.00 58189 T011 Unit 11 HOA Dass 580.00 58189 T011 S2220-92/120	58183	ST3000	Steves Auto & Truck Parts	09/02/2020	
Total for Check Number 58183: 197.36 58184 SW6100 SWRCB-DWOCP 09/02/2020 120.00 MBusby M. Busby D2 Cert. Renewal 120.00 58185 TA1000 Tamarack HOA 09/02/2020 120.00 58185 TA1000 Tamarack HOA 09/02/2020 475.00 58186 TE7000 Tesco Controls, Inc. 09/02/2020 90/02/2020 0071135-IN Emergency Repairs to PLCs at GWTP1 Professional Services 3,251.25 58187 T0410 Timberline HOA 09/02/2020 80.00 58187 T04100 Timberline HOA 09/02/2020 80.00 58188 US4000 US Geological Survey 09/02/2020 Well Montoring 13,000.00 58188 US4000 US Geological Survey 09/02/2020 Well Montoring 13,000.00 58189 VE6150 Verizon Wireless 09/02/2020 Pad and District Cell Phone F 79.99 9861210711 8/22/20 - 9/21/20 iPad and District Cell Phone F 79.43 79.43 <tr< td=""><td></td><td>995435</td><td>Construction Truck Parts</td><td>Distribution System Improvm</td><td>162.73</td></tr<>		995435	Construction Truck Parts	Distribution System Improvm	162.73
S8184 SW6100 MBusby SWRCB-DWOCP M. Busby 09/02/2020 D2 Cert. Reneval 120.00 58185 TA1000 TU140 Tamarack HOA Unit 140 09/02/2020 HOA Dues 475.00 58185 TA1000 TU140 Tamarack HOA Unit 140 09/02/2020 HOA Dues 475.00 58186 TE7000 0071135-IN 0071135-IN Emergency Repairs to PLCs at UMTP Professional Services 3,251.25 3,251.25 0071135-IN Emergency Repairs to PLCs at LMTP 09/02/2020 Professional Services 3,251.25 3,251.25 58187 T14100 Timberline HOA Unit 11 09/02/2020 HOA Dues 580.00 58188 US4000 US Geological Survey 99831477 9/02/2020 4/1/20 - 6/30/20 90/02/2020 Well Monitoring 13,000.00 58189 VE6150 Verizon Wireless 9961210711 09/02/2020 RP4d and District Cell Phone F 79.98 99.98 99.9120711 13,000.00 58189 VE6150 Verizon Wireless 99.912/0711 09/02/2020 RP4d and District Cell Phone F 79.98 99.98 99.9120711 79.98 99.9120711 13,000.00 58189 VE6150 Verizon Wireless 99.912/0711 09/02/2020 RP4d and District Cell Phone F 79.98 99.9120711 98.92200 - 9212/20 IP4d and District Cell Phone F <		999726	Engine Degreaser	Secondary Clarifier #2 Drive	34.63
MBusby M. Busby D2 Cert. Renewal 120.00 Total for Check Number 58184: 120.00 58185 TA1000 Tamarack HOA 09/02/2020 475.00 58185 TA1000 Tamarack HOA 09/02/2020 475.00 58186 TE7000 Tesco Controls, Inc. 09/02/2020 20 0071135-1N Emergency Repairs to PLCs at GWTP1 Professional Services 3.251.25 0071135-1N Emergency Repairs to PLCs at IMTP Professional Services 3.251.25 58187 T14100 Timberline HOA 09/02/2020 580.00 7011 Unit 11 HOA Dues 580.00 580.00 58188 US4000 US Geological Survey 09/02/2020 Weil Monitoring 13,000.00 58188 US40101 Verizon Wireless 09/02/2020 Pad and Distric Cell Phone F 79.98 9861210711 Ne2/220 - 9/21/20 Pad and Distric Cell Phone F 13,000.00 13,000.00 58189 VE6150 Verizon Wireless 09/02/2020 Pad and Distric Cell Phone F 79.98				Total for Check Number 58183:	197.36
Total for Check Number 58184: 120.00 58185 TA1000 Tamarack HOA 09/02/2020 TU140 Unit 140 HOA Dues 475.00 58186 TE7000 Tesco Controls, Inc. 09/02/2020 0071135-IN Emergency Repairs to PLCs at GWTP1 Professional Services 3.251.25 0071135-IN Emergency Repairs to PLCs at LMTP Professional Services 3.251.25 58187 T14100 Timberline HOA 09/02/2020 580.00 58187 T4100 Timberline HOA 09/02/2020 580.00 58188 US4000 US Geological Survey 09/02/2020 80.00 58188 US4000 US Geological Survey 09/02/2020 13.000.00 58189 VE6150 Verizon Wireless 09/02/2020 13.000.00 58189 VE6150 Verizon Wireless 09/02/2020 19.04 and District Cell Phone F 79.98 9861210711 8/22/20 - 9/21/20 IPad and District Cell Phone F 71.70 96.6120711 8/22/20 - 9/21/20 IPad and District Cell Phone F 69.64 <td>58184</td> <td>SW6100</td> <td>SWRCB-DWOCP</td> <td>09/02/2020</td> <td></td>	58184	SW6100	SWRCB-DWOCP	09/02/2020	
\$\$185 TA1000 TU140 Tamarack HOA Unit 140 09/02/2020 HOA Dues 475.00 \$\$186 TE7000 0071135-IN Tesco Controls, Inc. 0071135-IN 09/02/2020 Emergency Repairs to PLCs at GWTP1 Emergency Repairs to PLCs at GWTP1 09/02/2020 Professional Services 3,251.25 3,251.25 \$\$187 T14100 TU11 Timberline HOA Unit 11 09/02/2020 HOA Dues 580.00 \$\$188 US4000 99/02/2020 09/02/2020 Weil Monitoring 580.00 \$\$188 US4000 90/02/2020 US Geological Survey 90/02/2020 09/02/2020 Weil Monitoring 13,000.00 \$\$8189 VE6150 Verizon Wireless 09/02/2020 13,000.00 \$\$8189 VE6150 Verizon Wireless 09/02/2020 \$\$981210711 8/2220-9/21/20 19d and District Cell Phone F 79.98 \$\$8189 VE6150 Verizon Wireless 09/02/2020 \$\$981210711 8/2220-9/21/20 19d and District Cell Phone F 71.70 \$\$9861210711 8/2220-9/21/20 19d and District Cell Phone F 71.70 \$\$9861210711 8/2220-9/21/20 19d and District Cell Phone F 71.70 \$\$9861210711 8/2220-9/21/20 19d and District Cell Phone F 71.70 <td></td> <td>MBusby</td> <td>M. Busby</td> <td>D2 Cert. Renewal</td> <td>120.00</td>		MBusby	M. Busby	D2 Cert. Renewal	120.00
TU140 Unit 140 HOA Dues 475.00 58186 TE7000 Tesco Controls, Inc. 09/02/2020 90/02/2020 0071135-1N Emergency Repairs to PLCs at GWTP1 Professional Services 3,251,25 0071135-1N Emergency Repairs to PLCs at LMTP Professional Services 3,251,25 58187 T14100 Timberline HOA 09/02/2020 580.00 7U11 Unit 11 HOA Dues 580.00 58188 US4000 US Geological Survey 09/02/2020 90831477 9861210711 82220 - 9/21/20 iPad and District Cell Phone F 79.98 9861210711 82220 - 9/21/20 iPad and District Cell Phone F 71.70 9861210711 82220 - 9/21/20 iPad and District Cell Phone F 71.70 9861210711 82220 - 9/21/20 iPad and District Cell Phone F 71.70 9861210711 82220 - 9/21/20 iPad and District Cell Phone F 71.70 9861210711 82220 - 9/21/20 iPad and District Cell Phone F 71.70 9861210711 82220 - 9/21/20 iPad and District Cell Phon				Total for Check Number 58184:	120.00
Total for Check Number 58185: 475.00 58186 TE7000 Tesco Controls, Inc. 09/02/2020 3.251.25 0071135-IN Emergency Repairs to PLCs at GWTP1 Professional Services 3.251.25 0071135-IN Emergency Repairs to PLCs at LMTP Professional Services 3.251.25 58187 TH100 Timberline HOA 09/02/2020 6,502.50 58187 TH100 Timberline HOA 09/02/2020 580.00 Total for Check Number 58187: 580.00 580.00 58188 US4000 US Geological Survey 09/02/2020 13,000.00 58188 US4001 US Geological Survey 09/02/2020 13,000.00 58189 VE6150 Verizon Wireless 09/02/2020 13,000.00 58189 VE6150 Verizon Wireless 09/02/2020 14 and District Cell Phone F 79.98 9861210711 8/2220 - 9/21/20 iPad and District Cell Phone F 71.70 9861210711 8/2220 - 9/21/20 iPad and District Cell Phone F 71.70 9861210711 8/2220 - 9/21/20 iPad and District	58185				
58186 TE7000 071135-IN 0071135-IN Tesco Controls, Inc. Emergency Repairs to PLCs at GWTP1 Emergency Repairs to PLCs at LMTP 09/02/2020 Professional Services 3,251.25 58187 T14100 Timberline HOA 09/02/2020 6,502.50 58187 T14100 Timberline HOA 09/02/2020 580.00 58188 US4000 US Geological Survey 09/02/2020 580.00 58188 US4000 US Geological Survey 09/02/2020 Well Monitoring 13,000.00 58189 VE6150 Verizon Wireless 09/02/2020 iPad and District Cell Phone F 79,98 9861210711 8/22/20 - 9/21/20 iPad and District Cell Phone F 71,70 9861210711 8/22/20 - 9/21/20 iPad and District Cell Phone F 71,70 9861210711 8/22/20 - 9/21/20 iPad and District Cell Phone F 15,42 9861210711 8/22/20 - 9/21/20 iPad and District Cell Phone F 15,42 9861210711 8/22/20 - 9/21/20 iPad and District Cell Phone F 15,42 9861210711 8/22/20 - 9/21/20 iPad and District Cell Phone F 15,42 <tr< td=""><td></td><td>TU140</td><td>Unit 140</td><td>HOA Dues</td><td>475.00</td></tr<>		TU140	Unit 140	HOA Dues	475.00
0071135-IN 0071135-IN Emergency Repairs to PLCs at GWTP1 Emergency Repairs to PLCs at LMTP Professional Services 3,251,25 3,251,25 58187 T14100 Timberline HOA 09/02/2020 6,502,50 58187 T14100 Timberline HOA 09/02/2020 580,00 58188 US4000 US Geological Survey 09/02/2020 580,00 58188 US4000 US Geological Survey 09/02/2020 13,000,00 58189 VE6150 Verizon Wireless 09/02/2020 13,000,00 58189 VE6150 Verizon Wireless 09/02/2020 19ad and District Cell Phone F 79.98 9861210711 8/22/20 - 9/21/20 iPad and District Cell Phone F 15.42 9861210711 8/22/20 - 9/21/20 iPad and District Cell Phone F 15.42 9861210711 8/22/20 - 9/21/20 iPad and District Cell Phone F 15.42 9861210711 8/22/20 - 9/21/20 iPad and District Cell Phone F 15.42 9861210711 8/22/20 - 9/21/20 iPad and District Cell Phone F 15.42 9861210711 8/22/20 - 9/21/20 iPad and District Cell Phone F 15.42				Total for Check Number 58185:	475.00
0071135-IN Emergency Repairs to PLCs at LMTP Professional Services 3,251.25 58187 T14100 Timberline HOA 09/02/2020 6,502.50 58187 T14100 Timberline HOA 09/02/2020 580.00 7011 Unit 11 HOA Dues 580.00 58188 US4000 US Geological Survey 09/02/2020 7000000 7011 8/2020-9/21/20 Well Monitoring 13,000.00 7011 8/22/20-9/21/20 Well Monitoring 13,000.00 7011 8/22/20-9/21/20 Pad and District Cell Phone F 79.98 9861210711 8/22/20-9/21/20 iPad and District Cell Phone F 71.70 9861210711 8/22/20-9/21/20 iPad and District Cell Phone F 71.70 9861210711 8/22/20-9/21/20 iPad and District Cell Phone F 71.70 9861210711 8/22/20-9/21/20 iPad and District Cell Phone F 71.70 9861210711 8/22/20-9/21/20 iPad and District Cell Phone F 71.70 9861210711 8/22/20-9/21/20 iPad and District Cell Phone F 71.70	58186	TE7000	Tesco Controls, Inc.	09/02/2020	
Total for Check Number 58186: 6,502.50 58187 TI4100 Timberline HOA 09/02/2020 580.00 TU11 Unit 11 HOA Dues 580.00 Total for Check Number 58187: 580.00 58188 US4000 US Geological Survey 09/02/2020 90831477 4/1/20 - 6/30/20 Well Monitoring 13,000.00 58188 US4000 US Geological Survey 09/02/2020 13,000.00 58189 VE6150 Verizon Wireless 09/02/2020 13,000.00 9861210711 822/20 - 9/21/20 iPad and District Cell Phone F 79.98 9861210711 822/20 - 9/21/20 iPad and District Cell Phone F 15.42 9861210711 8/22/20 - 9/21/20 iPad and District Cell Phone F 15.42 9861210711 8/22/20 - 9/21/20 iPad and District Cell Phone F 15.42 9861210711 8/22/20 - 9/21/20 iPad and District Cell Phone F 15.42 9861210711 8/22/20 - 9/21/20 iPad and District Cell Phone F 15.42 9861210711 8/22/20 - 9/21/20 iPad and Di		0071135-IN		Professional Services	3,251.25
58187 Tl4100 TU11 Timberline HOA Unit 11 09/02/2020 HOA Dues 580.00 58188 US4000 90831477 US Geological Survey 4/1/20 - 6/30/20 09/02/2020 Well Monitoring 13,000.00 58188 US4000 90831477 US Geological Survey 4/1/20 - 6/30/20 09/02/2020 Well Monitoring 13,000.00 58189 VE6150 Verizon Wireless 09/02/2020 13,000.00 58189 VE6150 Verizon Wireless 09/02/2020 19/04 and District Cell Phone F 79.98 9861210711 8/22/20 - 9/21/20 iPad and District Cell Phone F 79.98 15/42 9861210711 8/22/20 - 9/21/20 iPad and District Cell Phone F 15/42 9861210711 8/22/20 - 9/21/20 iPad and District Cell Phone F 15/42 9861210711 8/22/20 - 9/21/20 iPad and District Cell Phone F 15/42 9861210711 8/22/20 - 9/21/20 iPad and District Cell Phone F 15/42 9861210711 8/22/20 - 9/21/20 iPad and District Cell Phone F 15/42 9861210711 8/22/20 - 9/21/20 iPad and District Cell Phone F 15/42		0071135-IN	Emergency Repairs to PLCs at LMTP	Professional Services	3,251.25
TU11 Unit 11 HOA Dues 580.00 Total for Check Number 58187: 580.00 58188 US4000 US Geological Survey 09/02/2020 90831477 4/1/20 - 6/30/20 Well Monitoring 13,000.00 Total for Check Number 58188: 13,000.00 Total for Check Number 58188: 13,000.00 58189 VE6150 Verizon Wireless 09/02/2020 9861210711 8/22/20 - 9/21/20 iPad and District Cell Phone F 79.98 9861210711 8/22/20 - 9/21/20 iPad and District Cell Phone F 15.42 9861210711 8/22/20 - 9/21/20 iPad and District Cell Phone F 15.42 9861210711 8/22/20 - 9/21/20 iPad and District Cell Phone F 15.42 9861210711 8/22/20 - 9/21/20 iPad and District Cell Phone F 15.42 9861210711 8/22/20 - 9/21/20 iPad and District Cell Phone F 15.42 9861210711 8/22/20 - 9/21/20 iPad and District Cell Phone F 15.42 9861210711 8/22/20 - 9/21/20 iPad and District Cell Phone F 15.42 9861210711 8/22/20 - 9/21/20 iPad and District Cell Phone F 15.42				Total for Check Number 58186:	6,502.50
Total for Check Number 58187: 580.00 58188 US Geological Survey 90831477 09/02/2020 4/1/20 - 6/30/20 09/02/2020 Well Monitoring 13,000.00 58189 VE6150 Verizon Wireless 09/02/2020 13,000.00 58189 VE6150 Verizon Wireless 09/02/2020 19ad and District Cell Phone F 79.98 9861210711 8/22/20 - 9/21/20 iPad and District Cell Phone F 438.45 9861210711 8/22/20 - 9/21/20 iPad and District Cell Phone F 15.42 9861210711 8/22/20 - 9/21/20 iPad and District Cell Phone F 15.42 15.42 9861210711 8/22/20 - 9/21/20 iPad and District Cell Phone F 15.42 9861210711 8/22/20 - 9/21/20 iPad and District Cell Phone F 15.42 9861210711 8/22/20 - 9/21/20 iPad and District Cell Phone F 15.42 9861210711 8/22/20 - 9/21/20 iPad and District Cell Phone F 15.42 9861210711 8/22/20 - 9/21/20 iPad and District Cell Phone F 15.42 9861210711 8/22/20 - 9/21/20 iPad and District Cell Phone F 15.42	58187				
58188 US4000 90831477 US Geological Survey 4/1/20 - 6/30/20 09/02/2020 Well Monitoring 13,000.00 Total for Check Number 58188: 13,000.00 58189 VE6150 Verizon Wireless 09/02/2020 9861210711 8/22/20 - 9/21/20 iPad and District Cell Phone F 79.98 9861210711 New Phones - M. Busby and Backup On-Call iPad and District Cell Phone F 438.45 9861210711 8/22/20 - 9/21/20 iPad and District Cell Phone F 71.70 9861210711 8/22/20 - 9/21/20 iPad and District Cell Phone F 71.70 9861210711 8/22/20 - 9/21/20 iPad and District Cell Phone F 71.70 9861210711 8/22/20 - 9/21/20 iPad and District Cell Phone F 49.51 9861210711 8/22/20 - 9/21/20 iPad and District Cell Phone F 49.51 9861210711 8/22/20 - 9/21/20 iPad and District Cell Phone F 49.51 9861210711 8/22/20 - 9/21/20 iPad and District Cell Phone F 49.51 9861210711 8/22/20 - 9/21/20 iPad and District Cell Phone F 15.42 9861210711 8/22/20 - 9/21/20 </td <td></td> <td>TU11</td> <td>Unit 11</td> <td>HOA Dues</td> <td>580.00</td>		TU11	Unit 11	HOA Dues	580.00
90831477 4/1/20 - 6/30/20 Well Monitoring 13,000.00 Total for Check Number 58188: 13,000.00 58189 VE6150 Verizon Wireless 09/02/2020 9861210711 8/22/20 - 9/21/20 iPad and District Cell Phone F 79.98 9861210711 8/22/20 - 9/21/20 iPad and District Cell Phone F 71.70 9861210711 8/22/20 - 9/21/20 iPad and District Cell Phone F 71.70 9861210711 8/22/20 - 9/21/20 iPad and District Cell Phone F 71.70 9861210711 8/22/20 - 9/21/20 iPad and District Cell Phone F 71.70 9861210711 8/22/20 - 9/21/20 iPad and District Cell Phone F 71.70 9861210711 8/22/20 - 9/21/20 iPad and District Cell Phone F 71.70 9861210711 8/22/20 - 9/21/20 iPad and District Cell Phone F 39.71 9861210711 8/22/20 - 9/21/20 iPad and District Cell Phone F 39.71 9861210711 8/22/20 - 9/21/20 iPad and District Cell Phone F 39.71 9861210711 8/22/20 - 9/21/20 iPad and District Cell Phone F 35.57				Total for Check Number 58187:	580.00
Total for Check Number 58188: 13,000.00 58189 VE6150 Verizon Wireless 09/02/2020 9861210711 8/22/20 - 9/21/20 iPad and District Cell Phone F 79.98 9861210711 New Phones - M. Busby and Backup On-Call iPad and District Cell Phone F 438.45 9861210711 8/22/20 - 9/21/20 iPad and District Cell Phone F 15.42 9861210711 8/22/20 - 9/21/20 iPad and District Cell Phone F 15.42 9861210711 8/22/20 - 9/21/20 iPad and District Cell Phone F 15.42 9861210711 8/22/20 - 9/21/20 iPad and District Cell Phone F 15.42 9861210711 8/22/20 - 9/21/20 iPad and District Cell Phone F 15.42 9861210711 8/22/20 - 9/21/20 iPad and District Cell Phone F 15.42 9861210711 8/22/20 - 9/21/20 iPad and District Cell Phone F 15.42 9861210711 8/22/20 - 9/21/20 iPad and District Cell Phone F 15.42 9861210711 8/22/20 - 9/21/20 iPad and District Cell Phone F 15.42 9861210711 8/22/20 - 9/21/20 iPad and District Cell Phone F </td <td>58188</td> <td>US4000</td> <td>US Geological Survey</td> <td>09/02/2020</td> <td></td>	58188	US4000	US Geological Survey	09/02/2020	
58189 VE6150 Verizon Wireless 09/02/2020 9861210711 8/22/20 - 9/21/20 iPad and District Cell Phone F 79.98 9861210711 New Phones - M. Busby and Backup On-Call iPad and District Cell Phone F 438.45 9861210711 8/22/20 - 9/21/20 iPad and District Cell Phone F 15.42 9861210711 8/22/20 - 9/21/20 iPad and District Cell Phone F 71.70 9861210711 8/22/20 - 9/21/20 iPad and District Cell Phone F 69.64 9861210711 8/22/20 - 9/21/20 iPad and District Cell Phone F 69.64 9861210711 8/22/20 - 9/21/20 iPad and District Cell Phone F 15.42 9861210711 8/22/20 - 9/21/20 iPad and District Cell Phone F 15.42 9861210711 8/22/20 - 9/21/20 iPad and District Cell Phone F 39.11 9861210711 8/22/20 - 9/21/20 iPad and District Cell Phone F 39.11 9861210711 8/22/20 - 9/21/20 iPad and District Cell Phone F 39.11 9861210711 8/22/20 - 9/21/20 iPad and District Cell Phone F 55.57 9861210711 8/22/20		90831477	4/1/20 - 6/30/20	Well Monitoring	13,000.00
9861210711 8/22/20 - 9/21/20 iPad and District Cell Phone F 79.98 9861210711 New Phones - M. Busby and Backup On-Call iPad and District Cell Phone F 438.45 9861210711 8/22/20 - 9/21/20 iPad and District Cell Phone F 15.42 9861210711 8/22/20 - 9/21/20 iPad and District Cell Phone F 71.70 9861210711 8/22/20 - 9/21/20 iPad and District Cell Phone F 69.64 9861210711 8/22/20 - 9/21/20 iPad and District Cell Phone F 69.64 9861210711 8/22/20 - 9/21/20 iPad and District Cell Phone F 69.64 9861210711 8/22/20 - 9/21/20 iPad and District Cell Phone F 15.42 9861210711 8/22/20 - 9/21/20 iPad and District Cell Phone F 49.37 9861210711 8/22/20 - 9/21/20 iPad and District Cell Phone F 39.11 9861210711 8/22/20 - 9/21/20 iPad and District Cell Phone F 39.11 9861210711 8/22/20 - 9/21/20 iPad and District Cell Phone F 55.57 9861210711 8/22/20 - 9/21/20 iPad and District Cell Phone F 15.42 9861210711 8/22/20 - 9/21/20 iPad and District Cell Phone F 1				Total for Check Number 58188:	13,000.00
9861210711 New Phones - M. Busby and Backup On-Call iPad and District Cell Phone F 438.45 9861210711 8/22/20 - 9/21/20 iPad and District Cell Phone F 15.42 9861210711 8/22/20 - 9/21/20 iPad and District Cell Phone F 71.70 9861210711 8/22/20 - 9/21/20 iPad and District Cell Phone F 69.64 9861210711 8/22/20 - 9/21/20 iPad and District Cell Phone F 69.64 9861210711 8/22/20 - 9/21/20 iPad and District Cell Phone F 15.42 9861210711 8/22/20 - 9/21/20 iPad and District Cell Phone F 15.42 9861210711 8/22/20 - 9/21/20 iPad and District Cell Phone F 15.42 9861210711 8/22/20 - 9/21/20 iPad and District Cell Phone F 39.11 9861210711 8/22/20 - 9/21/20 iPad and District Cell Phone F 15.42 9861210711 8/22/20 - 9/21/20 iPad and District Cell Phone F 15.42 9861210711 8/22/20 - 9/21/20 iPad and District Cell Phone F 15.42 9861210711 8/22/20 - 9/21/20 iPad and District Cell Phone F 15.42 9861210711 8/22/20 - 9/21/20 iPad and District Cell Phone F 1	58189	VE6150	Verizon Wireless		
9861210711 8/22/20 - 9/21/20 iPad and District Cell Phone F 15.42 9861210711 8/22/20 - 9/21/20 iPad and District Cell Phone F 71.70 9861210711 8/22/20 - 9/21/20 iPad and District Cell Phone F 69.64 9861210711 8/22/20 - 9/21/20 iPad and District Cell Phone F 69.64 9861210711 8/22/20 - 9/21/20 iPad and District Cell Phone F 15.42 9861210711 8/22/20 - 9/21/20 iPad and District Cell Phone F 49.37 9861210711 8/22/20 - 9/21/20 iPad and District Cell Phone F 39.11 9861210711 8/22/20 - 9/21/20 iPad and District Cell Phone F 39.11 9861210711 8/22/20 - 9/21/20 iPad and District Cell Phone F 39.11 9861210711 8/22/20 - 9/21/20 iPad and District Cell Phone F 15.42 9861210711 8/22/20 - 9/21/20 iPad and District Cell Phone F 15.42 9861210711 8/22/20 - 9/21/20 iPad and District Cell Phone F 15.42 9861210711 8/22/20 - 9/21/20 iPad and District Cell Phone F 15.42 Total for Check Number 58189: 865.50 58190 VW6000					
9861210711 8/22/20 - 9/21/20 iPad and District Cell Phone F 71.70 9861210711 8/22/20 - 9/21/20 iPad and District Cell Phone F 69.64 9861210711 8/22/20 - 9/21/20 iPad and District Cell Phone F 15.42 9861210711 8/22/20 - 9/21/20 iPad and District Cell Phone F 49.37 9861210711 8/22/20 - 9/21/20 iPad and District Cell Phone F 49.37 9861210711 8/22/20 - 9/21/20 iPad and District Cell Phone F 39.11 9861210711 8/22/20 - 9/21/20 iPad and District Cell Phone F 39.11 9861210711 8/22/20 - 9/21/20 iPad and District Cell Phone F 15.42 9861210711 8/22/20 - 9/21/20 iPad and District Cell Phone F 15.42 9861210711 8/22/20 - 9/21/20 iPad and District Cell Phone F 15.42 9861210711 8/22/20 - 9/21/20 iPad and District Cell Phone F 15.42 9861210711 8/22/20 - 9/21/20 iPad and District Cell Phone F 15.42 9861210711 8/22/20 - 9/21/20 iPad and District Cell Phone F 15.42 58190 VW6000 VWR International 09/02/2020 409.42 <t< td=""><td></td><td></td><td>2 1</td><td></td><td></td></t<>			2 1		
9861210711 8/22/20 - 9/21/20 iPad and District Cell Phone F 69.64 9861210711 8/22/20 - 9/21/20 iPad and District Cell Phone F 15.42 9861210711 8/22/20 - 9/21/20 iPad and District Cell Phone F 49.37 9861210711 8/22/20 - 9/21/20 iPad and District Cell Phone F 39.11 9861210711 8/22/20 - 9/21/20 iPad and District Cell Phone F 39.11 9861210711 8/22/20 - 9/21/20 iPad and District Cell Phone F 39.11 9861210711 8/22/20 - 9/21/20 iPad and District Cell Phone F 15.42 9861210711 8/22/20 - 9/21/20 iPad and District Cell Phone F 15.42 9861210711 8/22/20 - 9/21/20 iPad and District Cell Phone F 15.42 9861210711 8/22/20 - 9/21/20 iPad and District Cell Phone F 15.42 9861210711 8/22/20 - 9/21/20 iPad and District Cell Phone F 15.42 9861210711 8/22/20 - 9/21/20 iPad and District Cell Phone F 15.42 9861210711 8/22/20 - 9/21/20 iPad and District Cell Phone F 15.42 58190 VW6000 VWR International 09/02/2020 409.42 <t< td=""><td></td><td></td><td></td><td></td><td></td></t<>					
9861210711 8/22/20 - 9/21/20 iPad and District Cell Phone F 15.42 9861210711 8/22/20 - 9/21/20 iPad and District Cell Phone F 49.37 9861210711 8/22/20 - 9/21/20 iPad and District Cell Phone F 39.11 9861210711 8/22/20 - 9/21/20 iPad and District Cell Phone F 39.11 9861210711 8/22/20 - 9/21/20 iPad and District Cell Phone F 15.42 9861210711 8/22/20 - 9/21/20 iPad and District Cell Phone F 55.57 9861210711 8/22/20 - 9/21/20 iPad and District Cell Phone F 55.57 9861210711 8/22/20 - 9/21/20 iPad and District Cell Phone F 15.42 9861210711 8/22/20 - 9/21/20 iPad and District Cell Phone F 15.42 9861210711 8/22/20 - 9/21/20 iPad and District Cell Phone F 15.42 Total for Check Number 58189: 865.50 58190 VW6000 VWR International 09/02/2020 409.42 8801932031 Lab Supplies Lab Supplies 409.42 8801932032 Lab Supplies Lab Supplies 419.58					
9861210711 8/22/20 - 9/21/20 iPad and District Cell Phone F 49.37 9861210711 8/22/20 - 9/21/20 iPad and District Cell Phone F 39.11 9861210711 8/22/20 - 9/21/20 iPad and District Cell Phone F 15.42 9861210711 8/22/20 - 9/21/20 iPad and District Cell Phone F 15.42 9861210711 8/22/20 - 9/21/20 iPad and District Cell Phone F 55.57 9861210711 8/22/20 - 9/21/20 iPad and District Cell Phone F 15.42 9861210711 8/22/20 - 9/21/20 iPad and District Cell Phone F 15.42 9861210711 8/22/20 - 9/21/20 iPad and District Cell Phone F 15.42 58190 VW6000 VWR International 09/02/2020 8801932031 Lab Supplies 409.42 8801932031 Lab Supplies Lab Supplies 419.58 419.58					
9861210711 8/22/20 - 9/21/20 iPad and District Cell Phone F 39.11 9861210711 8/22/20 - 9/21/20 iPad and District Cell Phone F 15.42 9861210711 8/22/20 - 9/21/20 iPad and District Cell Phone F 55.57 9861210711 8/22/20 - 9/21/20 iPad and District Cell Phone F 55.57 9861210711 8/22/20 - 9/21/20 iPad and District Cell Phone F 15.42 Total for Check Number 58189: 865.50 58190 VW6000 VWR International 09/02/2020 8801932031 Lab Supplies Lab Supplies 409.42 8801932032 Lab Supplies Lab Supplies 419.58					
9861210711 8/22/20 - 9/21/20 iPad and District Cell Phone F 55.57 9861210711 8/22/20 - 9/21/20 iPad and District Cell Phone F 15.42 Total for Check Number 58189: 58190 VW6000 VWR International 09/02/2020 8801932031 Lab Supplies Lab Supplies 409.42 8801932032 Lab Supplies Lab Supplies 419.58					
9861210711 8/22/20 - 9/21/20 iPad and District Cell Phone F 15.42 Total for Check Number 58189: 865.50 58190 VW6000 VWR International 09/02/2020 8801932031 Lab Supplies Lab Supplies 409.42 8801932032 Lab Supplies 419.58		9861210711	8/22/20 - 9/21/20	iPad and District Cell Phone F	15.42
58190VW6000VWR International09/02/20208801932031Lab SuppliesLab Supplies409.428801932032Lab SuppliesLab Supplies419.58		9861210711	8/22/20 - 9/21/20	iPad and District Cell Phone F	55.57
58190 VW6000 VWR International 09/02/2020 8801932031 Lab Supplies Lab Supplies 409.42 8801932032 Lab Supplies Lab Supplies 419.58		9861210711	8/22/20 - 9/21/20	iPad and District Cell Phone F	15.42
8801932031Lab SuppliesLab Supplies409.428801932032Lab SuppliesLab Supplies419.58				Total for Check Number 58189:	865.50
8801932032 Lab Supplies Lab Supplies 419.58	58190	VW6000			
Total for Check Number 58190:829.00		8801932032	Lab Supplies	Lab Supplies	419.58
				Total for Check Number 58190:	829.00

Check Amou	Check Date Reference	Vendor Name Description	Vendor No Invoice No	eck No
	09/02/2020	Western Nevada Supply	WE5500	59101
5 710		Adapters, Nipples, Bushings	18456872	58191
5,719.0 1,036.2	Warehouse Inventory Warehouse Inventory	Adapters, Nipples	58460876	
6,755.2	Total for Check Number 58191:			
	09/02/2020	Wildermuth Environmental	WI3800	58192
21,932.	Professional Services - July	Well 32 Construction Oversight	2020284	50172
1,001.	Professional Services - July	CD-VI Expansion	2020285	
1,104.0	Professional Services - July	Laurel Pond Monitoring Well	2020286	
1,124.	Professional Services - July	WDR and MRP Documents	2020287	
25,162.2	Total for Check Number 58192:			
	09/02/2020	MCS Inspection	ZX0009	58193
13,779.8	Tank 6 Rehab	Coating Inspection	1124	50175
13,779.8	Total for Check Number 58193:			
	09/08/2020	Aqua Ben Corporation	AQ6000	58194
7,419.0	Operating Chemicals	1 Pallet 1688 Hydrofloc for Belt Press	41215	
7,419.0	Total for Check Number 58194:			
	09/08/2020	Bishop Ford	BI4000	58195
44,745.4	2020 Ford Transit AWD Van	VIN #1FBAX9CGXLKB11634	25112	
44,745.4	Total for Check Number 58195:			
	09/08/2020	CPS HR Consulting	CP1000	58196
5,210.0	Employee Engagement	Employee Survey Administration	0001329	
5,210.0	Total for Check Number 58196:			
	09/08/2020	Creative Image Embroidery	CR3200	58197
25.3	Staff Uniform	Logo Embroidery	23373	
25.8	Total for Check Number 58197:			
	09/08/2020	Do-It Center	DO4000	58198
29.0	Operating Tools/Equipment	Portable Heater	17258	
29.0	Total for Check Number 58198:			
	09/08/2020	FedEx Freight	FE4100	58199
1,306.9	WWTP Backup Power	Freight Charge for Allied Wire & Cable	5284635613	
1,306.9	Total for Check Number 58199:			
	09/08/2020	Grainger Inc.	GR1000	58200
37.3	Operating Supplies	Paper Towels	9608646817	
37.2	Operating Supplies	Paper Towels	9609038600	
37.3	Operating Supplies	Paper Towels	9609102968	
112.	Total for Check Number 58200:			
	09/08/2020	Granite Construction	GR1500	58201
1,264.0	Distribution System Improver	Construction Materials	1841919	
1,264.0	Total for Check Number 58201:			
	09/08/2020	Horizon California Publications	HO7300	58202
461.4	District Advertising	Job Posting	00070333	

Check Amour	Check Date Reference	Vendor Name Description	Vendor No Invoice No	heck No
461.4	Total for Check Number 58202:			
	09/08/2020	Kadesh & Associates, LLC	KA4000	58203
5,000.0	Professional Services	August	9-20	
5,000.0	Total for Check Number 58203:			
	09/08/2020	Rich Environmental Service	RI2400	58204
570.0	Annual Monitoring Certificati	Annual Monitoring Certification	81791	
1,050.0	3-Year Secondary Containmen	3-Year Secondary Containment Testing	81793	
100.0	Monthly Tank Inspections	Monthly Tank Inspections	82554	
1,720.0	Total for Check Number 58204:			
	09/08/2020	Ronald Conrad	RP1762	58205
200.0	HET Rebate	Meadowridge, #49	HET1	
200.0	Total for Check Number 58205:			
	09/08/2020	Thatcher Company, Inc	TH1000	58206
23,715.7	Operating Chemicals	6 Cylinders of Chlorine	5062373	
-16,087.5	Operating Chemicals	Refund of Cylinder Deposit (6 Empties)	5062374	
7,628.2	Total for Check Number 58206:			
	09/08/2020	USA Blue Book	US1500	58207
769.8	Line/Equipment M & R	Retractable Injection Quill	337489	
769.8	Total for Check Number 58207:			
	09/08/2020	Western Nevada Supply	WE5500	58208
3,131.0	Distribution System Improver	Construction Materials	18466555	
2,098.9 255.7	Line/Equipment M & R	2" Extension (10)	58446961	
255.7 1,708.2	Meter Parts Warehosue Inventory	Snowcreek VII Adapters, Bushings	58448317 58457638	
1,708.2	watchosuc inventory	Adapters, Bushings	38437038	
7,194.0	Total for Check Number 58208:			
	09/08/2020	Wienhoff Drug Testing	WI3000	58209
75.0	DER Training	C. Weibert	92943	
75.0	Total for Check Number 58209:			
	09/16/2020	Amerigas	AM4200	58210
122.8	Propane	Tank Rental - GWTP #1	3111039676	
122.8	Total for Check Number 58210:			
	09/16/2020	Amerigas	AM4202	58211
182.1	Propane	Tank Rental - District Offices	3111039682	
182.1	Total for Check Number 58211:			
	09/16/2020	Amerigas	AM4203	58212
182.1	Propane	Tank Rental - WWTP	3111039688	
182.1	Total for Check Number 58212:			
	09/16/2020	AT&T Mobility	AT7400	58213
150.7	District Cell Phones	7/1/20 - 7/31/20	16748366	
63.5	District Cell Phones	7/1/20 - 7/31/20	16748366	
38.9	District Cell Phones	7/1/20 - 7/31/20	16748366	

heck No	Vendor No Invoice No	Vendor Name Description	Check Date Reference	Check Amount
	16748366	7/1/20 - 7/31/20	District Cell Phones	38.95
	16874948	8/1/20 - 8/31/20	District Cell Phones	30.77
	16874948	8/1/20 - 8/31/20	District Cell Phones	8.55
	16874948	8/1/20 - 8/31/20	District Cell Phones	6.14
	16874948	8/1/20 - 8/31/20	District Cell Phones	6.14
			Total for Check Number 58213:	343.79
58214	BA1000	Babcock Laboratories Inc.	09/16/2020	
	CH02420	Outside Lab Testing	Outside Lab Testing	32.00
	CH02421	Outside Lab Testing	Outside Lab Testing	101.00
	CH02422	Outside Lab Testing	Outside Lab Testing	64.00
	CH02480	Outside Lab Testing	Outside Lab Testing	96.00
	CH02497	Outside Lab Testing	Outside Lab Testing	122.00
	CH02510	Outside Lab Testing	Outside Lab Testing	24.00
	CI00280	Outside Lab Testing	Outside Lab Testing	32.00
	CI00281	Outside Lab Testing	Outside Lab Testing	16.00
	CI00289	Outside Lab Testing	Outside Lab Testing	96.00
	CI00298	Outside Lab Testing	Outside Lab Testing	240.00
	CI00346	Outside Lab Testing	Outside Lab Testing	837.00
	CI00354	Outside Lab Testing	Outside Lab Testing	255.00
	CI00356	Outside Lab Testing	Outside Lab Testing	69.00
	CI00516	Outside Lab Testing	Outside Lab Testing	480.00
	CI00869	Outside Lab Testing	Outside Lab Testing	48.00
	CI00872	Outside Lab Testing	Outside Lab Testing	85.00
			Total for Check Number 58214:	2,597.00
58215	BA7200	Bartkiewicz, Kronick & Shanahan	09/16/2020	
	090420	General	Legal Services - August	4,530.00
	090420	Center Street Well	Legal Services - August	1,180.00
	090420	ERP System Upgrade	Legal Services - August	77.50
	090420	ORMAT	Legal Services - August	155.00
			Total for Check Number 58215:	5,942.50
58216	CA8700	Cavanaugh & Associates P.A.	09/16/2020	
56210	WE.19.006-2	Water Audit Validation	Professional Services	2,500.00
			Total for Check Number 58216:	2,500.00
58217	CR3200	Creative Image Embraidery	09/16/2020	
38217		Creative Image Embroidery		17.24
	23383	Logo Embroidery	Staff Uniform	17.24
			Total for Check Number 58217:	17.24
58218	DE8000	Dewey Pest Control	09/16/2020	
	13718346	September	Pest Control Services	195.00
			Total for Check Number 58218:	195.00
58219	DO4000	Do-It Center	09/16/2020	
	17854	Primer	Primary Clarifier 2 Rehab	49.87
	17949	Primer	Primary Clarifier 2 Rehab	15.97
	18014	Misc. Hardware	Operating Supplies	79.65
			Total for Check Number 58219:	145.49
58220	GR1000	Grainger Inc.	Total for Check Number 58219: 09/16/2020	145.49
58220	GR1000 9641489217	Grainger Inc. LI-ION Battery		145.49 193.82

Check Amoun	Check Date Reference	Vendor Name Description	Vendor No Invoice No	Check No
613.10	Total for Check Number 58220:			
	09/16/2020	Haaker Equipment Company	HA1000	58221
1,558.7	Vehicle M & R	Gum Line	C64602	
1,558.7	Total for Check Number 58221:			
	09/16/2020	Infosend, Inc.	IN4000	58222
419.0	UB eBill Processing	August	177979	
419.00	Total for Check Number 58222:			
	09/16/2020	The Inyo Register	IN8700	58223
230.7	District Advertising	Job Postings	083120	
230.7	Total for Check Number 58223:			
	09/16/2020	Jensen Precast	JE5500	58224
7,511.0	Jensen 557 Meter Vault	Snowcreek VII	K126077	
7,511.0	Total for Check Number 58224:			
	09/16/2020	Kahn Soares & Conway LLP	KA4100	58225
1,645.00	Legal Services	WDR Letter Preparation	66050	
1,645.00	Total for Check Number 58225:			
	09/16/2020	Liebert Cassidy Whitmore	LI4200	58226
2,133.00	Legal Services - August	General	1506318	
2,133.0	Total for Check Number 58226:			
	09/16/2020	Mammoth Disposal	MA3000	58227
1,350.0	Trash Service	August	1028998	
126.0	Recycling Services	August	1029886	
120.00	Recycling Services	August	1030005	
1,596.00	Total for Check Number 58227:			
	09/16/2020	Mammoth Hospital	MA4300	58228
124.20	DMV Physical	T. Nelson	210012656	
124.20	Total for Check Number 58228:			
	09/16/2020	Mono County Public Works	MO6400	58229
21,354.92	Sludge Processing	August	0820	
21,354.92	Total for Check Number 58229:			
	09/16/2020	NTU Technologies, Inc.	NT1000	58230
12,711.8	Operating Chemicals	1500 Gallons 929 Polymer	11256	
12,711.8	Total for Check Number 58230:			
	09/16/2020	PDM Steel Service Centers, Inc.	PD5000	58231
926.64	Timber Ridge Pump Station R	16 1/2" Meter Lids	427466-01	
926.6	Total for Check Number 58231:			
	09/16/2020	Pitney Bowes Global	PI8500	58232
176.92	Postage Meter Lease	6/30/20 - 9/29/20	3104162582	

Check Amour	Check Date Reference	Vendor Name Description	Vendor No Invoice No	Check No
	Kettenee	Description		
176.9	Total for Check Number 58232:			
	09/16/2020	ACWA - Joint Powers Ins Authority	PR*ACHBA	58233
680.7	Board Health Insurance Premi	Board Dental Insurance Premium	8-20-20	
42.4	Board Health Insurance Premi	Board Life Insurance Premium	8-20-20	
9,741.7	Board Health Insurance Premi	Board Medical Insurance Premium	8-20-20	
1,243.7	Staff Health Insurance Premiu	Staff Dental Insurance Premium	9-2-20	
1,437.1	Staff Health Insurance Premiu	Staff Dental Insurance Premium	9-2-20	
65.9	Staff Health Insurance Premiu	Staff Dental Insurance Premium	9-2-20	
189.6	Staff Health Insurance Premiu	Staff Dental Insurance Premium	9-2-20	
1,186.2	Staff Health Insurance Premiu	Staff Dental Insurance Premium	9-2-20	
739.5	Staff Health Insurance Premiu	Staff Life Insurance Premium	9-2-20	
568.1	Staff Health Insurance Premiu	Staff Life Insurance Premium	9-2-20	
12.5	Staff Health Insurance Premiu	Staff Life Insurance Premium	9-2-20	
70.3	Staff Health Insurance Premiu	Staff Life Insurance Premium	9-2-20	
379.0	Staff Health Insurance Premiu	Staff Life Insurance Premium	9-2-20	
19,410.6	Staff Health Insurance Premiu	Staff Medical Insurance Premium	9-2-20	
21,248.4	Staff Health Insurance Premiu	Staff Medical Insurance Premium	9-2-20	
940.6	Staff Health Insurance Premiu	Staff Medical Insurance Premium	9-2-20	
2,876.0	Staff Health Insurance Premiu	Staff Medical Insurance Premium	9-2-20	
17,183.7	Staff Health Insurance Premiu	Staff Medical Insurance Premium	9-2-20	
717.4	Staff Health Insurance Premiu	Adjustment	9-2-20	
78,734.3	Total for Check Number 58233:			
	09/16/2020	Franchise Tax Board	PR*FTB	58234
100.0	Case #550198169	Garnishment	9-16-20	
100.0	Total for Check Number 58234:			
	09/16/2020	Snowcreek Athletic Club	PR*SNWCK	58235
40.0	Snowcreek Dues	Snowcreek Dues	9-16-20	
40.0	Snowcreek Dues	Snowcreek Dues	9-16-20	
80.0	Total for Check Number 58235:			
	ngs 1 09/16/2020	Simpson Sandblasting & Special Coa	SI5500	58236
153,913.3	Tank 6 Rehab	August	2709	
153,913.3	Total for Check Number 58236:			
	09/16/2020	Teaman Ramirez & Smith, Inc.	TE1000	58237
20,878.0	Professional Services	FY20 Finance Audit	98441	50257
20,878.0	Total for Check Number 58237:			
80.3	09/16/2020 Wireless Service for Meter Da	Verizon Wireless 8/4/20 - 9/3/20	VE6151 9862054498	58238
80.3	Total for Check Number 58238:			
	09/16/2020	VWR International	VW6000	58239
117.6	Lab Supplies	Lab Supplies	8802006580	
51.3	Lab Supplies	Lab Supplies	8802110388	
168.9	Total for Check Number 58239:			
	09/16/2020	Western Nevada Supply	WE5500	58240
259	Distribution System Improver	Stiffeners (100)	18466555-1	
258.6				
258.0 823.2	Distribution System Improver	Gaskets (100)	58419769	

Check Amour	Check Date Reference	Vendor Name Description	Vendor No Invoice No	Check No
92.2		Meter Idler (6)		
-568.9	Warehouse Inventory Warehouse Inventory	Refund for Returned Merchandise	58472501 cm57971689/1	
1,374.7	Total for Check Number 58240:			
	09/22/2020	Advanced Stainless & Alloys Inc.	AD8000	58241
1,249.9	Sludge Dewatering & Convey	2.5" x 2.5" x .120" Stainless Square Tubing	200483	
525.8	Sludge Dewatering & Convey	4" x 3/8" Stainless Flat Bar	200483	
1,775.7	Total for Check Number 58241:			
	09/22/2020	American Business Machines Co.	AM3000	58242
38.8	Ops Printer/Copier Maint. Ag	9/24/20 - 10/23/20	530867	
38.8	Total for Check Number 58242:			
	09/22/2020	Ayala Engineering Inc.	AY1000	58243
69,940.0	Sewer Line Rehab FY21	Manhole Rehab	1292	
69,940.0	Total for Check Number 58243:			
	09/22/2020	California Broadband Cooperative	CB1000	58244
840.0	District Internet Service	September	94000120208	
840.0	Total for Check Number 58244:			
	09/22/2020	Chuck Villar Construction	CH9000	58245
267.3	Distribution System Improver	Construction Hauling	18975	
130.0	Distribution System Improver	Excavator Relocation	18976	
397.3	Total for Check Number 58245:			
	09/22/2020	Do-It Center	DO4000	58246
67.7	Distribution System Improver	Landscaping	16146	
20.9	West Lake Mary Lift Station I	Misc. HW	17211	
16.1	Operating Supplies	Misc. Hardware	18454	
79.2	West Lake Mary Lift Station I	Misc. HW and Saw Blades	18602	
184.0	Total for Check Number 58246:			
	09/22/2020	Ferguson Enterprises Inc. 1423	FE6300	58247
14,104.4	6" Protectus T-10 Water Mete	Snowcreek VII	1568975	
14,104.4	Total for Check Number 58247:			
	09/22/2020	Grainger Inc.	GR1000	58248
122.3	Operating Supplies	Hand Sanitizer	9627660575	
76.6	Warehouse Inventory	Marking Paint	9642309497	
63.5	Operating Supplies	Mounting Tape and Auto Interior Cleaner	9646931643	
162.4	Operating Supplies	Coated Gloves	9648230473	
209.6	COVID-19 Temp. Check Stati	Infrared Thermometers (2)	9649665636	
192.4	Operating Supplies	N95 Masks	9654506345	
826.9	Total for Check Number 58248:			
	09/22/2020	Granite Construction	GR1500	58249
413.9	Distribution System Improver	Construction Material	1874544	
220.2	Distribution System Improver	Construction Material	1880463	
634.1	Total for Check Number 58249:			

Check Amour	Check Date Reference	Vendor Name Description	Vendor No Invoice No	Check No
316.8	Equipment M & R	Nozzle	D18976	
	-1			
316.8	Total for Check Number 58250:			
	09/22/2020	Hach Company	HA3000	58251
2,443.3	escent I Operating Supplies	LDO sc Model 2, DO Probe with Lum	12117014	
285.9	c Dissc Operating Supplies	Replacement Sensor Cap Kit for LDO 2	12117014	
2,729.3	Total for Check Number 58251:			
	09/22/2020	Inyo Crude, Inc.	IN8000	58252
8,218.4	Fuel Stock	Diesel	2430	
8,218.4	Total for Check Number 58252:			
	09/22/2020	L'Abri H.O.A.	LA1200	58253
350.0	HOA Dues	Unit 10	LU10	
350.0	HOA Dues	Unit 6	LU6	
350.0	HOA Dues	Unit 9	LU9	
1,050.0	Total for Check Number 58253:			
,	00/22/2020		N/A 2000	59254
231.7	09/22/2020 Distribution System Improver	Mammoth Disposal Portable Toilet Rental	MA3000 1029337	58254
231.7	Total for Check Number 58254:			
	00/22/2020	Managed Dec 1 M		59255
100.0	09/22/2020	Mammoth Ready Mix	MA6000	58255
480.3	Line M & R	Pavement	25362	
2,534.2	Distribution System Improver	Construction Materials	25364	
1,055.9	Distribution System Improver	Construction Materials	25397	
602.5	Line M & R	Pavement	25398	
4,673.1	Total for Check Number 58255:			
	09/22/2020	McMaster-Carr Supply Co.	MC5000	58256
382.5	Primary Clarifier #2 Rehab	Studs (36) and Hex Nuts (4 packs of 10	44960276	
125.1	Operating Supplies	Cutoff Saw Wheels (5)	45164235	
276.3	Primary Clarifier #2 Rehab	Drill Bits (4)	45620476	
360.6	Primary Clarifier #2 Rehab	Studs (30)	45668164	
78.3	Primary Clarifier #2 Rehab	Studs (6)	45668477	
1,223.0	Total for Check Number 58256:			
	09/22/2020	Joseph Mark	RP1570	58257
130.4	HET Rebate	Mammoth Mountain Apartments, #9	HET1	
130.4	Total for Check Number 58257:			
	09/22/2020	Bert Blender	RP1763	58258
200.0	HET Rebate	492 Canyon Boulevard	HET1	
200.0	Total for Check Number 58258:			
	09/22/2020	Tim Banducci	RP1764	58259
200.0	HET Rebate	217 Rainbow Place	HET1	00207
200.0	Total for Check Number 58259:			
200.0	10tal for Check Number 58259: 09/22/2020	James Scott	RP1765	58260

Check Amount	Check Date Reference	Vendor Name Description	Vendor No Invoice No	heck No
200.00	Total for Check Number 58260:			
	09/22/2020	William D. Mosier	RP1766	58261
400.00	HET Rebate	Snowcreek IV, #631	HET2	00201
400.00	Total for Check Number 58261:			
	09/22/2020	Robert Narchi	RP1767	58262
500.00	HET Rebate	Mammoth Estates, #125	HET3	
500.00	Total for Check Number 58262:			
	09/22/2020	James Vanko	RP1768	58263
200.00	HEDW Rebate	1458 Majestic Pines Drive	HEDW1	
200.00	Total for Check Number 58263:			
	09/22/2020	George Stamolis	RP1769	58264
200.00	HET Rebate	64 Ridge Way	HET1	
200.00	Total for Check Number 58264:			
	09/22/2020	Craig Smith	RP1770	58265
400.00	HET Rebate	La Residence V, #6	HET2	
400.00	Total for Check Number 58265:			
	09/22/2020	Safety-Kleen Systems, Inc.	SA3800	58266
214.18	Operating Supplies	Parts Washer Cleaner	83941716	
214.18	Total for Check Number 58266:			
	09/22/2020	Sierra Employment Services, Inc.	SI3300	58267
3,487.02	Temp Services	Week Ending 9/13/20	29960	
3,033.18	Temp Services	Week Ending 9/13/20	29960	
11,479.64	Temp Services	Week Ending 9/13/20	29960	
17,999.84	Total for Check Number 58267:			
	09/22/2020	Sierra Wave Media	SI3900	58268
199.50	District Advertising	9/1/20 - 9/15/20	3463-3	
199.50	Total for Check Number 58268:			
	09/22/2020	Southern California Edison	SO8002	58269
19.44	Electricity	LU9	091220	
19.44	Total for Check Number 58269:			
	09/22/2020	Steves Auto & Truck Parts	ST3000	58270
65.43	Vehicle M & R	Oil	002362	
22.60	Vehicle M & R	Oil Filter	002369	
18.50	Vehicle M & R	Brake Cleaner	002553	
106.53	Total for Check Number 58270:			
1,171.26	09/22/2020	ERIC & MELANIE VAN WINKLE Refund Check	UB*00318	58271
1,171.26	Total for Check Number 58271:			
,			1101500	50252
	09/22/2020	USA Blue Book	US1500	58272

heck No	Vendor No	Vendor Name	Check Date	Check Amoun
	Invoice No	Description	Reference	
	314273 356326	Male Connecter Fitting 3/8 tube X 1/2 npt, DPD 4 (Total) Dispenser for 25 mL Sampl		189.13 95.34
			Total for Check Number 58272:	284.5
58273	WE5500	Western Nevada Supply	09/22/2020	
	58481204	Backflow Parts	Line M & R	267.4
	58484039	Valves	West Lake Mary Lift Station I	2,361.7
			Total for Check Number 58273:	2,629.2
58274	ZX0009	MCS Inspection	09/22/2020	
	1128	Coating Inspection	Tank 6 Rehab	31,029.2
			Total for Check Number 58274:	31,029.2
58275	UB*00319	SUNFLOWER CONDOS HOA Refund Check	09/24/2020	1,700.0
			Total for Check Number 58275:	1,700.0
58276	AD8000	Advanced Stainless & Alloys Inc.	09/30/2020	
58270	200493	Reducing Slip-On Flanges (2)	West Lake Mary Lift Station I	233.7
			Total for Check Number 58276:	233.7
58277	BA1000	Babcock Laboratories Inc.	09/30/2020	
20277	CI01097	Outside Lab Services	Outside Lab Services	4,095.0
	CI01423	Outside Lab Services	Outside Lab Services	117.0
	CI01444	Outside Lab Services	Outside Lab Services	96.0
	CI01906	Outside Lab Services	Outside Lab Services	160.0
	CI01913	Outside Lab Services	Outside Lab Services	176.0
			Total for Check Number 58277:	4,644.0
58278	BI6000	Bishop Welding Supply	09/30/2020	
	00002970	Tank Rental	Tank Rental	20.8
	00002970	Tank Rental	Tank Rental	20.8
	00002970	Tank Rental	Tank Rental	20.8
	00002971	Tank Rental	Tank Rental	25.0
	00002971	Tank Rental	Tank Rental	25.0
	00002972	Tank Rental	Tank Rental	37.5
			Total for Check Number 58278:	150.0
58279	BL1000	Black Gold Asphalt Inc.	09/30/2020	
	920232-01	Asphalt Repairs	Building M & R	4,345.0
			Total for Check Number 58279:	4,345.0
58280	CA4700	California Surveying & Drafting Supp	ly Inc 09/30/2020	
	153046/1	Print Head	Operating Supplies	146.2
	153220/1	Print Head	Operating Supplies	279.3
			Total for Check Number 58280:	425.5
58281	CA7000	Carmichael Business Technology	09/30/2020	
	37308	October	Monthly Cloud Backup Agree	250.0
	37533	October	Monthly VOIP Phone Agreem	629.8
	MSP37310	October	Monthly IT Maintenance/Mor	2,500.0
			Total for Check Number 58281:	3,379.8

Check Amou	Check Date	Vendor Name	Vendor No	neck No
	Reference	Description	Invoice No	
	09/30/2020	Collier Geophysics LLC	CO1000	58282
10,291.0	Laurel Pond Monitoring Wells	Geophysical Survey	20-071.2	
10,291.	Total for Check Number 58282:			
	09/30/2020	FedEx Freight	FE4100	58283
2,904.	Shipping Charge	Polyester Patch (2450 lbs)	7446402331	
2,904.2	Total for Check Number 58283:			
	09/30/2020	Frontier	FR6000	58284
192.	Land Lines	Land Lines	091620	
44.	Land Lines	Land Lines	091620	
52	Land Lines	Land Lines	091620	
44.	Land Lines	Land Lines	091620	
80.5	Land Line	Land Line	September	
415.2	Total for Check Number 58284:			
	09/30/2020	Grainger Inc.	GR1000	58285
120.	Operating Supplies	Combination Cartridge	9662815316	
120.	Total for Check Number 58285:			
	09/30/2020	Great Western Leasing & Sales, LLC	GR2900	58286
117,762.	Sludge Dewatering & Convey	Travis T102 39' End Dump Trailers (2)	DE-09452	
117,762.	Total for Check Number 58286:			
	09/30/2020	Haaker Equipment Company	HA1000	58287
13,468.	Distribution System Improver	Vactor Rental - 8/21/20 - 9/20/20	E13674	
13,468.	Total for Check Number 58287:			
	09/30/2020	Hach Company	HA3000	58288
254.:	Operating Supplies	Operating Supplies	12124718	
254.:	Total for Check Number 58288:			
	09/30/2020	Infosend, Inc.	IN4000	58289
1,675.:	UB Paper Statement Processir	September	178416	56267
1,675	Total for Check Number 58289:			
	00/20/2020		VN6000	59200
250.	09/30/2020 District Advertising	KMMT-FM August	KM5000 1326-00007-0003	58290
250.	Total for Check Number 58290:			
	09/30/2020	McMaster-Carr Supply Co.	MC5000	58291
45.2	Primary Clarifier #2 Rehab	Nuts and Washers	45900549	
348.	Operating Supplies	Misc. Hardware	45910486	
393.4	Total for Check Number 58291:			
	09/30/2020	Mono County Tax Collector	MO6500	58292
30.	Property Tax Bill	LU6	035-151-006-000	. –
30.0	Property Tax Bill	LU9	035-151-009-000	
30.	Property Tax Bill	LU10	035-151-010-000	
30.	Property Tax Bill	TU11	035-160-038-000	
89.	Property Tax Bill	TU140	035-180-017-000	
89.	Property Tax Bill	MU11	060-291-011-000	

Check No	Vendor No Invoice No	Vendor Name Description	Check Date Reference	Check Amount
			Total for Check Number 58292:	298.00
50000	1 100000		00/20/2020	
58293	MO8000	Mountain Motors Auto Repair	09/30/2020	114.00
	0002540	Regular Maint. and Oil Leak Repair - Veh #48	Vehicel M & R	114.99
	0003492	Regular Maint., Brake Pads - Veh #19	Vehicel M & R	863.07
	0003544	Regular Maint., Tire Rotation, Brake Pads, Mo	us Vehicel M & R	702.89
			Total for Check Number 58293:	1,680.95
58294	PR*FTB	Franchise Tax Board	09/30/2020	
	9-30-20	Garnishment	Case #550198169	100.00
			Total for Check Number 58294:	100.00
58295	RP1772	Patrick Ellingsworth	09/30/2020	
	HET1	Snowcreek V, #941	HET Rebate	200.00
			Total for Check Number 58295:	200.00
58296	SH2800	The Sheet	09/30/2020	
	8233	August	District Advertising	1,050.00
	8271	Notice of Resolution	District Advertising	216.00
			Total for Check Number 58296:	1,266.00
58297	SI3300	Sierra Employment Services, Inc.	09/30/2020	
	30015	Week Ending 9/27/20	Temp Services	3,134.40
	30015	Week Ending 9/27/20	Temp Services	1,533.35
	30015	Week Ending 9/27/20	Temp Services	1,533.35
	30015	Week Ending 9/27/20	Temp Services	11,820.20
			Total for Check Number 58297:	18,021.30
58298	SO8000	Southern California Edison	09/30/2020	
	091620	Electricity	Electricity	2,588.38
	091620	Electricity	Electricity	55,475.12
	091620	Electricity	Electricity	4,531.58
	091620	Electricity	Electricity	1,337.25
			Total for Check Number 58298:	63,932.33
58299	SO8001	Southern California Edison	09/30/2020	
00200	092320	WWTP	Electricity	3,311.16
			Total for Check Number 58299:	3,311.16
58300	ST3000	Steves Auto & Truck Parts	09/30/2020	
58500	465122	Oil & Air Filters, Oil, WW Fluid	Warehouse Inventory	537.33
			Total for Check Number 58300:	537.33
58301	TA1000	Tamarack HOA	09/30/2020	
58501	TU140	Unit 11	HOA Dues	475.00
			Total for Check Number 58301:	475.00
58302	TE7000	Tesco Controls, Inc.	09/30/2020	
20202	0071388-IN	SCADA Programming	East Lake Mary and Tamarack	9,000.00
	0071388-IN	SCADA Programming	East Lake Mary and Tamarach	9,000.00
			Total for Check Number 58302:	18,000.00
			Total for Check Inumber 58502:	18,000.00

Check Amoun	Check Date Reference	Vendor Name Description	Vendor No Invoice No	Check No
	09/30/2020	JUDITH HARCH	UB*00320	58303
302.8	07/30/2020	Refund Check	01-00320	58505
302.8	Total for Check Number 58303:			
	09/30/2020	MIKE & DIANE JENSEN	UB*00321	58304
43.0		Refund Check		
43.0	Total for Check Number 58304:			
	09/30/2020	BRUNO & LISA SAUNIER	UB*00322	58305
15.8		Refund Check		
15.8	Total for Check Number 58305:			
38.3	09/30/2020	ROGER & KAREN CURRY Refund Check	UB*00323	58306
38.3	Total for Check Number 58306:			
	09/30/2020	MICHAEL & LIYAN SMART	UB*00324	58307
3.0		Refund Check		
3.0	Total for Check Number 58307:			
	09/30/2020	ALLEN BERRO	UB*00325	58308
494.3		Refund Check		
494.3	Total for Check Number 58308:			
	09/30/2020	SUSAN BROWN	UB*00326	58309
37.3		Refund Check		
37.3	Total for Check Number 58309:			
	09/30/2020	DANIEL CULLEN	UB*00327	58310
48.1		Refund Check		
48.1	Total for Check Number 58310:			
	09/30/2020	Western Nevada Supply	WE5500	58311
1,302.6 215.5	West Lake Mary Lift Station I Distribution System Improver	Gate Valves (2) Wire	18490005 58496721	
10,387.6	Distribution System Improver	Construction Material	58501093	
11,905.7	Total for Check Number 58311:			
	09/30/2020	Wildermuth Environmental	WI3800	58312
8,406.2	Professional Services - Augus	Well 32	2020330	
395.5	Professional Services - Augus	CD-IV Expansion	2020331	
966.0	Professional Services - Augus	Laurel Pond Monitoring Well	2020332	
1,272.1	Professional Services - Augus	WDR and MRP Documents	2020333	
11,039.8	Total for Check Number 58312:			
319,380.8	09/30/2020 Well 32	Yellow Jacket Drilling Drilling Services	YE4000 YJD20410CA	58313
		Drining bet vices	13020+10CA	
319,380.8	Total for Check Number 58313:			

Check No	Vendor No Invoice No	Vendor Name Description	Check Date Reference	Check Amount
	Involce 100	Description	KRITIK	

Report Total (193 checks):

1,638,476.60

Merchant Name	Fund GL Acct	<u>Cardholder</u>	<u>Trans.</u> Date	<u>Amount</u>	Description
DIRECTV SERVICE	10-110-6023	M. VENDORS	8/3	121.99	Eng. Bldg. Satellite Service
DIRECTV SERVICE	10-110-6023		0/5	121.99 121.99	Ling. Blug. Satellite Service
ZOOM.US	10-110-6105	S. HAKE	8/2	54.99	Virtual Meeting Subscription
ZOOM.US	10-110-0105	J. MULBAY	8/2 8/19	6.29	Engineering ZOOM Acct.
ADOBE	10-110-0105	S. HAKE	8/3	14.99	Adobe - M. Reeves
ADOBE	10-110-0105	S. HAKE	8/27	14.99	Adobe - M. Reeves
ADODE	10-110-0105		0/2/	91.26	Adobe
NNA SERVICES	10-110-6160	S. HAKE	8/18	618.59	Notary Commissions
NINA SERVICES	10-110-6160		0/10	618.59	Notary commissions
AMAZON	10-110-6180	R. MOTLEY	7/31	193.94	6 cans of disinfecting wipes
WHITEPAGES	10-110-6180	H. WALDEN	8/7	(599.99)	Refund of fraudulent charge
WHITEPAGES	10-110-6180	H. WALDEN	8/7	599.99	Fraudulent charge
BLOOMFITNESS	10-110-6180	R. LARSON	8/13	198.57	Fraudulent Charge
SMILE STORE	10-110-6180	R. LARSON	8/13	149.95	Fraudulent Charge
RETAIL FIT SHOP	10-110-6180	R. LARSON	8/13	34.98	Fraudulent Charge
RETAIL FIT SHOP	10-110-6180	R. LARSON	8/13	1.99	Fraudulent Charge
AMAZON	10-110-6180	E. HYLTON	8/17	29.07	Face Coverings
AMAZON	10-110-6180	R. LARSON	8/17	23.69	Fraudulent Charge
AMAZON	10-110-6180	R. LARSON	8/17	19.38	Fraudulent Charge
AMAZON	10-110-6180	R. LARSON	8/17	15.07	Fraudulent Charge
AMAZON	10-110-6180	R. LARSON	8/17	13.76	Fraudulent Charge
AMAZON	10-110-6180	R. LARSON	8/17	37.70	Fraudulent Charge
HULU	10-110-6180	R. LARSON	8/17	5.99	Fraudulent Charge
AMAZON	10-110-6180	M. LOGAN	8/18	63.30	Antibacterial wipes
STAPLES	10-110-6180	S. HAKE	7/31	12.49	Office Supplies
NAAGTAG	10-110-6180	S. HAKE	8/6	117.52	Name Plates
STAPLES	10-110-6180	S. HAKE	8/7	31.88	Office Supplies
STAPLES	10-110-6180	S. HAKE	8/8	17.39	Office Supplies
STAPLES	10-110-6180	S. HAKE	8/8	23.58	Office Supplies
AMAZON	10-110-6180	C. WEIBERT	8/17	60.62	Admin Kitchen Supplies
DIY	10-110-6180	M. BUSBY	8/17	50.72	Batteries
AMAZON	10-110-6180	S. HAKE	8/18	24.22	Office Supplies
STAPLES	10-110-6180	S. HAKE	8/19	24.06	Office Supplies
STAPLES	10-110-6180	S. HAKE	8/19	11.83	Office Supplies
STAPLES	10-110-6180	S. HAKE	8/22	71.86	Office Supplies
STAPLES	10-110-6180	S. HAKE	8/27	(21.37)	CREDIT - Rtnd Merchandise
	10-110-6180 T	otal		1,212.19	
NEWEGG INC	10-110-6181	S. HAKE	8/14	36.27	Cable
NEWEGG INC	10-110-6181	S. HAKE	8/14	514.61	Webcams for Virtual Meetings
	10-110-6181 T	otal		550.88	
UPS	10-110-6185	M. VENDORS	8/3	15.50	Service Fee
UPS	10-110-6185	M. VENDORS	8/10	31.00	Service Fee
UPS	10-110-6185	M. VENDORS	8/17	15.50	Service Fee
UPS	10-110-6185	M. VENDORS	8/24	15.50	Service Fee
	10-110-6185	Total		77.50	
CSDA	10-110-6192	S. HAKE	8/18	225.00	Sample Board Policy Handbook

Merchant Name	<u>Fund GL Acct</u> <u>Cardholder</u>	<u>Trans.</u> Date	<u>Amount</u>	Description
	10-110-6192 Total		225.00	
APPLE.COM	10-110-6210 M. BUSBY	8/19	0.99	phone data storage
ATTELCOM	10-110-6210 Total	0/15	0.99 0.99	phone data storage
ADOBE	10-120-6105 M. BRETZ	8/28	14.99	Adobe
ADODE	10-120-6105 Total	0/20	14.99 14.99	Adobe
THE HOME DEPOT	10-120-6120 M. LOGAN	7/31	193.77	Canceled Battery Order
THE HOME DEPOT	10-120-6120 M. LOGAN	8/3	(193.77)	Credit-canceled Battery Order
AMAZON	10-120-6120 M. LOGAN	8/3 8/21	35.55	Fan for warehouse office
AMAZON	10-120-6120 Total	0/21	35.55	Tantor watchouse office
AMAZON	10-120-6180 M. LOGAN	7/20	(26.83)	Fraudulent charge
AMAZON	10-120-6180 M. LOGAN	7/22	(29.00)	Fraudulent charge
AMAZON	10-120-6180 M. LOGAN	7/29	(47.04)	Fraudulent charge
DELL BUS	10-120-6180 J. MULBAY	8/15	26.87	Waste Toner Cartridge
AMAZON	10-120-6180 M. BRETZ	8/18	42.88	Printer Cartridges for Dell Printer
	10-120-6180 Total	0,10	(33.12)	
CMTA	10-120-6215 J. BEATTY	8/25	25.00	IPS training
	10-120-6215 Total		25.00	J. J
ZOOM.US	10-130-6105 J. MULBAY	8/2	119.92	MCWD Zoom Accounts
TOCKIFY	10-130-6105 J. BURKHART	8/6	8.00	Tockify Calendar - Intranet
BORDER FEE	10-130-6105 J. BURKHART	8/6	0.08	Tockify Calendar Fee - Intranet
TOCKIFY	10-130-6105 J. MULBAY	8/18	8.00	Tockify Web Calendar - Internet
BORDER FEE	10-130-6105 J. MULBAY	8/18	0.08	Tockify Web Calendar - Internet
	10-130-6105 Total		136.08	
CONNECTION	10-130-6181 J. MULBAY	8/3	856.94	Six Samsung Monitors
CONNECTION	10-130-6181 J. MULBAY	8/3	11.99	USB Extension Cable
CONNECTION	10-130-6181 J. MULBAY	8/21	56.26	Monitor and HDMI Peripherals
CONNECTION	10-130-6181 J. MULBAY	8/25	52.37	Seagate 500 GB External Drive
	10-130-6181 Total		977.56	-
VONS	10-160-6200 C. WEIBERT	8/18	60.00	2021 Safety Slogan
AMAZON	10-160-6200 C. WEIBERT	8/30	31.24	First Aid Supplies
	10-160-6200 Total		91.24	
AT&T DATA	20-150-6210 M. VENDORS	8/12	35.00	Clays iPad Data Plan
	20-150-6210 Total		35.00	
ADOBE	20-170-6105 R. MOTLEY	8/13	14.99	monthly sub. for desktop
ADOBE	20-170-6105 K. BEDOW	8/28	14.99	Editing Software Subscription
	20-170-6105 Total		29.98	
GENERAC	20-170-6120 M. LOGAN	8/18	1,284.24	wood Chipper
	20-170-6120 Total		1,284.24	
SHELL OIL	20-170-6125 R. MOTLEY	8/13	44.56	fuel for truck 85
	20-170-6125 Total		44.56	
AMAZON	20-170-6180 K. BEDOW	8/6	10.24	Calculator Ribbons
AMAZON	20-170-6180 R. MOTLEY	8/13	42.77	coffee for office
	20-170-6180 Total		53.01	
SAMSONITE	20-170-6181 R. MOTLEY	8/14	53.08	backpack for new lap top
	20-170-6181 Total		53.08	
UPS	20-170-6185 M. VENDORS	8/3	82.41	Shipping Charge

Merchant Name	Fund GL Acct Cardholder	<u>Trans.</u> Data	Amount	Description
		<u>Date</u>	<u>Amount</u>	<u>Description</u>
	20-170-6185 Total		82.41	
ZORO TOOLS	20-170-6200 R. MOTLEY	8/7	2,734.70	powered respirators
ZORO TOOLS	20-170-6200 R. MOTLEY	8/12	137.32	tyvex coveralls
	20-170-6200 Total	- 1-	2,872.02	
PCH WIRELESS	20-170-6210 J. BAKER	8/5	53.77	Phone case and screen protector
	20-170-6210 Total	o /=	53.77	
APPLE.COM	20-210-6181 J. MULBAY	8/7	20.47	iPad Charger Adapter
APPLE.COM	20-210-6181 J. MULBAY	8/7	31.25	iPad Charger Cable
	20-210-6181 Total		51.72	
CREATIVE IMAGE	20-220-6024 G. VANORSI	DOL 8/14	225.14	Shirts for crew
	20-220-6024 Total		225.14	
BLUE-WHITE IND	20-220-6145 G. VANORSI	DOL 8/20	575.21 575.21	Chemical feed tubes
	20-220-6145 Total 20-220-6155 M. LOGAN	0/27		
DISCOUNT TIRE	20-220-6155 M. LOGAN 20-220-6155 Total	8/27	1,054.33	TIRES FOR #86
		001 8/14	1,054.33	Shirts for crew
CREATIVE IMAGE	20-230-6024 G. VANORSI 20-230-6024 Total	DOL 8/14	225.15 225.15	Shirts for crew
SUPER CASUALS	20-245-6024 P. ROSS	8/11	105.96	Work Clathing For Philip Poss
CARHARTT	20-245-6024 P. ROSS 20-245-6024 J. SLOVER	8/11	366.26	Work Clothing For Philip Ross work clothes for John Slover
CARNARTI	20-245-6024 J. SLOVER	0/21	472.22	work clothes for John Slover
ZORO TOOLS	20-245-6120 K. WEILAND	8/14	472.22	Patchating hav wranch sat
2010 10013	20-245-6120 R. WEILAND	0/14	498.22 498.22	Ratcheting box wrench set
SCOTTYSGLOVES	20-245-6180 K. WEILAND	8/13	498.22 119.04	Box of Gloves
3001113010713	20-245-6180 R. WEILAND	0/13	119.04 119.04	Box of Gloves
PCH WIRELESS	20-245-6181 K. WEILAND	8/6	32.27	I pad charger
F CHT WINLELDD	20-245-6181 Total	8/0	32.27 32.27	i pad charger
WEF MAIN	20-245-6215 K. WEILAND	8/5	40.00	training webnar
	20-245-6215 Total	0,5	40.00 40.00	
UPS	20-250-6185 M. VENDOR	S 8/24	11.69	Shipping Charge
010	20-250-6185 Total	0,21	11.69	
711 MATERIALS	22-000-1410 D. CARLSON	7/30	370.21	Pea Gravel for Well 32
712 MATERIALS	22-000-1410 P. ROSS	8/13	369.66	3/8 Gravel For Well 32
DIAMOND PROD	22-000-1410 K. WEILAND	-	191.75	Concrete Cutting Blade
FULL SOURCE	22-000-1410 K. WEILAND		109.19	Safety Glasses
	22-000-1410 Total	-, -:	1,040.81	
PETROLEUMSVC	23-000-1410 M. VENDOR	S 8/25	714.06	Chevron ISO 320, Mobilgear XP 320
	23-000-1410 Total	, -	714.06	
OLYMPUS	30-140-6120 M. VENDOR	S 8/21	6,309.97	Microscope
	30-140-6120 Total		6,309.97	·
HARDY	30-140-6180 B. HAFNER	8/14	262.67	Bacteria for QC
VONS	30-140-6180 B. HAFNER	8/18	57.48	Arrowhead Distilled Water
	30-140-6180 Total		320.15	
UPS	30-140-6185 M. VENDOR	S 8/3	62.41	Shipping Charge
UPS	30-140-6185 M. VENDOR		58.16	Shipping Charge
UPS	30-140-6185 M. VENDOR		83.10	Shipping Charge
UPS	30-140-6185 M. VENDOR	S 8/24	80.56	Shipping Charge

			Trans.		
Merchant Name	Fund GL Acct	<u>Cardholder</u>	<u>Date</u>	<u>Amount</u>	Description
	30-140-6185 1	Total		284.23	
CWEA	30-140-6215	B. HAFNER	8/25	25.00	Webinar
	30-140-6215 1	Total		25.00	
DUNGAREES	30-320-6024	T. NELSON	8/27	184.19	Sweatshirts for WW Dept
	30-320-6024 1	Total		184.19	
ADOBE	30-320-6105	S. SORNOSO	8/2	12.99	monthly subscription
ADOBE	30-320-6105	T. NELSON	8/14	14.99	Adobe subscription
	30-320-6105 To	otal		27.98	
OWPSACSTATE	30-320-6215	S. SORNOSO	8/4	162.53	plant operation Enrollment
	30-320-6215 To	otal		162.53	
CWEA	30-355-6160	M. HANNON	7/30	372.00	Membership/application - A. DeRue
	30-355-6160 1	ſotal		372.00	
ZOOM.US	96-000-6115	C. WEIBERT	8/28	14.99	L Abri COA Subscription
	96-000-6115 1	ſotal		14.99	
	Grand Total			21,414.67	

MINUTES

Thursday, September 17, 2020 Mammoth Community Water District Regular Board Meeting

The Board of Directors convened in session at the hour of 5:30 p.m. No recess was taken and the meeting was adjourned at 6:50 p.m.

Prepared by:

Stephanie Hake Executive Assistant

ATTEST:

Mark Busby Board Secretary 10-28-2020 **THE REGULAR MEETING** of the Board of Directors of the Mammoth Community Water District held on Thursday, September 17, 2020 at 5:30 p.m.

Agenda Item A-2

ROLL CALL

<u>Board Present *</u> Director: Tom Cage Director: Robert Creasy Director: Dennis Domaille Director: Tom Smith Director: Gary Thompson

<u>Board Absent</u> None

Staff Present * General Manager: Mark Busby District Engineer: Garrett Higerd Operations Superintendent: Clay Murray Information Services Manager: Justin Mulbay Finance Manager: Jeff Beatty Administrative Analyst: Betty Hylton Administrative Analyst: Chris Weibert Executive Assistant: Stephanie Hake District Counsel: Joshua Horowitz

<u>Guests Present *</u> Eric Holmes, Desert Research Institute

* As a result of the threat of COVID-19, the Governor issued Executive Order N-25-20 dated March 12, 2020 allowing for Directors, staff, and members of the public to attend this public meeting via teleconference without strict compliance with the Brown Act's teleconferencing requirements. To maximize public participation, comply with Brown Act requirements, and provide a clear record of the meeting, public comment was made available for each agenda item and all action items were voted on by roll call.

PUBLIC FORUM

President Smith opened the public forum at 5:31 p.m. No one addressed the Board and President Smith closed the public forum at 5:31 p.m.

CONSENT AGENDA A

A-1 Approval of August 2020 Check Disbursements (Springbrook #'s 58023 – 58147)

A-2 Approval of Minutes from the Regular Board Meeting held August 20, 2020

Director Domaille commented that he was absent from the August 20, 2020 regular Board meeting, therefore he would abstain from approving the minutes. There was no discussion and Director Creasy made a motion.

BOARD ACTION – To approve Consent Agenda A

MOVED BY:	Director Creasy
SECONDED BY:	Director Cage
AYES:	Directors Cage, Creasy, Smith, and Thompson
NAYS:	None
ABSENT:	None
ABSTAIN:	Director Domaille

CONSENT AGENDA B – STAFF REPORTS

- **B-1 Operations Department Report**
- **B-2** Maintenance Department Report
- **B-3** Finance Department Report
- **B-4 Engineering Department Report**
- **B-5 Information Services Report**
- **B-6 Personnel Services Report**
- **B-7 Regulatory Support Services Report**
- **B-8 General Manager's Report**

Director Creasy made a motion.

BOARD ACTION – To approve Consent Agenda B

MOVED BY:	Director Creasy
SECONDED BY:	Director Thompson
AYES:	Directors Cage, Creasy, Domaille, Smith, and Thompson
NAYS:	None
ABSENT:	None

CURRENT BUSINESS

C-1 Discussion and Possible Approval of "Stories in the Snow" Sponsorship

Eric Holmes with Desert Research Institute described his proposed program and how climate information can be derived from assessing snowflake structure. He noted that the program is designed to be a part of the science curriculum for sixth grade students.

There were several comments from the Board both in favor and against the proposed program sponsorship. Additionally, there were comments regarding the District's mission and if sponsoring the "Stories in the Snow" program aligned with the mission. It was also noted that approval might be appropriate later after the COVID-19 emergency was over and children were not distance-learning.

Director Domaille made a motion.

BOARD ACTION – To deny the request for sponsorship for the "Stories in the Snow" program

MOVED BY:	Director Domaille	
SECONDED BY:	Director Cage	
AYES:	Directors Cage, Domaille, Smith, and Thomps	son
NAYS:	Director Creasy	
ABSENT:	None	

C-2 Discussion and Possible Approval of a Request to Refinance a Primary Loan under the Employee Home Purchase Assistance Program

Jeff Beatty advised that a staff member with a home loan through the District's Employee Home Purchase Assistance program has requested to refinance his loan. Mr. Beatty noted that if the refinancing were to be approved, it would not change the loan-to-value ratio and the District's position. Mr. Beatty recommended approval of the request.

Director Cage commented that the Finance Committee had discussed the request and that the committee also supported the request to refinance.

There was no further discussion and Director Cage made a motion.

BOARD ACTION – To approve the request to refinance a primary loan under the Employee Home Purchase Assistance Program

MOVED BY:	Director Cage
SECONDED BY:	Director Creasy
AYES:	Directors Cage, Creasy, Domaille, Smith, and Thompson
NAYS:	None
ABSENT:	None

C-3 Discussion and Possible Approval of a Lease Extension with the USGS

Mark Busby explained that the terms of the proposed two-year lease extension with the USGS would remain the same except that the amount paid in monthly rent has been increased to accurately reflect the space that is being used. Once the extension is approved, the two agencies will then work to refine the terms of a new long-term lease.

Mr. Busby clarified a couple of details. Then Director Creasy made a motion.

BOARD ACTION - To approve the lease extension with the USGS as presented

MOVED BY:	Director Creasy
SECONDED BY:	Director Cage
AYES:	Directors Cage, Creasy, Domaille, Smith, and Thompson
NAYS:	None

C-4 Discussion and Possible Approval of Updating the Records Retention and Disposal Schedules

There was no discussion and Director Domaille made a motion.

BOARD ACTION – To approve the updated Records Retention and Disposal Schedules

MOVED BY:	Director Domaille
SECONDED BY:	Director Thompson
AYES:	Directors Cage, Creasy, Domaille, Smith, and Thompson
NAYS:	None

C-5 Appointment of Ad Hoc Committees

- a) General Manager Performance Evaluation
- b) Labor Negotiations

President Smith stated that he would like for Director Creasy and himself to be the ad hoc committee for the general manager performance evaluation.

Next, President Smith asked Director Cage to join him on the ad hoc committee for the upcoming labor negotiations.

Following a brief discussion, both Directors Creasy and Cage accepted the committee appointments.

BOARD ACTION – None

Committee Meetings Held During the Month

Technical Services Committee – September 16, 2020 Gary Thompson Dennis Domaille Finance Committee – September 16, 2020 Tom Cage Robert Creasy

Technical Services Committee:

Director Thompson reported that the committee discussed that the clearwell, tank T-6 project was successfully completed and the tank was currently being refilled. All other discussions involved routine operations activities.

Finance Committee:

Director Creasy noted that the District had recently used a couple of consultants for projects and that the committee felt that the expenditures were justified. All other discussions were routine. Mr. Busby noted that there had been discussion with Raftelis about wastewater rates.

DIRECTOR COMMENTS, REQUESTS, AND REPORTS

There was a brief discussion of cancelling the October regular board meeting and replacing it with a special meeting on October 28.

ATTORNEY REPORT

Attorney Horowitz said there was nothing notable to report.

The Board members went into closed session at 6:11 p.m.

CLOSED SESSION

D-1 Conference with Real Property Negotiators

Pursuant to Government Code Sections 54954.5(e) and 54956.8 Property Description: Mono County APNs – 035-100-003; 035-010-020; 022-322-035 Under Negotiation: Price and Terms of Payment MCWD Negotiators: Mark Busby, Garrett Higerd, and Tom Cage Property Owner Negotiator: Town of Mammoth Lakes

D-2 Conference with Legal Counsel

Existing Litigation – Pursuant to Government Code section 54956.9(a); International Union of Operating Engineers, Local 12 v. Mammoth Community Water District; Public Employment Relations Board

ADJOURNMENT

The Board adjourned out of closed session at 6:50 p.m.

There was no report from closed session.

President Smith adjourned the meeting at 6:50 p.m.

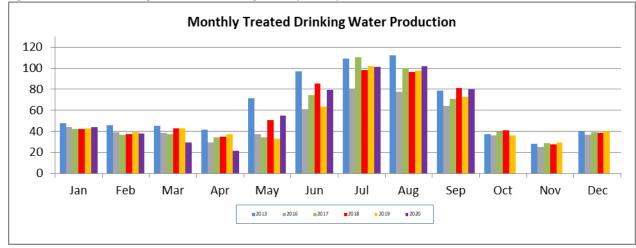
Operations Department Report October 2020

Report Summary			
September Production Data (In Million Gallons)	2013	2019	2020
Treated Surface Water	22.8	71.4	41.0
Treated Groundwater	56.0	1.3	38.7
Untreated Groundwater	8.9	0.0	0.0
Reclaimed Wastewater	5.8	7.7	14.8
Totals	93.4	80.4	94.5
Non-Revenue Water	8.1	2.4	5.6
Treated Wastewater	31.0	40.2	31.0
Photovoltaic Power Produced (kWh)	181,768	165,310	136,190
Photovoltaic Solar Irradiance (kW/m ²)	885	926	757

Monthly - Water Treatment, Production & Supply Management

• Drinking Water Treatment

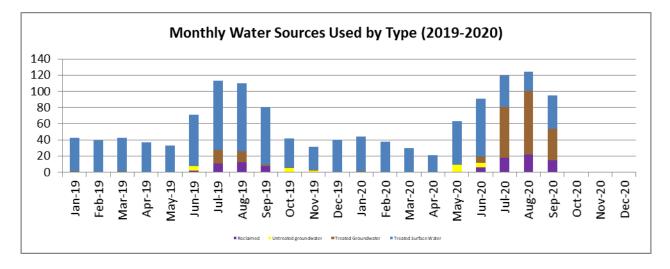
Routine samples for clarity, chlorine residual, and bacteriological analysis of the District's drinking water were conducted during the month. The results of all sampling for the month were in compliance with the standards set by the State Water Resources Control Board Drinking Water Division. A total of 79,710,000 gallons were treated for drinking water with an average of 2.66 million gallons per day.



• Water Supply Production and Management

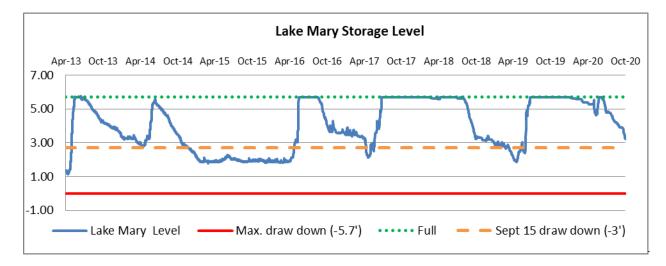
The total volume of water distributed to the community (including golf course irrigation) during the month of September was 94,464,000 gallons. This amounts to an average demand rate of 3.15 million gallons per day. Drinking water provided to the community was produced from the District's surface water (51%) and groundwater (49%) treatment plants. Sierra Star and Snowcreek golf courses purchased 14,754,000 gallons of water for irrigation produced entirely by recycled wastewater.

Operations Department Report October 2020



Surface Water

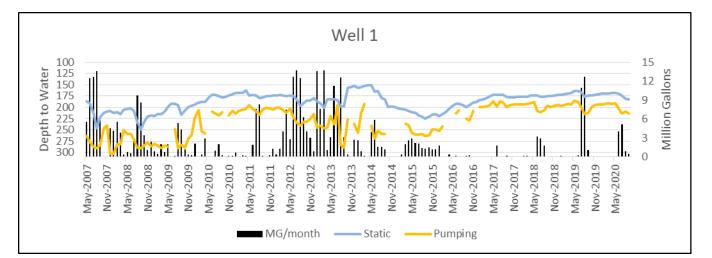
The minimum daily stream flow requirement for the month of September was 5.5*cfs* for Mammoth Creek, as measured at Old Mammoth Road. Flow rates in the creek ranged from 4.9*cfs* to 7.0*cfs* with an average flow of 5.7*cfs*. The average flow for September 2019 was 11.5*cfs*. The flow requirement for October remains at 5.5*cfs* and current flows are mostly below the requirement. Water was used from storage when Mammoth Creek flows were below the streamflow requirement. A total of 75*ac/ft* of water was used from Lake Mary storage in September and the lake is now 3.07' from full with a balance of 273*ac/ft* remaining.

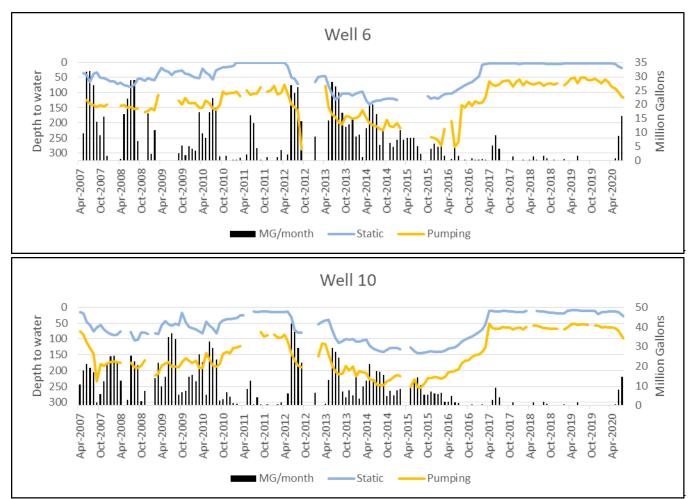


• Groundwater

Approximately 38,702,000 gallons or forty-nine percent (49%) of the drinking water produced was from the District's groundwater sources during the month of September. Groundwater production Wells 1, 6, 10, 15, 16, 17, 18, 20, and 25 are operating as expected and available for service. The increased utilization of groundwater caused some additional well drawdown as anticipated. The completion of the T-6 rehab will allow full utilization of surface water through the fall and provide the opportunity for additional recharge when precipitation occurs. All wells continue to be monitored daily and the currently available wells are adequate to meet current demand.

Operations Department Report October 2020 Agenda Item: B-1 10-28-2020





Operations Department Report October 2020 Agenda Item: B-1

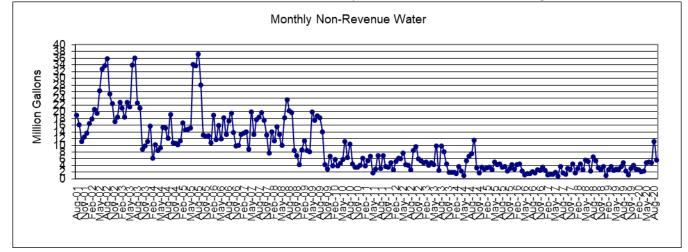
10-28-2020



Operations Department Report October 2020

• Water Audit Information

The water audit for this billing period shows a total of seven percent (7%) or 5.567 million gallons of non-revenue water. The non-revenue water total has resumed a normal pattern after the increase in August.



Wastewater – Treatment & Flow

• Wastewater Treatment

The wastewater treatment plant violated the instantaneous Biological Oxygen Demand (BOD) max allowable value of 45 mg/L on 09/18 (54.9 mg/l) and 09/19 (76.3 mg/L) and the mean value of 30 mg/L for the month of September with a value of 31.9 mg/l. Corrective actions were implemented including increased monitoring to ensure compliance if the situation arises again.

Staff is currently working with the Lahontan Regional Water Quality Control Board on our revised waste discharge requirements and potential infrastructure upgrades. This process will be ongoing over the coming months.

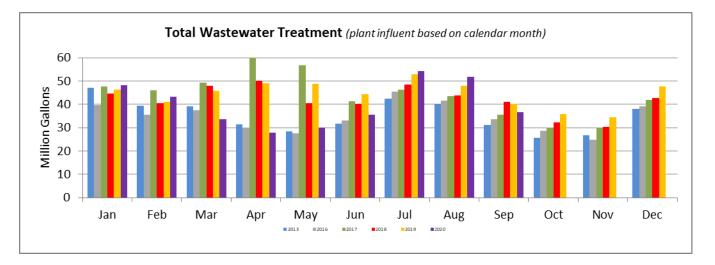
Wastewater Flows

The total volume of wastewater treated during the month of September was 31,009,000 gallons. This results in an average volume of 1.03 million gallons per day of wastewater flow. The influent flow meter has been affected by downstream equipment and seems to be reporting overstated values. Staff has provisioned a remedy for this problem and has installed the new equipment. The equipment is currently being tested and improvements are needed to ensure the system stays free of debris. The wastewater effluent values are now being used for this report until the influent meter solution is resolved.

Recycled Water

Sierra Star Golf Course purchased 7,587,000 gallons of recycled wastewater. Snowcreek Golf Course purchased 7,167,000 gallons of recycled water. Recycled water production has concluded for season with a record breaking 60.657 million gallons sold to the golf courses between June and September. The previous record was set in the 2016 season with 57.868 million gallons.

Operations Department Report October 2020



• Industrial Users

Currently the Wastewater and Engineering staff are working on identifying potential industrial users and ensuring compliance with our requirements. Mammoth Brewing Company has not crossed the threshold and qualified as an industrial user since August 2018.

• Projects

The installation of the dewatering screw press is the next project slated for the WWTP and is scheduled for this fall. Delivery of the equipment was slightly delayed and occurred on 10/13. Installation of the equipment is currently in progress.

Laboratory Management

• Regulatory Compliance

Laboratory personnel are currently updating processes and record keeping practices to meet the forthcoming regulation changes from state to nationally recognized standards. Part of this effort includes the implementation of the Laboratory Information Management System. The system has been deemed operational and client results reports are now being generated through the software. Though the system is capable of producing results there are still modules that are in development. Work will continue on the system until fully functional.

• Staffing

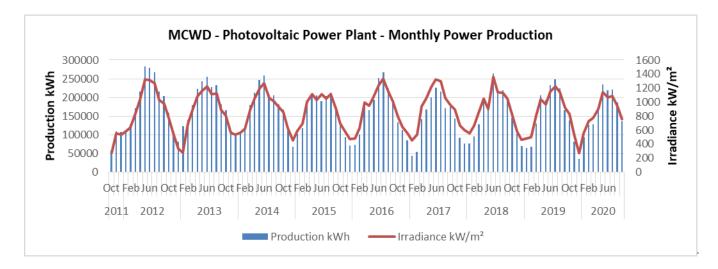
The laboratory staff has been preparing for the upcoming retirement of Blair Hafner. Training and the transfer of institutional knowledge has been a major focus in the last month and will continue through October. The laboratory has recently hired Laboratory Technician, Sarah Minich. Sarah has been working in the laboratory through Sierra Employment Services since April. In the last 5 months Sarah has rapidly come up to speed on laboratory processes and has already passed the grade 1 laboratory analyst certification test. We are happy to welcome Sarah to the MCWD team.

Photovoltaic Power Plant Operations & Total District Electrical Usage

Operations Department Report October 2020

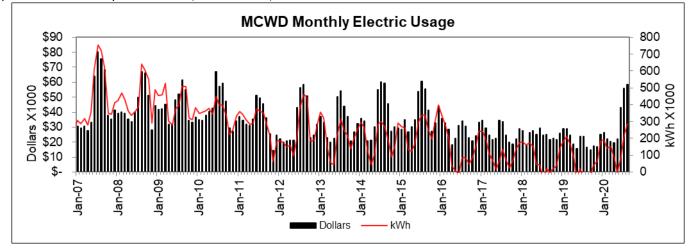
• Solar plant production

The total kilowatt hours of energy produced for the month of September was 136,190 kWh. The irradiance and plant production for September was 18% less than September 2019.



• Total electrical energy use

Monthly energy usage chart for the past 13 years through August 2020. The monthly total includes all District facilities (34 electric meters) for all water, wastewater, and administrative uses.



Maintenance Department Report

October 2020

Report Summary

The Maintenance Department's main focus for the month of September was the Tank T- 6 rehabilitation project, rebuilding clarifiers at the WWTP, metering system repairs, and preventive maintenance.

Wastewater Treatment Plant and Recycled Water Maintenance

- Performed routine maintenance including daily and weekly preventive maintenance inspections
- Replaced drive unit on Secondary Clarifier #2
- Rebuilt Primary Clarifier #2
- Replaced pressure belt on de-watering press
- Removed weeds and brush from around plant and dump station

Solar Power Plant Maintenance

• Performed general visual inspections and repairs

Surface Water Treatment Plant and Related Facilities Maintenance

• Performed preventive maintenance inspections

Groundwater Treatment Plant and Related Facilities Maintenance

- Performed daily and weekly preventive maintenance inspections
- Assisted Well 32 drillers as needed

Water Distribution System Operations & Maintenance

- Performed weekly inspections at the pressure reducing stations and monthly tank inspections
- Valve exercising: 347 valves exercised, 97% of annual goal. The District has 1,919 valves which are on a five year exercising rotation with 30 critical valves being exercised annually.
- Air relief valve inspections: 26 valves inspected, 124% of annual goal. The District has 109 air relief valves which are inspected on a five year rotating basis.
- Fire hydrant inspections: 270 hydrants inspected, 97% of annual goal. There are 559 fire hydrants in the system, which are inspected on a two year rotating basis.
- Quarterly water mainline flushing: 44 areas within the Water Distribution System where crews have identified dead end lines, 75% of annual goal
- Located and raised valves after road grading on Alexander Lane
- Worked with IT Department on GIS updates
- Performed a water tap on Hillside
- Performed 115 metering system repairs
- Repaired 2 leaking water service laterals
- Adjusted control valves as needed for area specific water usage changes and pumped out vaults
- Responded to 14 customer service calls; primarily turn off/on, check water pressure, and leaks
- Backflow annual test mailings: 1st notices for October included 85 sites and 148 hazards, 2nd notices for September included 163 sites and 198 hazards, 3rd notices for September included 59 sites and 116 hazards; currently tracking 1,779 backflow assemblies at 911 sites

Maintenance Department Report October 2020

- Backflow Solutions Inc. (BSI) conducted the state mandated 5-year District-wide survey, identifying 229 hazards that require backflow prevention assemblies be installed or repaired
- Performed annual inspection at tank T-4 vault
- Mapped meters
- Cleaned and repaired meter pits
- Pumped out Meridian pressure reducing vault and fixed leak on control valve pilot system
- Turned off water and drained lines for the winter at Sherwin Creek campground
- Tested 14 meters for flow accuracy according to AWWA standards; 10 meters failed, of which 3 passed after cleaning. The failures occurred on low flow tests where the meters under-registered usage, around 92.2% accuracy, with 95-101 being the AWWA standard.

Wastewater Collection System Operations & Maintenance

- Performed weekly inspections of the lift stations and force mains
- Sewer five year rotating scheduled cleanings and inspections: 71,654 of pipe cleaned, 99% of annual goal. There are 361,527' of sewer lines on this schedule.
- Sewer quarterly and bi-annual rotating scheduled cleanings and inspections: 30,801' of pipe cleaned, 81% of annual goal. There are 38,030' of sewer lines on this schedule. This schedule includes identified sewer lines that are in need of enhanced maintenance. Sewer lines on this schedule get cleaned two to four times a year. Some lines also have minimizer pumps that inject a grease emulsifier several times a day to help keep grease in suspension. These are monitored on an as-needed basis.
- Made several poly patch repairs to manholes with concrete/asphalt issues
- Prepared manholes on upper Forest Trail ahead of TOML paving project
- Repaired inflow and infiltration (I&I) issues at Lake George and Coldwater Campground
- Sealed manholes on Old Mammoth Road trunk line to prevent I&I
- Performed sewer TV inspections in areas where there has been construction close to District facilities
- Fabricated custom adapters for new pump to complete rehabilitation of West Mary lift station
- Performed annual inspections at 7 lift stations

Special Projects/Programs

Tank T-6 Rehabilitation

The scope of work included complete rehabilitation of both the interior and exterior of the tank. Status: Completed on schedule. Following the rehabilitation, it was a coordinated effort by staff over several days to bring the tank back on line. Monitoring of the distribution system was required while restarting controls and calibration of position indicators, as well as cleaning and repair of a clogged control valve.

Sludge Dewatering and Conveyance

In anticipation of the Benton Landfill site closure, the WWTP is upgrading the dewatering and conveyance system. Following these upgrades, the sludge will then be hauled to the landfill in Fallon NV. Status: The trailers, scales, and conveyor have been delivered with the screw press delivery pending. Once all components are on-site, installation/conversion will begin. Target completion date is 11/30/20.

Sewer Rehabilitation FY21

MCWD continues to make improvements to the sewer system. This year approximately 6,000' of sewer main will be lined and 20 manholes repaired.

Maintenance Department Report October 2020

Status: Manhole rechanneling and spraying has been completed. The Cure-in-Place-Pipe contractors delayed mobilization by one week due to health concerns related to air quality. Following the delay, work began and was completed ahead of schedule.

<u>Project</u>	<u>Scope</u>	<u>Status</u>				
Meter Replacements - Snowflower Condos	Replace 22 1.5" meters with new meter pits	Project was completed 6/19. Hot mix paving completed 9/25				
Water Service Lateral Replacements - The Trails	Replace 48 double laterals, 4 single laterals, and 5 air relief valves affecting 102 services	Work was completed on scheduled 10/8/20.				
Water System Improvement - Snowcreek Phase V	Install a 10" gate valve on the existing main line for isolation purposes	Work was completed on scheduled 10/13/20				
Water Service Lateral Replacements - Snowcreek Crest	Replace 27 double laterals, 2 single laterals, and 1 air relief valve affecting 58 services	Parts have been ordered for half of the project. Work scheduled for next season.				

Summer Construction: In-house construction projects for FY21:

Fats, Oil, and Grease (FOG) Program: Disruption of business due to COVID-19 has resulted in the permanent closure of six FSEs. Fog inspections have been on hold and should start back up in November.

	Total	Exempted	Goslyn	Conventional	Interceptors	Garbage	Violations
	Active	FSEs	Traps	Grease		Disposals	
	FSEs			Traps			
2020	80	21	21	22	11	2	0
Totals							
2019	83	21	23	26	10	2	4
Totals							

Departmental / General

- Departments held weekly safety meetings
- Attended community briefings on the Creek Fire and worked with staff to develop an emergency response plan specific to this potential hazard
- Performed weekly vehicle maintenance and general maintenance on District buildings and grounds
- Worked with IT Department on implementation of Inframap 811 underground service area software
- Assisted the Operations Department with stand-by duties and sludge runs
- Assisted other departments with feet-on-the-ground as employees work remotely during COVID-19 restrictions
- Responded to 318 USA dig alerts this year, locating MCWD water and sewer lines
- Two staff members attended Certified Backflow Testers class and passed the practical exam. Results of the written exams are pending.
- Assisted MMSA in cleaning sewer lines at Main Lodge

Finance Department Report October, 2020

Financial Department Update

Excluding the gain in value of the investment portfolio, total revenue is \$309,409 (5.7%) above the budget projection. This can be attributed to the fact that water usage and connection fee revenues are above budget by \$236,400 and \$316,431, respectively. However, water and wastewater base revenues are \$299,724 below budget, partially offsetting the increase to the overall revenue number.

The District continues to waive late fees and defer water shut-offs for non-payment, however the percentage of customers delinquent in payments is slightly below our long-term average. 70% of delinquent customers are between 30 and 60 days late.

District staff is engaged with Tyler Technologies in the implementation of new enterprise software. The system change provides an opportunity to review our business processes and implement best practices.

Work on the wastewater rate study continues and our rate consultants have provided an initial proposal for the water rate study.

Significant expenditures for the month are primarily related to capital assets, including:

- \$319,380.88 to Yellow Jacket Drilling for work on Well 32
- \$153,913.30 to Simpson Sandblasting and \$31,029.24 to MCS inspection for work on the Tank T-6 rehab project
- \$117,762.14 to Great Western Leasing and Sales for two of the three end-dump trailers required to stage and transport sludge
- \$69,940 to Ayala Engineering Inc. for manhole rehabilitation
- \$44,745.46 to Bishop Ford for a replacement van for the employee vanpool

Graphs and Tables

Details on capital expenditures are listed in Table A, operation expenses in Table B, fund balances in Table C, utility bill aging in Table D, and cash balance projection in Table E, followed by a summary of the District's investment portfolio including the monthly report of transactions.

Summary graphs of revenue and expenses are presented below.

Finance Department Report October, 2020



Finance Department Report October, 2020

Financial Reports

Table A Capital Project Management

		Capital Funds Project Summary					
		Fiscal Year: 2021					
		Spending through Sept 2020					
	Decta		0.05	EV 2021	EV 2024 VED	Dalas Daalast	Tetel Declara
FUND	Proj#	PROJECT DESCRIPTION	BRE	FY 2021 Budget		Prior Project Expenditure	Total Project Expenditure
23	6233	WWTP Sludge De-Watering and Conveya	24	652.900	102.428	Experiature	102.428
23	6013	Lift Station Radio Replacements	24	62,200	59,537		59,537
22	5272	Tank 6 Rehab	23	655,500	364,451	-	364,451
22	6228	WWTP Back-up Power and battery UPS	22	54,600	18,373	-	18,373
23	6235	WWTP Filter Bypass Pump	21	70,300	10,373	-	16,575
23	6234	WWTP Headworks/Filtration PLC Upgrade		173,500	166,474	-	166,474
23	6219	Laurel Pond Monitoring Wells	21	401,700	53,103	20,445	73,548
25	5059	Well 32	21	1,631,500	1,138,751	20,445	1,367,287
22	6035		20			228,550	
23		Rehab Secondary Clarifier #2		67,700	9,127	-	9,127
	6043	Sewer Line Rehab FY 2021	18	401,600	71,224		71,224
22	5239	Distribution System Improvements FY 20	17	689,100	514,230		514,230
22	5025	College Vault PRV	13	8,900	9,121		9,121
22	5067	Timber Ridge Pump Station Rehab	13	12,900	12,304	-	12,304
23	6011	Twin Falls Lift Station Rehab	13	36,800	37,490	-	37,490
23	6012	West Mary Lift Station Rehab	13	36,800	43,517		43,517
23	6030	Wastewater Cost of Service Study	8	25,000	13,804	14,394	28,198
22	5032	Water Cost of Service Study	8	50,000	-		-
21	8001	Upgrade ERP Software	4	258,400	2,170		2,170
23	6158	WWTP Influent Flow Meters			12,195		12,195
23	6034	Primary Clarifier #2 Rehab	20		13,047	30,455	43,502
21/31	5013	Rehab/Replace Admin Bldg		25,000	-	16,473	16,473
22	5004	LMTP Improvements		30,000	-	6,163	6,163
22	5525	Update Groundwater Model		135,100	78		78
22	5046	Center St. Monitoring Well			2,354		2,354
23	6010	Tamarack Lift Station Rehab (FY 2020)			9,000		9,000
23	6171	E. Lake Mary Lift Station Rehab (FY 2020)			9,000		9,000
		Capital Equipment					
23		Sludge hauling trailers		180,300	117,742		
22		Dump truck replacement (CARB complian	ce)	150,000			
23		Sewer camera and carrier		65,000	61,481		
22/23		Water truck replacement (CARB complian	ce)	60,000	55,839		
22		Van-pool van		45,000	44,745		
22/23		Vehicle replacement (Engineering)		36,500			
23		Pool vehicle		35,000	29,004		
22		Concrete saw		35,000	34,480		
21		Fuel dispenser replacements		20,000			
23		Primary 4 Rehab		20,000	10,556		
		Total Capital Projects and Equipment		5,979,800	3.015.624		

BRE = Business Risk Exposure

Finance Department Report October, 2020

Agenda Item: B-3 10/28/2020

Table B Revenue and Expenses

Account	YTD Actual		Better/Worse	% Diff
Billing - Water Usage	1,306,029	1,069,629	236,400	22.1%
Water Base Rates	813,751	924,459	(110,708)	-12.0%
Wastewater Base Rates	1,261,958	1,450,974	(189,016)	-13.0%
Engineering Revenue	69,376	29,776	39,600	133.0%
Miscellaneous Revenue	93,875	101,207	(7,332)	-7.2%
Permits - Connection Fees	471,110	154,679	316,431	204.6%
Taxes and Assessments	1,520,483	1,541,982	(21,498)	-1.4%
Interest Income	207,529	162,000	45,529	28.1%
Subtotal Revenue	5,744,111	5,434,704	309,406	5.7%
Investment Gain (Loss)	91,803	-	-	
Total Revenue	5,835,914	5,434,704	401,209	7.4%
Salaries & Wages	1,841,773	1,864,634	22,861	1.2%
Salaries & Wages - Board Members	9,584	12,500	2,916	23.3%
Salaries & Wages - Capital	91,688	125,739	34,051	27.1%
Employee Benefits - Group Insu	481,914	496,681	14,767	3.0%
Employee Benefits - Pension	408,413	425,173	16,760	3.9%
Employee Benefits - Workers Co	25,854	31,053	5,198	16.7%
Employer Paid Taxes	31,287	29,771	(1,516)	-5.1%
Total Personnel Expense	2,890,513	2,985,550	95,037	3.2%
Employee Engagement	6,377	19,750	13,373	67.7%
Ee Ben. PPE Unif Other	11,489	10,217	(1,272)	-12.4%
Outside Services/Contractual	115,074	117,793	2,718	2.3%
Property Tax Admin. Fee	52,510	55,125	2,615	4.7%
Sludge Disposal	78,967	120,000	41,033	34.2%
Software Licenses and Agrmnts	79,687	81,616	1,929	2.4%
IT Services	14,210	20.000	5,790	29.0%
Banking Fees	17,681	19,000	1,319	6.9%
Professional Services	124,662	179,325	54,663	30.5%
Outside Lab Services	45,906	27,625	(18,281)	-66.2%
Employee Housing Expenses	20,242	36,390	16,148	44.4%
Operating Tools	33,465	23,950	(9,515)	-39.7%
Gasoline	18,520	18,650	130	0.7%
Diesel Fuel	12,105	7,945	(4,160)	-52.4%
	73,120	70,000		-52.47%
Insurance			(3,120)	
Legal Services	28,536	61,500	32,964	53.6%
M & R - Line Repair/Equipment	56,951	105,880	48,929	46.2%
M & R - Buildings	35,129	67,500	32,371	48.0%
M&R-Vehicles	38,792	37,500	(1,292)	-3.4%
Memberships/Certifications	8,795	23,382	14,587	62.4%
Permit Materials	39,067	7,500	(31,567)	-420.9%
Operating Chemicals	91,142	127,204	36,061	28.3%
Operating Supplies	57,743	62,100	4,357	7.0%
Computer Systems/Equipment	25,800	37,500	11,700	31.2%
Postage/Freight	4,257	4,710	453	9.6%
Advertising Publications & PR	13,535	11,875	(1,660)	-14.0%
Books & Subscriptions	289	840	551	65.7%
Safety	9,885	21,305	11,420	53.6%
Permits & Licensing	15,457	16,771	1,314	7.8%
Settlement Costs	50,000	62,360	12,360	19.8%
Telephone	17,006	21,760	4,754	21.8%
Training & Meetings	2,953	42,253	39,300	93.0%
Travel Expenses	(832)	32,750	33,582	102.5%
Bank Reconciliation over/short	(3)	NA		
Darik necoriciliation overshort	(-)		7.074	0.5%
	201.826	209.200	7.374	3.5%
Utilities-Electric	201,826 3,292	209,200 15,300	7,374	
	201,826 3,292 36,772	209,200 15,300 63,750	7,374 12,008 26,978	3.5% 78.5% 42.3%

Finance Department Report October, 2020

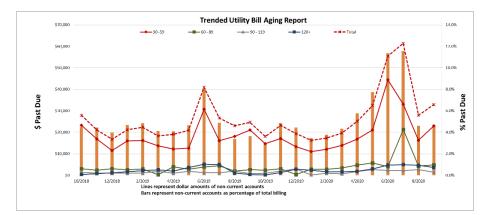
Table C Fund Balance

	0	Operating Funds		C	apital R&R Funds	5
	10	20	30	21	22	23
	Admin	Water	Wastewater	Admin	Water	Wastewater
Cash Total	860,268.33	1,142,464.73	1,023,893.39	949,496.04	8,890,051.09	6,365,715.74
Current Assets	392,080	465,516	174,025	-	23,130	10,314
Non-current Assets	-	-	-	-	-	-
Capital Assets	108	4,906	-	2,017,422	34,708,622	15,562,593
Total Assets	1,252,456	1,612,887	1,197,919	2,966,918	43,621,803	21,938,623
Current Liabilities	(95,083)	18,422	10,511	-	(62,495)	3,033
Non-current Liabilities	(327,919)	(195,493)	(170,293)	-	-	-
Assets - Liabilities	829,455	1,435,817	1,038,137	2,966,918	43,559,307	21,941,656
Target Fund Balance	190,000	1,160,000	1,260,000	1,000,000	5,964,000	3,348,000
Available Fund Balance	765,185	1,160,887	1,034,404	949,496	8,827,556	6,368,749

	Capi	tal Expansion Fu	nds	Other I	Funds	
	31	32	33	96	98	
	Admin	Water	Wastewater	Enterprise	LADWP	Total
Cash Total	1,007,873.14	1,357,856.95	469,149.78	666,634.35	368,287.77	23,186,778.05
Current Assets	-	(35)	-	8,197	-	1,073,229
Non-current Assets	-	-	-	2,463,013	-	2,463,013
Capital Assets	5,436	9,898,976	4,262,146	1,308,791	-	67,769,000
Total Assets	1,013,309	11,256,799	4,731,296	4,446,636	368,288	94,492,020
Current Liabilities	-	(265)	(29)	(9,610)	-	(135,516)
Non-current Liabilities	-	-	-	-	-	(693,704)
Assets - Liabilities	1,013,309	11,256,534	4,731,267	4,437,027	368,288	93,662,800
Target Fund Balance	1,000,000	1,045,000	288,000	500,000	375,000	16,215,101
Available Fund Balance	1,007,873	1,357,592	469,121	657,025	368,288	23,051,262

Available fund balance equals cash - current liabilities.

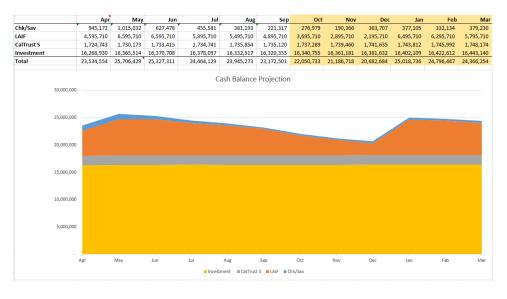
Table D Trended Utility Bill Aging Report

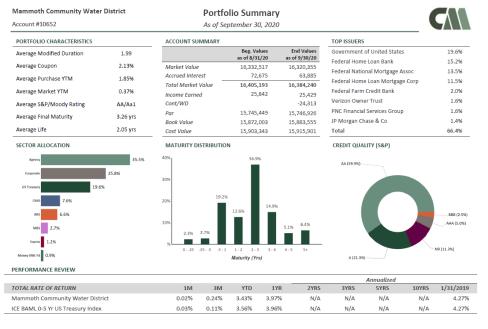


The total amount past due is \$32,876 as of September 30, 2020.

Finance Department Report October, 2020

Table E Cash Balance Projection





Account #10652



Transaction Type	Settlement Date	CUSIP	Quantity	Security Description	Price	Acq/Disp Yield	Amount	Interest Pur/Sold	Total Amount	Gain/Loss
ACQUISITIONS										
Purchase	09/01/2020	31846V203	3,542.00	First American Govt Obligation Fund Class Y	1.000	0.01%	3,542.00	0.00	3,542.00	0.00
Purchase	09/01/2020	31846V203	0.56	First American Govt Obligation Fund Class Y	1.000	0.01%	0.56	0.00	0.56	0.00
Purchase	09/08/2020	31846V203	2,968.75	First American Govt Obligation Fund Class Y	1.000	0.01%	2,968.75	0.00	2,968.75	0.00
Purchase	09/10/2020	31846V203	10,071.88	First American Govt Obligation Fund Class Y	1.000	0.01%	10,071.88	0.00	10,071.88	0.00
Purchase	09/11/2020	31846V203	85,000.00	First American Govt Obligation Fund Class Y	1.000	0.01%	85,000.00	0.00	85,000.00	0.00
Purchase	09/11/2020	31846V203	4,291.25	First American Govt Obligation Fund Class Y	1.000	0.01%	4,291.25	0.00	4,291.25	0.00
Purchase	09/12/2020	31846V203	5,031.25	First American Govt Obligation Fund Class Y	1.000	0.01%	5,031.25	0.00	5,031.25	0.00
Purchase	09/14/2020	31846V203	481.90	First American Govt Obligation Fund Class Y	1.000	0.01%	481.90	0.00	481.90	0.00
Purchase	09/14/2020	31846V203	707.17	First American Govt Obligation Fund Class Y	1.000	0.01%	707.17	0.00	707.17	0.00
Purchase	09/15/2020	31846V203	2,667.50	First American Govt Obligation Fund Class Y	1.000	0.01%	2,667.50	0.00	2,667.50	0.00
Purchase	09/15/2020	31846V203	485.00	First American Govt Obligation Fund Class Y	1.000	0.01%	485.00	0.00	485.00	0.00
Purchase	09/15/2020	31846V203	946.96	First American Govt Obligation Fund Class Y	1.000	0.01%	946.96	0.00	946.96	0.00
Purchase	09/15/2020	31846V203	402.35	First American Govt Obligation Fund Class Y	1.000	0.01%	402.35	0.00	402.35	0.00
Purchase	09/15/2020	31846V203	377.58	First American Govt Obligation Fund Class Y	1.000	0.01%	377.58	0.00	377.58	0.00
Purchase	09/15/2020	31846V203	2,291.56	First American Govt Obligation Fund Class Y	1.000	0.01%	2,291.56	0.00	2,291.56	0.00
Purchase	09/15/2020	31846V203	1,159.80	First American Govt Obligation Fund Class Y	1.000	0.01%	1,159.80	0.00	1,159.80	0.00

Account #10652



Transaction Type	Settlement Date	CUSIP	Quantity	Security Description	Price	Acq/Disp Yield	Amount	Interest Pur/Sold	Total Amount	Gain/Loss
ACQUISITIONS										
Purchase	09/15/2020	31846V203	1,325.32	First American Govt Obligation Fund Class Y	1.000	0.01%	1,325.32	0.00	1,325.32	0.00
Purchase	09/15/2020	31846V203	5,797.37	First American Govt Obligation Fund Class Y	1.000	0.01%	5,797.37	0.00	5,797.37	0.00
Purchase	09/15/2020	31846V203	8,792.49	First American Govt Obligation Fund Class Y	1.000	0.01%	8,792.49	0.00	8,792.49	0.00
Purchase	09/15/2020	31846V203	13,349.55	First American Govt Obligation Fund Class Y	1.000	0.01%	13,349.55	0.00	13,349.55	0.00
Purchase	09/15/2020	31846V203	201.04	First American Govt Obligation Fund Class Y	1.000	0.01%	201.04	0.00	201.04	0.00
Purchase	09/15/2020	31846V203	170.00	First American Govt Obligation Fund Class Y	1.000	0.01%	170.00	0.00	170.00	0.00
Purchase	09/17/2020	31846V203	615.13	First American Govt Obligation Fund Class Y	1.000	0.01%	615.13	0.00	615.13	0.00
Purchase	09/21/2020	31846V203	129.33	First American Govt Obligation Fund Class Y	1.000	0.01%	129.33	0.00	129.33	0.00
Purchase	09/21/2020	31846V203	91.65	First American Govt Obligation Fund Class Y	1.000	0.01%	91.65	0.00	91.65	0.00
Purchase	09/24/2020	78015K7C2	200,000.00	Royal Bank of Canada Note 2.25% Due 11/1/2024	106.287	0.69%	212,574.00	1,787.50	214,361.50	0.00
Purchase	09/25/2020	31846V203	1,445.02	First American Govt Obligation Fund Class Y	1.000	0.01%	1,445.02	0.00	1,445.02	0.00
Purchase	09/25/2020	31846V203	1,311.60	First American Govt Obligation Fund Class Y	1.000	0.01%	1,311.60	0.00	1,311.60	0.00
Purchase	09/25/2020	31846V203	1,215.97	First American Govt Obligation Fund Class Y	1.000	0.01%	1,215.97	0.00	1,215.97	0.00
Purchase	09/25/2020	31846V203	1,000.86	First American Govt Obligation Fund Class Y	1.000	0.01%	1,000.86	0.00	1,000.86	0.00
Purchase	09/25/2020	31846V203	690.87	First American Govt Obligation Fund Class Y	1.000	0.01%	690.87	0.00	690.87	0.00
Purchase	09/25/2020	31846V203	1,976.20	First American Govt Obligation Fund Class Y	1.000	0.01%	1,976.20	0.00	1,976.20	0.00

Account #10652



Transaction Type	Settlement Date	CUSIP	Quantity	Security Description	Price	Acq/Disp Yield	Amount	Interest Pur/Sold	Total Amount	Gain/Loss
ACQUISITIONS										
Purchase	09/25/2020	31846V203	1,631.94	First American Govt Obligation Fund Class Y	1.000	0.01%	1,631.94	0.00	1,631.94	0.00
Purchase	09/25/2020	31846V203	541.25	First American Govt Obligation Fund Class Y	1.000	0.01%	541.25	0.00	541.25	0.00
Purchase	09/25/2020	31846V203	687.50	First American Govt Obligation Fund Class Y	1.000	0.01%	687.50	0.00	687.50	0.00
Purchase	09/29/2020	31846V203	75,796.88	First American Govt Obligation Fund Class Y	1.000	0.01%	75,796.88	0.00	75,796.88	0.00
Purchase	09/29/2020	43813KAC6	85,000.00	Honda Auto Receivables Trust 2020-3 A3 0.37% Due 10/18/2024	99.985	0.38%	84,987.51	0.00	84,987.51	0.00
Purchase	09/30/2020	31846V203	2,750.00	First American Govt Obligation Fund Class Y	1.000	0.01%	2,750.00	0.00	2,750.00	0.00
Subtotal			524,945.48				537,506.99	1,787.50	539,294.49	0.00
TOTAL ACQUIS	ITIONS		524,945.48				537,506.99	1,787.50	539,294.49	0.00
DISPOSITIONS										
Sale	09/24/2020	31846V203	12,004.72	First American Govt Obligation Fund Class Y	1.000	0.01%	12,004.72	0.00	12,004.72	0.00
Sale	09/24/2020	78012KKU0	200,000.00	Royal Bank of Canada Note 2.5% Due 1/19/2021	100.727	0.22%	201,454.00	902.78	202,356.78	1,674.98
Sale	09/29/2020	31846V203	84,987.51	First American Govt Obligation Fund Class Y	1.000	0.01%	84,987.51	0.00	84,987.51	0.00
Subtotal			296,992.23				298,446.23	902.78	299,349.01	1,674.98
Call	09/29/2020	46625HNX4	75,000.00	JP Morgan Chase Callable Note Cont 09/29/2020 2.55% Due 10/29/2020	100.000	2.54%	75,000.00	796.88	75,796.88	-29.11
Subtotal			75,000.00				75,000.00	796.88	75,796.88	-29.11

As of September 30, 2020



Account #10652

Transaction Type	Settlement Date	CUSIP	Quantity	Security Description	Price 4	Acq/Disp Amount Yield	Interest Pur/Sold	Total Amount	Gain/Loss
DISPOSITIONS									
Paydown	09/01/2020	17318UAD6	0.00	Citigroup Commercial Mtg Trust 2012- GC8 A4 3.024% Due 9/10/2045	100.000	0.00	481.90	481.90	0.00
Paydown	09/01/2020	36198FAE2	0.00	GS Mortgage Securities Trust 2013- GC14 A5 4.243% Due 8/10/2046	100.000	0.00	707.17	707.17	0.00
Paydown	09/01/2020	61762MBW0	0.00	Morgan Stanley BAML Trust 2013-C10 A4Due 7/15/2046	100.000	0.00	615.13	615.13	0.00
Paydown	09/15/2020	02582JHJ2	0.00	American Express Credit Trust 2017-6 A 2.04% Due 5/15/2023	100.000	0.00	170.00	170.00	0.00
Paydown	09/15/2020	3128MEMN8	872.60	FHLMC FG G15565 3% Due 10/1/2030	100.000	872.60	74.36	946.96	0.00
Paydown	09/15/2020	3128PTJY2	398.88	FHLMC FG J13879 3.5% Due 12/1/2020	100.000	398.88	3.47	402.35	0.00
Paydown	09/15/2020	3128PTM85	373.90	FHLMC FG J13983 3.5% Due 1/1/2021	100.000	373.90	3.68	377.58	0.00
Paydown	09/15/2020	31307PEF2	2,230.75	FHLMC FG J32834 2.5% Due 9/1/2030	100.000	2,230.75	60.81	2,291.56	0.00
Paydown	09/15/2020	31307PNB1	1,053.59	FHLMC FG J33086 3% Due 11/1/2030	100.000	1,053.59	106.21	1,159.80	0.00
Paydown	09/15/2020	3132KFBZ4	1,235.68	FHLMC FG V60956 2.5% Due 9/1/2030	100.000	1,235.68	89.64	1,325.32	0.00
Paydown	09/15/2020	43811BAC8	5,773.83	Honda Auto Receivables Trust 2017-2 A3 1.68% Due 8/16/2021	100.000	5,773.83	23.54	5,797.37	0.00
Paydown	09/15/2020	47789JAD8	0.00	John Deere Owner Trust 2019-A A3 2.91% Due 7/17/2023	100.000	0.00	485.00	485.00	0.00
Paydown	09/15/2020	65478WAE5	8,765.65	Nissan Auto Receivables Trust 2016-C A4 1.38% Due 1/17/2023	100.000	8,765.65	26.84	8,792.49	0.00
Paydown	09/15/2020	65479JAD5	0.00	Nissan Auto Receivables Owner 2019-C A3 1.93% Due 7/15/2024	100.000	0.00	201.04	201.04	0.00

Account #10652



Transaction Type	Settlement Date	CUSIP	Quantity	Security Description	Acq/Disp Price Yield	Amount	Interest Pur/Sold	Total Amount	Gain/Loss
DISPOSITIONS									
Paydown	09/15/2020	89238KAD4	13,222.31	Toyota Auto Receivables Trust 2017-D A3 1.93% Due 1/18/2022	100.000	13,222.31	127.24	13,349.55	0.00
Paydown	09/21/2020	92290BAA9	0.00	Verizon Owner Trust 2020-B A 0.47% Due 2/20/2025	100.000	0.00	91.65	91.65	0.00
Paydown	09/21/2020	92348AAA3	0.00	Verizon Owner Trust 2019-C A1A 1.94% Due 4/22/2024	100.000	0.00	129.33	129.33	0.00
Paydown	09/25/2020	3137B3NX2	0.00	FHLMC K031 A2Due 4/25/2023	100.000	0.00	687.50	687.50	0.00
Paydown	09/25/2020	3137BFDQ1	522.69	FHLMC K717 A2 2.991% Due 9/25/2021	100.000	522.69	922.33	1,445.02	0.00
Paydown	09/25/2020	3138ETA55	1,227.70	FNMA FN AL8127 2% Due 1/1/2031	100.000	1,227.70	83.90	1,311.60	0.00
Paydown	09/25/2020	3138WE3R8	1,124.26	FNMA FN AS5307 3% Due 7/1/2030	100.000	1,124.26	91.71	1,215.97	0.00
Paydown	09/25/2020	3138WE5U9	908.00	FNMA FN AS5358 3% Due 7/1/2030	100.000	908.00	92.86	1,000.86	0.00
Paydown	09/25/2020	3138YDAS8	629.14	FNMA FN AY0016 2.5% Due 1/1/2030	100.000	629.14	61.73	690.87	0.00
Paydown	09/25/2020	3138YR6T0	1,877.35	FNMA FN AZ0881 2.5% Due 7/1/2030	100.000	1,877.35	98.85	1,976.20	0.00
Paydown	09/25/2020	3138YTMT8	1,544.66	FNMA FN AZ2169 2.5% Due 7/1/2030	100.000	1,544.66	87.28	1,631.94	0.00
Paydown	09/25/2020	31418BLL8	401.84	FNMA FN MA2130 3.5% Due 12/1/2029	100.000	401.84	139.41	541.25	0.00
Subtotal			42,162.83			42,162.83	5,662.58	47,825.41	0.00
Maturity	09/11/2020	24422ETB5	85,000.00	John Deere Capital Corp Note 2.45% Due 9/11/2020	100.000	85,000.00	0.00	85,000.00	0.00
Subtotal			85,000.00			85,000.00	0.00	85,000.00	0.00
Security Withdrawal	09/01/2020	31846V203	22,677.23	First American Govt Obligation Fund Class Y	1.000	22,677.23	0.00	22,677.23	0.00
Security Withdrawal	09/03/2020	31846V203	1,500.00	First American Govt Obligation Fund Class Y	1.000	1,500.00	0.00	1,500.00	0.00

As of September 30, 2020



Account #10652

Transaction Type	Settlement Date	CUSIP	Quantity	Security Description	Price Acq/Disp Yield	Amount	Interest Pur/Sold	Total Amount	Gain/Loss
DISPOSITIONS									
Security Withdrawal	09/25/2020	31846V203	136.10	First American Govt Obligation Fund Class Y	1.000	136.10	0.00	136.10	0.00
Subtotal			24,313.33			24,313.33	0.00	24,313.33	0.00
TOTAL DISPOS	ITIONS		523,468.39			524,922.39	7,362.24	532,284.63	1,645.87
OTHER TRANS	ACTIONS								
Interest	09/01/2020	46647PAH9	220,000.00	JP Morgan Chase & Co Callable Note 2X 3/1/2024 3.22% Due 3/1/2025	0.000	3,542.00	0.00	3,542.00	0.00
Interest	09/08/2020	3130AB3H7	250,000.00	FHLB Note 2.375% Due 3/8/2024	0.000	2,968.75	0.00	2,968.75	0.00
Interest	09/10/2020	3130ADRG9	400,000.00	FHLB Note 2.75% Due 3/10/2023	0.000	5,500.00	0.00	5,500.00	0.00
Interest	09/10/2020	313378JP7	385,000.00	FHLB Note 2.375% Due 9/10/2021	0.000	4,571.88	0.00	4,571.88	0.00
Interest	09/11/2020	24422ETB5	85,000.00	John Deere Capital Corp Note 2.45% Due 9/11/2020	0.000	1,041.25	0.00	1,041.25	0.00
Interest	09/11/2020	89114QCB2	200,000.00	Toronto Dominion Bank Note 3.25% Due 3/11/2024	0.000	3,250.00	0.00	3,250.00	0.00
Interest	09/12/2020	3135G0U43	350,000.00	FNMA Note 2.875% Due 9/12/2023	0.000	5,031.25	0.00	5,031.25	0.00
Interest	09/15/2020	084670BQ0	100,000.00	Berkshire Hathaway Callable Note Cont 2/15/2021 2.2% Due 3/15/2021	0.000	1,100.00	0.00	1,100.00	0.00
Interest	09/15/2020	68389XBK0	165,000.00	Oracle Corp Callable Note Cont 8/15/2021 1.9% Due 9/15/2021	0.000	1,567.50	0.00	1,567.50	0.00

Account #10652



Transaction Type	Settlement Date	CUSIP	Quantity	Security Description	Price	Acq/Disp Amount Yield	Interest Pur/Sold	Total Amount	Gain/Loss
OTHER TRANS	ACTIONS								
Interest	09/30/2020	912828T26	400,000.00	US Treasury Note 1.375% Due 9/30/2023	0.000	2,750.00	0.00	2,750.00	0.00
Subtotal			2,555,000.00			31,322.63	0.00	31,322.63	0.00
Dividend	09/01/2020	31846V203	35,615.92	First American Govt Obligation Fund Class Y	0.000	0.56	0.00	0.56	0.00
Subtotal			35,615.92			0.56	0.00	0.56	0.00
TOTAL OTHER	TRANSACTIONS		2,590,615.92			31,323.19	0.00	31,323.19	0.00

Engineering Department Report October 2020

Please see the Engineering Department Report map attached for reference.

District Projects

• Well 32 Production Well Development – Unfortunately, the well drillers have continued to encounter mechanical issues while reaming the pilot hole to 19" down to 900 feet below ground surface. The issues are related to water pressure from the confined aquifer in the sand layer that is negatively impacting the air hammer drilling technique being used. The delays are not expected to cause additional costs or prevent the drilling from being completed this construction season. We have been, and will continue to, update neighboring residents as we get more information.

Currently, staff is working on the vault design, as well as the civil, mechanical, and electrical plans for the well infrastructure, that will be at the outdoor surface. Completion of these plans is expected by the end of the year and in time to construct the work and bring the well on line in the first half of the 2021 construction season.

- Center Street Monitoring Well Two (2) potential sites on the Town of Mammoth Lakes' "The Parcel" are being vetted and one is emerging as the new preferred alternative. Conversations are moving forward with the Town and other partners (the USGS and our consultants) to fully vet the sites, prepare plans, prepare easement documents, obtain permits, and move forward with drilling the well. With their current schedule, the USGS well drillers are not available to drill the well this fall. It also appears that private well drillers are not available to expedite drilling of the well this fall either. Accordingly, the plan is to secure the site and move forward with well drilling in the spring.
- Laurel Pond Monitoring Well replacements The engineering and geological plans and specifications are complete and a Request for Bids was issued for the well drilling work. Bids are due the week of October 26th and we hope to be able to report on the results at the Technical Services Committee that week. We continue to work with the Inyo National Forest to ensure that the work will not impact archaeological resources and are hopeful that the Inyo National Forest permit will be issued shortly. Once permission from USFS is granted, and a construction agreement is secured, a notice to proceed will be issued with an anticipated completion date by the end of 2020.
- Monitoring Well BLM2 The BLM continues to work on securing two well sites near Old Shady Rest Campground for the addition of a dual nested well pair and a deep well. Well development activities are pending issuance of Special Use Permit(s) from the USFS for construction of the monitoring wells. Staff coordinated with the USGS to allow for drilling water to be disposed to the sewer, after drilling debris is settled out. This is a high priority for the USGS well drilling team and is expected to be completed by the end of the year 2020.
- Wastewater Treatment Plant Emergency Power The scope of this project is to have the existing emergency generator power additional treatment processing loads and to increase capacity and functionality during power outages. The preparation work has been completed and the remaining work will be scheduled when the plant can be depowered for an estimated six hour period; likely this coming winter.
- **Biosolids Dewatering and Hauling** New dewatering equipment has been ordered and installation by District staff is planned for this fall. Chuck Villar Construction, Inc. submitted the lowest quote for hauling

Engineering Department Report October 2020

the sludge to Fallon, Nevada. Solids hauling trailers have been delivered. The hope is to be hauling sludge to Nevada by the end of the year.

Department Activities

- **Tesla Commercial Scale Battery Offer** Tesla has approached District staff with an offer for a potential Powerpack battery system that would be funded with Self-Generation Incentive Program (SGIP) grants from the California Public Utilities Commission. Grant eligibility is dependent on critical infrastructure and significant risk of service disruptions due to Public Safety Power Shutoff (PSPS) events, among other criteria. Staff has provided Tesla with information on our power use and solar generation and they are performing preliminary engineering to determine if a project is viable. Other companies have also evaluated our power usage for a potential SGIP project, but those efforts did not result in an economically viable project.
- Waste Discharge Requirements (WDRs) Work continues with Operations and Treatment staff and consultants on requirements for effluent from the Wastewater Treatment Plant (WWTP).
- Lake Mary Dam Outlet With the assistance of Betty Hylton and legal counsel, we are presently researching the history of District operations in the Lakes Basin and are working on a formal response to the USFS letter related to several Lakes Basin items including:
 - The permit for District operations of the spillway equipment on Lake Mary Dam
 - o A new Dam Hazard Analysis for the Lake Mary Dam
 - A potential improvement project to harden the Lake Mary Dam against a historic storm event
 - Interim high flow mitigation measures, including installing a remotely operated gate to replace the one remaining radial arm gate at the Lake Mary outlet structure
- USGS-Proposed Communications Tower and Lease The USGS has received the Board's input from the August meeting and is considering coming back with more detail on their proposal to construct a communications tower on District property to upgrade their equipment and system reliability. The USGS currently leases space from the District for office and computer space, communications equipment, and GPS antennas. The office and computer space would not be changed by the proposal and the USGS wishes to include that in a new lease on the site. The project would be funded by the California Volcano Observatory. This project would require an environmental (CEQA) analysis, potentially through the Town of Mammoth Lakes Planning process, and will also require NEPA because it would be federally funded.
- **Permit Processing, Forms and Applications** Kris Roberts, Permit Official, is working with Information Services to create fillable pdf permit application forms in preparation for upcoming Tyler Energov Permit Software System. The new system will provide an opportunity for a fresh look at our permit processing workflow and is expected to result in improvements.

Engineering Department Report October 2020

<u>Permits</u>

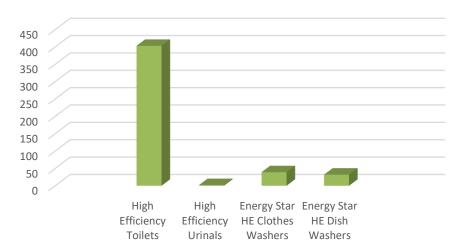
Both connection and construction permit activity has been consistent despite COVID-19 and hazardous air quality conditions. Some of the Highlights include the following:

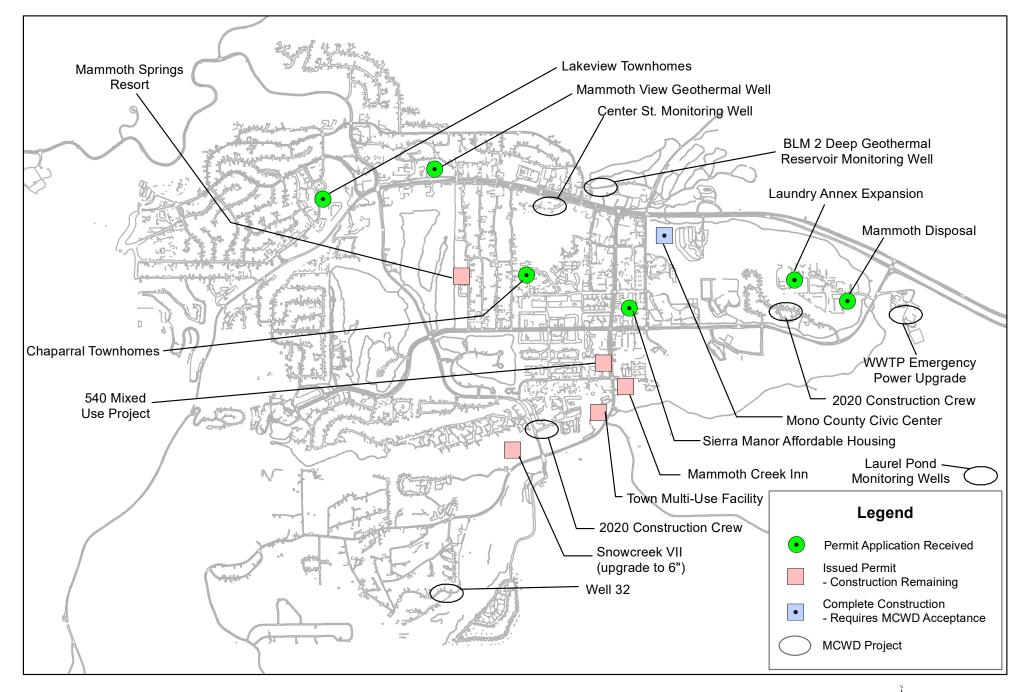
- Sierra Manor Affordable Housing Project Mammoth Lakes Housing is renovating two (2) existing commercial buildings into an 11-unit affordable housing complex with onsite parking and CALGREEN water efficiency and conservation measures.
- **Lakeview Townhomes** A 6-Unit multi-family planned unit development (PUD) project, located at 125 Lakeview Boulevard that will be constructed within 3 new duplex buildings served by a new 1.5" meter.
- Laundry Annex The commercial laundry facility in the Industrial Park needs to expand into a second building. Staff has been working with the applicant to make sure the existing meter, lateral, and sewer are adequate to serve the whole facility. The Conditions of Approval require that both buildings must install a fire suppression system and upgrade to a 6" fire service lateral. The permits have been issued and work has commenced.
- **Mammoth Disposal** With the pending closure of Benton Crossing Landfill, Mammoth Disposal is working on upgrades to their facilities in the Industrial Park to adapt them to the long-haul transfer waste management model. The transfer station is presently permitted as a small-volume facility, with a maximum acceptance limit of 15 tons per day of municipal solid waste (MSW). The planned expansion will reclassify it to a large-volume transfer station that would permit up to 500 tons of MSW per day. The scope of work shall include the construction of new facilities at the site as well as relocation of the recycling functions to the Mammoth Disposal property located at 264 Commerce Drive.



Engineering Department Report October 2020

Rebates Issued (YTD)







Mammoth Community Water District P.O. Box 597, Mammoth Lakes, CA 93546 (760) 934-2596 FAX: (760) 934-2143 Construction Permits and Projects - October 2020

Engineering Department Report

0 500 1,000 2,000 Feet

Information Systems Report October 2020

Executive Summary

MCWD staff continues implementation work with Tyler Technologies for the new Enterprise Resource Planning (ERP) software. However, progress has slowed over the past of couple weeks, as Tyler IT infrastructure incurred a significant security breach recently. Fortunately, no MCWD (or other client) systems were affected.

Work continues on the R900 Pilot Study with Ferguson/Neptune to evaluate a transition from R450 to R900 collector and endpoint meter reading technology ISD is also implementing a new cloud-based 811 USA Dig Alert interface for the infraMap asset maintenance software to allow MCWD field crews to manage alerts, meet new upcoming state requirements and positively respond to all incoming USA Dig Alert calls. Lastly, a new Pressure Zone layer and field Collector application for MCWD staff to access and update GIS meter maps in the field is being developed.

Hardware Systems

- Ongoing discussions with Ferguson/Neptune regarding pilot study to install two R900 Collectors on the MCWD AMI System; Ferguson will be onsite at the end of October to install the Bluffs R900 Collector as well as conduct a site visit at the Timber Ridge location. All R900 Collector hardware has been received. Space constraints and a significant antenna height present challenges at the Timber Ridge location, so Ferguson will need to engineer a site plan analysis before proceeding with a Collector at that location.
- Workstation Replacement Program has been delayed due to other priorities;
- Ordered and setup additional iPads under MCWD Verizon account for Mechanical Maintenance Department to access GIS and Neptune data in the field
- Ongoing hardware support, maintenance, and updates

Software Systems

- Tyler Technologies experienced a significant ransomware attack on their internal network in late September; however, MCWD continues bi-weekly implementation meetings with recently assigned Tyler Technologies project managers to continue moving the project forward. So far, none of Tyler's clients have been compromised in the security breach, and the Tyler team is working to remediate the situation and expand security protocols. MCWD staff continues to groom datasets and prepare for the InCode Financial software implementation prior to EnerGov civic utility components implementation. Full agency implementation will follow.
- Investigating unaccounted for water and estimated read issue between Neptune 360 and Springbrook; MCWD staff developing new work order process and instruction documentation to address transition from R450 to Neptune 360 and Springbrook to Tyler to capture, improve and troubleshoot problematic or missing AMI reads.
- Ongoing software support, maintenance, and updates.

Administrative

• Developed new Exchange driven COVID-19 Self-Certification Form per the Mono County Health Officer Order requiring MCWD employees to screen for COVID-19 symptoms upon arrival daily at MCWD property. Forms are electronically submitted via email daily to the Health and Safety Officer.

Information Systems Report October 2020

- Ongoing work with Engineering Department updating several Forms in preparation for Tyler implementation: Construction Permit and Fees and Charges, Email Green Code Upgrade Application, Email New Structure Connection Permit Application, Email Remodel Addition Application, and Landscape Irrigation Permit Application.
- ISD has received quotes and will undergo project planning and budget discussions over the next several months for a potential A/C Unit replacement in the MCWD Server Room.
- Archived former District Engineer profile and data; granted directory access to new District Engineer, configured hardware, phone, and email routing as needed.
- Completed Department 130 mid-year Strategic Plan update
- Continued administration of VoIP phones, iPads, laptops

Network

- Managing and monitoring VPN connections and devices as COVID-19 situation continues to evolve.
- Exchange Email and Active Directory administration, and domain whitelisting as needed.
- All network systems secure, no data loss or intrusions.

GIS

- Installed 10.6 Patch for ArcGIS Server to troubleshoot and resolve an issue with multiple attachments within the Master MCWD SDE GIS database
- Developed a new Meter Map Collector application for Mechanical Maintenance to access meter maps, GIS data, and as-built drawings, as well as edit Meter attributes and attach photos live-time in the field via departmental iPads.
- Developed new Air Release Valve (ARV) layer in MCWD Master GIS and added to infraMap asset maintenance program; re-configured inspection forms and queries to reference new ARV layer.
- Continuing to clean and assimilate Backflow Specialties Inc. (BSI) GIS data from the 2020 Backflow Survey Collector project that will serve as a tool for ongoing Backflow program administration
- Exported all necessary GIS layers to KML and delivered to infraMap for new 811 USA Dig Alert cloud software interface for infraMap asset maintenance software. The Line Maintenance Department will use this new cloud-based software to manage MCWD USA Calls and meet the January 2021 State requirement of positive response to all USA Calls. The second phase of the project will be to migrate the entire MCWD infraMap platform to the new cloud-versionwhich will take place in the coming months.
- Developing new Pressure Zone GIS layer and symbology to more accurately represent recent distribution system changes. The new layer will be reviewed and validated by Maintenance and Engineering for accuracy before pushing the layer to all future MCWD mapping applications and products.
- Troubleshot ESRI licensing issue in TV Van and resolved with newly provisioned single-use license, with District-wide three-year ESRI Enterprise License Agreement renewal upcoming as well.
- September Monthly Permits and Projects Map for Engineering Department.

Websites

- Posted all Board Meeting Minutes through 8/20/20
- Mammoth Creek Streamflow Data ending 9/30/20 posted to Surface Water page

Information Systems Report October 2020

- Updated Home Page Current Info content
- Updated Staff Email Forms and Contact page for recent staffing changes
- Posted all materials related to September Board activities
- Continued maintenance and security for all MCWD web platforms: MCWD Internet, MCWD Intranet, and MCWD GIS Portal

Personnel Services Department Report October 2020

Administration

- Continuous and ongoing activities associated with day-to-day administration, including but not limited to:
 - Administrative, organizational and operational policy development, guidelines, implementation and related day-to-day projects
 - Non-personnel and personnel-based legal matters, e.g., ADA/FEHA, COBRA/CalCOBRA, Unfair Labor Practice Charges, etc.
 - Plan Year 2021 Health & Welfare Open Enrollment
- Ongoing activities associated with classification maintenance plan
- Ongoing activities related to working with LCW on updating the District's Personnel Manual
- Legislative/Client Update 10/2020 (provided by LCW/CSDA):
 - None to report at this time

Workforce Planning

- Ongoing facilitation of contract extra help needs (Maintenance Department) filled by Sierra Employment Services
- Ongoing facilitation of Maintenance Department recruitment due to promotion
- Effective Tuesday, 09/29/2020, please welcome Sarah E. Minich, Laboratory Technician in the Operations Department
- Ongoing monitoring of FMLA/CFRA determinations processed for statutorily protected leave and ADA/FEHA accommodation for some departments
- Ongoing monitoring of Families First Coronavirus Response Act (FFCRA) and related regulation updates
- Attend Timberline HOA 2020 Annual Meeting (via online) 09/19/2020
- Attend/facilitate L'Abri COA Regular Board Meeting (via online) 10/20/2020

Risk/Safety/Training

- Risk/Safety:
 - Process safety tailgate and wellness activity logs for 10/2020 safety incentive program
 - Monthly restock of Cal/OSHA compliant first aid safety kits at all locations
 - Continuous and ongoing activities associated with the Injury and Illness Prevention Program policy development and guidelines
 - Continuous and ongoing activities associated with manual to electronic conversion of Cal/OSHA required Hazard Communication Safety Data Sheets (SDS)
 - Claims received and/or processed:
 - None received or processed
- Training:
 - Webcasts/onsite/offsite training processed, provided, attended, and/or proctored this month:
 - LCW CVERC Moving Into the Future: Telecommuting and Remote Work (09/16/2020)
 - ACWA JPIA Political Speech in the Workplace Webinar (09/17/2020)
 - > ACWA JPIA COVID-19 Reporting and Workers' Compensation (09/28/2020)
 - LCW CVERC Labor Code 101 for Public Agencies (10/07/2020)
 - LCW New Changes to CFRA SB 1383 What You Need To Know (10/15/2020)

Regulatory Support Services October 2020

Regulatory

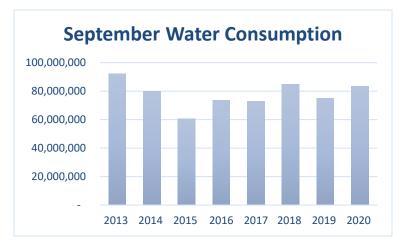
Lakes Basin Hazardous Fuels Reduction Project (Project)

Due to forest conditions and lack of response from the Department of Industrial Relations regarding prevailing wage requirements, the Project has been postponed to Fall 2021.

Urban Water Management Plan (UWMP) 2020

Every five years an UWMP is required by the Department of Water Resources for any supplier with more than 3,000 urban connections or providing more than 3,000 acre feet annually. These plans support the suppliers' long-term resource planning to ensure that adequate water supplies are available to meet existing and future water needs. The plan will assess the reliability of sources over a 20-year planning time frame, describe demand management measures, water shortage contingency plans, report on compliance with SB7 (20 percent reduction per capita by 2020), among other topics.

Preparation for the District's 2020 UWMP has begun. Given the length and detail of the plan, a schedule has been developed to keep the District on track for the July 2021 due date.



Conservation

MCWD Customer Water Consumption Water demand for irrigation in September varies based on weather. September 2020 was dry, receiving only .10 inches of precipitation for the month. Total demand in September 2020 was 85,399,000 gallons, which is down when compared to the state's baseline year of 2013, and up when compared to last year's demand.

Irrigation Violations

With the irrigation season coming to an end, staff will review strengths and weaknesses of the 2020 program and plan for the 2021 season accordingly. Specifically, review will be completed to address how to allocate staff time more efficiently to address MAWA exceedances. Overall, irrigation regulations were well received and followed by the community.

Fiscal Year	1 st Violation	2 nd Violation	3 rd Violation
Single Family Home	149	26	0
Commercial	9	3	0
Condo	33	13	4

Monthly Leaks

Leak Calls by Customer C	lass
Single Family Home	36
Multi-Family Res.	1
Other	2

Leak occurrences will continue to decline as customers winterize their irrigation systems. Efforts will now focus on identifying indoor leaks and leaks related to frozen pipes. WaterSmart developed a new feature that allows a customer to set specific thresholds for their water consumption. If set correctly, this can notify customers of leaks prior to being contacted by the District.

Regulatory Support Services October 2020

Rebate Program	
----------------	--

Fiscal Year	2021	2020	2019
Applications Processed	97	236	212
High-efficiency Toilets	145	378	301
Clothes Washers	13	23	33
Dishwashers	19	13	N/A
Estimated Annual Savings (gallons)	979,530	2,101,514	1,862,296
Rebate Awards	\$34,689	\$80,513	\$65,645

Public Affairs and Outreach

Public Outreach

The District drafted a letter to update the agencies that provided funding for the Lakes Basin Hazardous Fuels Reduction Project. The letter will be sent in October informing those agencies that the project has been postponed until fall 2021.

In September, a press release went out to assure the community that the District was prepared to support fire suppression needs, if necessary.

Customers were reminded to prepare for winter with the FaceBook post shown on the right.

Conservation Advertisements

Regular print Conservation

Mammoth Community Water District

Do not end up with a garage like this...prepare your Mammoth property for freezing temperatures! Read tips from MCWD by clicking the link below.

https://mcwd.dst.ca.us/assets/mcwd-winterizing-tips.pdf



advertisements will end in October. Radio ads will continue through the winter season to keep customers abreast of District related activities.

Public Information Officer COVID-19

The District is staying informed of changes to County, State, and federal regulations related to the pandemic. We are participating and listening to local meetings to ensure the District is up-to-date on information in our community regarding the COVID-19 pandemic.

Creek Fire

District staff reviewed the MCWD Emergency Response Plan and identified the Incident Command team accordingly. Local agencies were made aware of the proper line of communication with the District during a fire emergency. Regular briefings are attended to ensure the District is aware of the fire activity and prepared to support fire suppression activities, should it become necessary.

General Manager's Report October 2020

The General Manager's report is designed to summarize important District activities and to highlight developments that may require Board action in the future.

A key activity for the month has been monitoring community briefings on the Creek Fire and working with staff to develop an emergency response plan specific to this potential hazard. Other key activities included; Employee Engagement Survey results presentation, mid-year update of the District's Strategic Plan, mid-year budget review and forecast, capital project support, working with local agencies to secure additional groundwater monitoring, continuing to monitor COVID-19 related issues and workforce planning.

Departmental / General

Employee Engagement Survey

The District recently completed an Employee Engagement Survey, which included 52 questions in 9 categories, 6 questions in an engagement index, 1 demographic question and 2 open ended questions. Overall the survey results were very favorable showing the District to be above both public and private sector benchmarks with 100% of District staff participating in the survey.

Staff Resources and Management

- Sarah Minich applied for and has accepted the position of Lab Technician in the Operations Department. Sarah has been working with District as a lab technician through Sierra Employment Services the past several months. The vacancy was due to an announcement from Blair Hafner, our lab technician of 34 years, who recently announced that she will be retiring this fall.
- Exploring long-term workforce planning strategies with the Maintenance Superintendent to fill a vacant position in the Treatment Plant Maintenance Division. Interviews of qualified candidates were conducted for the Plant Maintenance Mechanical Technologist; an offer has been accepted and the candidate is presently working through the on-boarding process.
- Exploring long-term workforce planning strategies with the District Engineer
- Continued monthly Engineering, Operations, and Maintenance (EOM) collaborative meetings, reporting on and tracking progress for current and future capital projects and programs

COVID-19 Response

- The District continues to follow County and State guidelines related to COVID-19. Management staff are staying current with the dynamic situation by participating in and monitoring local, State, and Federal meetings. The District is currently operating under Risk Level #2 of the District's COVID-19 Risk Minimization and Outbreak Response Plan. Risk Level #2 provides for the following:
 - Maintaining essential water and wastewater services to the community
 - District front reception area is open to the public with modifications per Mono County Business Guidelines. All other offices are closed to the public or available by appointment only.
 - \circ $\;$ District staff working a mix of remote, on-call, and normal schedules
 - o Following daily testing and social distancing directives
 - o Face coverings are required in all building common areas
 - Daily sanitizing of hard surfaces in common area work spaces

General Manager's Report

October 2020

Management continues to focus on staff communications, utilizing Zoom video conferencing to conduct a range of District meetings.

Water and Wastewater

Total water produced in September 2020 was 94.5 million gallons, down from 123.8 million gallons in August 2020, and up from 80.4 million gallons in September 2019. The average daily demand was 3.15 million gallons, with 51% coming from surface water and 49% from groundwater.

September stream flow requirements for Mammoth Creek were 5.5*cfs*. Actual flows averaged 5.7*cfs*, ranging from 4.9 to 7.0*cfs*. October flow requirements remain at 5.5*cfs*. As of October 1st Lake Mary has a balance of 273 acre feet, which is 45% of the District's surface water storage capacity.

September average daily wastewater flows were 1.03 million gallons for a total of 31 million gallons for the month.

Financial Management

Overall District revenue continues to be up compared to budgeted projections, with increased water usage and connection fees being the main drivers. This is compared to expenses which continue to track below budgeted amounts.

Finance Department activities over the past month included; completing the FY21 mid-year budget review and forecasting process; continued discussions with Raftelis Financial, Inc. regarding the completion of a Wastewater Rate Study by the end of 2020 and working with Information Services on the integration of the new enterprise software from Tyler Technologies.

Districts Contracts and Agreements

The District plans to sign an agreement with the USGS for continued quarterly groundwater sampling and analysis in addition to development of a new groundwater monitoring well. The annual agreement has historically covered cost sharing between the USGS and MCWD for groundwater monitoring and analysis related the CDIV project. This year's agreement also includes the cost for development of a new groundwater monitoring well in the Center Street area. Cost for water-quality sampling and analysis is \$95,100 and the cost of drilling a 750' deep monitoring well is estimated at \$352,686. The USGS anticipates contributing \$17,593, subject to availability of cooperative matching funds. The total cost to the District of \$430,193 was included in the District's amended and approved FY21 capital budget.

Other Departmental Activities

- Operations Department staff continue to monitor water and wastewater production for compliance with all regulations
- The Maintenance Department continues to meet their maintenance goals and requirements for the 2020 calendar year, in addition to a full construction schedule
- The Engineering Department continues to support the many active and planned construction projects at the District and throughout the community. This includes work on two well projects; Well #32 and Laurel Pond monitoring wells, as well as planned improvements to the WWTP sludge hauling and dewatering

General Manager's Report October 2020

process.

- The Personnel Services department is presently working with the District's labor councel on bringing the Personnel Manual up to date with current requirements
- The Information Services Department continues the work on the Tyler Technologies enterprise software integration and to support all departments as needed
- The Administrative and Regulatory Support Services division has started work on the District's Urban Water Management Plan (UWMP) and has prepared a schedule to keep the plan on track for completion by its due date of July 2021. An UWMP is required every five years by the Department of Water Resources for any supplier with more than 3,000 urban connections or providing more than 3,000 acre feet annually. Staff also continue to provide regulatory and public outreach support as needed.

Projects/Related

Well 32

Construction and testing of the Well #32 exploratory borehole was completed in July. Work is now underway to develop the borehole as a production well for inclusion to the District's water distribution system. The decision was made to move forward with production well development after test results estimated production flows at 1,500 gpm and also showed good water quality. Drilling work will continue through this November with final work at the well site scheduled for spring/summer 2021.

MCWD Water Discharge Requirements

The Lahontan Regional Water Quality Control Board's (LRWQCB) notified MCWD staff of their intent to review and update the District's Waste Discharge Requirements (WDRs) for effluent from the Wastewater Treatment Plant. District staff are currently engaged with consultants and have responded to Lahontan's administrative draft WDR.

Geothermal/Groundwater Monitoring/Proposed CD IV Expansion Project

BLM staff have applied for special use permits from the USFS and are continuing to move forward with development efforts for two wells near Old Shady Rest Campground. BLM's expanded groundwater monitoring plan calls for the development of three monitoring wells, two near Old Shady Rest Campground and a third well In the Center Street area, just south of Main Street. To complete the monitoring plan, BLM staff requested the District's assistance in developing the third well near Center Street.

As a result of BLM's request for assistance with well development on Center Street, the District's Board approved a budget amendment to fund the Center Street monitoring well. The approved funding has allowed District staff to start working to secure a site for the well, which will put the Center Street well on a parallel development track with that of the two BLM wells.

ORMAT continues to report that they are planning to have CD IV on line by late 2021 or early 2022. The first two production wells are planned to be developed in the Shady Rest Park area off Sawmill Road. ORMAT has also provided the District with a signed Non-Disclosure Agreement (NDA). The agreement allows the District to view additional proprietary data from ORMAT providing a clearer picture of the groundwater aquifer system in our area.

The additional groundwater monitoring is a result of District staff's continued efforts working collaboratively with

General Manager's Report October 2020 Agenda Item: B-8 10-28-2020

local agencies to maintain efforts to establish adequate groundwater monitoring for any notable effects from increased pumping as proposed by ORMAT's CD IV expansion project. BLM staff stated at the last GMRP meeting that, once completed, the additional monitoring wells will be added to the existing Groundwater Monitoring and Response Plan (GMRP), which is a requirement of the CD IV geothermal expansion project in Basalt Canyon. The additional monitoring and baseline data will allow for better monitoring for any notable departures from baseline pressure, temperature, and water chemistry. If notable departures from baseline data are detected it would trigger a data review and analysis led by the BLM in consultation with ORMAT, MCWD, USGS, USFS, and GBUAPCD. The next GMRP meeting is scheduled for November 2020.

USGS-Proposed Lease Extension

The USGS received the MCWD Board's input from the August meeting and is considering coming back with more detail on their proposal to construct a communications tower on District property for upgrading their equipment and system reliability. The USGS recently received a two year lease extension from the District for office space and communications equipment they are currently utilizing. Moving forward the District will be working with the USGS to develop a new long- term lease agreement which would account for present operations and any identified additions.

Lake Mary Dam USFS Hazard Analysis

In April 2020 the USFS presented MCWD staff with a new Dam Hazard Analysis for the Lake Mary Dam. The topic was then brought to the MCWD Board for discussion and direction. Discussion revolved around potential District participation in a basin-wide study, USFS improvement project which would harden the Lake Mary Dam against a historic storm event and interim high flow mitigation measures. As a result of direction from the Board, staff reached out to the USFS regarding the benefits of installing a remotely operated gate at the Lake Mary outlet structure as a mitigation measure; replacing the one remaining radial arm gate. Staff also communicated to the USFS that they would need to see a more shovel ready project before considering participation in a basin-wide study. Recently the USFS has responded to the District on a number of Lakes Basin items including the permit for District operations of the spillway equipment on Lake Mary Dam. The District formally responded to the USFS and will be working with USFS staff on solutions for resolving this issue.

AGENDA ITEM

Subject: Quarterly Water Supply Update

Information Provided By: Clay Murray, Operations Superintendent

Background

Due to the sustained low snowpack resulting in multi-year drought conditions from April 2012 through 2015, at the recommendation of staff the Board implemented various levels of water restrictions to conserve water supplies. With the record drought recorded in the winter of 2014-15, the Board implemented Level 3 water conservation measures in April, 2015 through April, 2017. After a massive winter in 2017 the Board modified the conservation level to Level 0 and requested the Water Supply Update be produced on a quarterly basis.

Discussion

Staff reviewed the status of both surface water and groundwater sources, and compared the available supplies against historical demands on a monthly basis. From this analysis staff projected demands and our ability to meet those demands for the 4th quarter of 2020.

Surface water: Surface water from Lake Mary provided 36% of our supply in the July – September quarter. The flows in Mammoth Creek remained above the requirement 72% of the time during the quarter resulting in 184 ac/ft of usage from storage. Currently, Lake Mary is 3.07' from full with 273 ac/ft in storage. The rehabilitation of our Clearwell (Tank 6 or T6) was completed and returned to service in late September. Surface water will be utilized as the primary supply while available during the 4th quarter of 2020.

Groundwater: Staff have been closely tracking groundwater levels in all nine of the District's production wells and have observed recharge over the last year, especially in the Snowcreek Basin. Groundwater production Wells 1, 6, 10, 15, 16, 17, 18, 20, and 25 are operating as expected. With surface water as the primary supply there is the potential for additional recharge during the fall when precipitation occurs.

Demand: Consumption of water for the previous quarter was as follows.

July, 310 ac/ft August, 312 ac/ft September, 245 ac/ft The total demand for this quarter was 867 ac/ft. This was 4 ac/ft or 0.4% more than the same period in 2017 and 57 ac/ft or 6% less than the same period in 2011. This demand was 42 ac/ft or 5% more than the projected demand of 825 ac/ft.

Demand Projections: The demand projection for the October – December quarter is based on the 2011 – 2018 average of 336 ac/ft. The monthly usage forecasts are as follows.

October, 125 ac/ft

November, 88 ac/ft

December, 123 ac/ft

Conclusion and Recommendation

In conclusion the surface and groundwater supplies are projected to meet normal demands as estimated. Current consumption is on par with the 2011 – 2018 averages and the current water supply for both surface and groundwater are more than adequate to meet these demands. Staff will continue to monitor supply and demand and provide updates to the projections and recommendations on an as-needed basis until the next Quarterly Water Supply update in January 2021.

Fiscal Impact

None

Requested Action

No action is recommended at this time.

AGENDA ITEM

Subject: Fiscal Year 2021 Mid-Year Budget Review

Information Provided By: Jeff Beatty, Finance Manager

Background

Each fiscal year at the six-month mark the District reviews the status of revenue and expenses to evaluate performance against the budget. The review provides the opportunity for any necessary course corrections and provides feedback in preparation of next year's budget.

Discussion

The 2020-2021 budget was adopted with the expectation that expenses would exceed revenue by \$1,124,900 and that amount would be withdrawn from our reserve funds. At the six-month mark, the projection for the fiscal year is for expenses to exceed revenue by approximately \$155,300. This amount will be drawn from our reserves.

Projections for year-end totals have been made based on historical experience with the timing of revenue and expenses. If revenues and expenses are generally even throughout the year, a straight-line projection was made from the 6-month total to the end of the year. If revenue and expenses are expected to be loaded either towards the beginning or end of the year, appropriate adjustments were made to the projections. If expenses are predictable as budgeted, the budgeted amount was used as the projection.

The state-mandated response to the COVID-19 virus has had both positive and negative effects on the yearto-date budget. Some components of revenue have been negatively affected, with reductions in some expense categories.

				Projected	Projected Percentage
	Budget	Year-to-date	Projection	Better/Worse	Variance
Revenue	14,601,600	5,847,849	14,921,900	320,300	2.2%
Personnel Expense (excl. Capital Labor)	5,756,200	2,798,825	5,686,500	69,700	1.2%
Operating Expense	3,611,500	1,452,289	3,296,600	314,900	8.7%
Capital Expense	6,358,800	3,015,624	6,094,100	264,700	4.2%
Reserves	-1,124,900		-155,300	969,600	

Revenue

Revenue is projected to end the year approximately \$320,300 (2.2%) above budget. The largest components of change are:

- Water use revenue expected to end the year about \$236,400 above budget
- Water and wastewater base revenue expected to end the year about \$299,600 below budget

• Connection fee revenue expected to end the year about \$276,600 above budget. This amount is due primarily to a single 6-inch meter connection. Connection fee revenue is assigned to the expansion funds to pay for new infrastructure required to serve new customers

The other components of revenue are each projected to end the year close to their budgeted amounts and collectively about \$106,900 above budget.

Table A. below provides details for the revenue projections.

Personnel expense

Personnel costs are expected to be approximately \$69,700 (1.2%) below budget at the end of the year. Factors affecting the total are retirements which increase cost because of leave cash-outs and position overlaps, and vacant positions which reduce costs while the recruitments are completed.

Operating expense

Finance staff, in collaboration with department managers, conducted a detailed analysis of the mid-year operating budget status, evaluating planned and potential expenses for the remainder of the year. Overall, operating expenses are projected to end the year approximately \$314,900 (10.1%) below budget.

- Budgets for legal expenses and maintenance/repair expenses include planned expenses and provide allowance for unexpected expenses. So far this year, expenses in these categories are below budget
- Sludge disposal expenses were reduced as a result of low occupancy in town in the first three months of the fiscal year
- Training and travel expenses are projected at a significant savings as almost all training is being held virtually. Expenses for safety training are reduced for the same reason.
- Software licenses expenses are higher than budgeted as a result of the move to a new enterprise software platform and the addition of significant new functionality

Table B. below gives the projected FY 2021 totals for operating expenses.

Capital expenditures

The projected capital budget is expected to end the year under budget approximately \$32,600. Work on capital projects has generally proceeded as scheduled this summer, with some projects expected to complete under budget, some projects still in process, and some projects either over budget, or not included in the original budget.

- The Tank 6 Rehab, Water Distribution System Improvement, and Enterprise Software projects are expected to be completed under budget this year.
- Work on Well 32 is ongoing, but delays will push some expenses into fiscal year 2022. In addition, an unexpected sand layer required a change in the drilling process and added additional expenses.
- The Center Street Monitoring Well project was approved by the Board mid-year when the opportunity came to complete this component of the monitoring program for geo-thermal effects in our groundwater supply

Table C. below provides fiscal year-end projections for the capital budget.

Fiscal Impact

Projections indicate that expenses will exceed revenue by \$155,300 and this amount will be drawn from our reserves. Because of higher than expected contributions to reserves in prior years, the District's reserves will remain above our policy targets, and funds will continue to be available for operations and capital projects in the future.

Requested Action

Review of the mid-year status and projections and provide direction for any strategic or operational changes.

Table A.

Acct-Descr	Budget	YTD Total	Year-end	Variance
			Projection	
4000-Billing - Water Usage	1,488,646	1,306,031	1,725,000	236,354
4010-Water Base Rates	1,848,917	813,772	1,738,300	-110,617
4030-Wastewater Base Rates	2,809,947	1,261,987	2,621,000	-188,947
4033-Late Charges	31,122	-127	0	-31,122
4040-Laboratory Fees	48,565	19,306	47,400	-1,165
4060-Labor/Equipment Charges		2,098	2,100	2,100
4065-Housing Rents	80,400	44,952	89,900	9,500
4067-Carpool Vehicle Rent		1,248	2,500	2,500
4070-Permits - Plan Check	12,326	12,542	25,100	12,774
4080-Permits - Inspection	6,971	3,761	7,500	529
4100-Permits - Connection Fees	309,358	471,110	586,000	276,642
4130-Permits - FOG	3,774	3,200	3,200	-574
4140-Permits - Meters	36,155	52,306	58,300	22,145
4160-Permits - Construction Fee	4,099	767	1,500	-2,599
4200-Other Revenue	38,553	18,949	37,900	-653
4201-Taxes and Assessments	7,558,734	1,520,483	7,518,700	-40,034
4205-Gain on Sale of Invest/Surplus		4,250	11,300	11,300
4206-Interest Income	324,000	299,332	434,300	110,300
4210-Administrative Revenue		11,882	11,900	11,900
Grand Total	14,601,567	5,847,849	14,921,900	320,333

Table B.

			Year-end	Projected
Acct-Descr	Budget	YTD Total	Projection	Variance
6023-Employee Engagement	29,500		17,686	11,814
6024-Employee PPE/Unif	20,434		18,921	1,513
6100-Outside Services	155,585	115,074	138,964	16,621
6101-Property Tax Admin Fee	220,500	,	220,500	10,021
6102-Sludge Disposal	240,000		193,967	46,033
6105-Software Licenses and Agrmnts	139,232	,	195,362	-56,130
6106-IT Services	40,000	,	40,000	0
6108-Banking Fees	38,000	,	38,000	0
6110-Professional Services	358,650	,	338,185	20,465
6111-Outside Lab Services	55,250	,	73,531	-18,281
6115-Employee Housing Expenses	72,780	,	44,242	28,538
6120-Operating Tools and Equipment	47,900	,	52,936	-5,036
6125-Gasoline	37,300	,	36,623	677
6126-Diesel Fuel	15,890		20,050	-4,160
6130-Insurance	140,000		146,240	-6,240
6140-Legal Services	123,000	,	92,325	30,675
6145-M & R - Line Repair/Equipment	211,760	,	147,463	64,297
6150-M & R - Buildings	135,000	,	112,987	22,013
6155-M & R - Vehicles	75,000	,	77,167	-2,167
6160-Memberships/Certifications	46,764	8,795	46,487	277
6165-Permit Materials	15,000	39,067	46,567	-31,567
6179-Operating Chemicals	212,006	91,142	209,006	3,000
6180-Operating Supplies	124,200	57,743	126,099	-1,899
6181-Computer Systems/Equipment	75,000		77,924	-2,924
6185-Postage/Freight	9,420	4,257	8,204	1,216
6190-Advertising Publications & PR	23,750	13,535	23,837	-87
6192-Books & Subscriptions	1,680	289	1,702	-22
6200-Safety	26,610	9,885	13,810	12,800
6205-Permits & Licensing	83,853	15,457	83,803	50
6207-Settlement Cost	62,360	61,882	61,882	478
6210-Telephone	43,520	17,006	43,282	238
6215-Training & Meetings	84,505		14,152	70,353
6220-Travel Expenses	65,500	-832	2,418	63,082
6230-Utilities - Electric	418,400	201,826	422,991	-4,591
6231-Utilities - Propane	35,700	3,292	35,700	0
6237-Water Conservation	127,500	36,772	73,544	53,956
Total	3,611,549	1,452,292	3,296,557	314,992

Table C.

			Projected	
		FY 2021 YTD	Year-end	Projected
PROJECT DESCRIPTION	FY 2021 Budget	Expenditure	Total	Variance
WWTP Sludge De-Watering and Conveyance	652,900	102,428	652,900	C
Lift Station Radio Replacements	62,200	59,537	59,537	2,663
Tank 6 Rehab	655,500	364,451	434,451	221,049
WWTP Back-up Power and battery UPS	54,600	18,373	54,600	C
WWTP Filter Bypass Pump	70,300		70,300	C
WWTP Headworks/Filtration PLC Upgrade	173,500	166,474	166,474	7,026
Laurel Pond Monitoring Wells	401,700	53,103	401,700	C
Well 32	1,631,500	1,138,751	1,938,751	-307,251
Rehab Secondary Clarifier #2	67,700	9,127	29,127	38,573
Sewer Line Rehab FY 2021	401,600	71,224	401,600	C
Distribution System Improvements FY 2021	689,100	514,230	564,230	124,870
College Vault PRV	8,900	9,121	9,121	-221
Timber Ridge Pump Station Rehab	12,900	12,304	12,304	596
Twin Falls Lift Station Rehab	36,800	37,490	37,490	-690
West Mary Lift Station Rehab	36,800	43,517	43,517	-6,717
Wastewater Cost of Service Study		13,804	16,804	-16,804
Water Cost of Service Study	50,000	-	50,000	0
Upgrade ERP Software	258,400	2,170	164,000	94,400
WWTP Influent Flow Meters		12,195	12,195	-12,195
Primary Clarifier #2 Rehab		13,047	13,047	-13,047
Rehab/Replace Admin Bldg	25,000	-	0	25,000
LMTP Improvements	30,000	-	23,837	6,163
Update Groundwater Model	135,100	78	78	135,022
Center St. Monitoring Well		2,354	352,354	-352,354
Tamarack Lift Station Rehab (FY 2020)		9,000	9,000	-9,000
E. Lake Mary Lift Station Rehab (FY 2020)		9,000	9,000	-9,000
Meter System Improvements	50,000		0	50,000
Contingency for Unplanned Capital Projects	62,500		0	62,500
Employee Housing	165,000		0	165,000
Capital Equipment				
Sludge hauling trailers	180,300	117,742	176,613	3,687
Dump truck replacement (CARB compliance)	150,000		135,000	15,000
Sewer camera and carrier	65,000	61,481	61,481	3,519
Water truck replacement (CARB compliance)	60,000	55,839	55,839	4,161
Van-pool van	45,000	44,745	44,745	255
Vehicle replacement (Engineering)	36,500		0	36,500
Pool vehicle	35,000	29,004	29,004	5,996
Concrete saw	35,000	34,480	34,480	520
Fuel dispenser replacements	20,000		20,000	C
Primary 4 Rehab		10,556	10,556	-10,556
	6,358,800	3,015,624	6,094,135	264,665

AGENDA ITEM

Subject: FY 2021 Strategic Plan Mid-Year Update

Information Provided By: Mark Busby, General Manager

Discussion

The District's fiscal year begins on April 1. Prior to the start of each fiscal year, the MCWD Board of Directors adopts a strategic plan that coordinates with the annual budget. The plan has been developed by staff with input from the Board and provides a roadmap for staff to prioritize activities.

Midway through the fiscal year staff review and evaluate progress on meeting the goals and objectives laid out at the beginning of the fiscal year and also consider if any additions are required.

The attached Strategic Plan Update is laid out by Functional Group. The *"Status"* column has been updated to indicate if the metric has been *"Completed"*, *"Incomplete"*, *"On-going"*, or *"Not Started"*. Staff have provided comments to detail how a particular objective or metric has evolved during the course of the first six months of the fiscal year and what is potentially planned over the next six months.

Requested Action

Review and comment.

Mammoth Community Water District ~ FY 2021 Strategic Plan

		Water Resource Management &	ria	nnın	<u>g</u>				
<u>Strategic Objectives</u>		Metrics for Progress	<u>Status</u>	<u>A/O 1 2</u>	<u>3 4</u>	<u>5 1</u>	10 <u>Comments</u>		
1 Secure adequate future water supply	GH	a. Exploratory test well at Snowcreek Golf Course	С	X			Well 32 is now in the product		
	GH	b. Snowcreek Production Well	1	X			Well 32 construction and dev stalled and the well brought		
	GH/MB	c. Property acquisition for new well sites	0	x		-	John Pedersen handed off th		
	GH	d. Drill exploratory boreholes for replacement wells	N	X	XX	x	Pending site acquisition.		
	JBk/CM	e. Continue to access & maintain prescriptive easement for TPM 10-001 property	0	X			MCWD staff continue to utili		
	CM	f. Monitor Dry Creek drainage	0	Х			Continued monitoring occurs		
	BH	g. Develop water shortage contingency plan	1	X			Plan will incorporate current for guidance.		
2 Conserve water	BH	a. Advertisements & press releases to educate the community re water conservation practices & issues	0	х			Consistent campaign in place		
	ВН	b. Enforce water conservation regulations	0	x			Continued outreach utilizing compliance.		
	BH/GH	c. Review TOML projects affecting water demand	Ο			+	Engineering staff attends TO		
	BH	d. Plan and prepare for new State water conservation regulations to ensure compliance is met or exceeded	1	X			Continue to prepare and plar		
	ВН	e. Expansion of MCWD rebate program	1	x			Proposal of "Cash for Grass"		
³ Balance production & use of surface water, groundwater &	CM	a. Optimize recycled water, groundwater and surface water treatment processes	0	х		-	District had record year for re		
recycled water						\perp	upgrades. Groundwater is op		
	CM	b. Maintain awareness of recycled water (RW) expansion opportunities	0				RW deliveries to golf courses and RW regulations; Continu		
4 Protect water resources from Casa Diablo IV project impacts	MB/GH/BH	a. Secure an adequate monitoring and mitigation plan	- I	x			Collaborative efforts continu		
	MB/GH/BH	b. Construction and monitoring of a second deep and shallow monitoring well pair	1	x			USGS plans to complete BLM secured for the Center St Mc		
5 Effective Water Resource Data management & reporting	СМ	a. Standard work flow updated for continued annual data input, reporting support	1	X		-	Evaluating reporting requirer		
	JBt	b. Provide monthly MAWA reports during irrigation season with data from metering/billing software	0	x			Provided to conservation stat		
6 Stay informed of local, regional and State water resource issues	BH	a. Attend/participate in group and administrative meetings	0	х		+	Continue to attend meetings		
	ВН	b. Provide input for effective, region-specific goals & objectives to regional water-resource groups & DWR	О	x			Continue to attend meetings		
	MB/BH	c. Engagement with CASA, ACWA, DWR, SWRCB, and electeds	О	x		-	Maintain relationships thoug		
	GH/BH	d. Review TOML project applications	0	X			Attending TOML DRC bi-wee		
	MB/GH/BH	e. Evaluate MCWD ability to serve MMSA with future water & wastewater needs	0	Х			MMSA has not contacted MC		
7 Lakes Basin Watershed Protection	BH	a. Fuels reduction	1	X		T	Project completion pending of		
	BH	^{b.} Watershed Sanitary survey (Lakes Basin)	N	x			Review of previous WSS unde		
	JBk	c. Sanitary sewer / lift station improvements	1	x			Rehabbing of lift stations and		

Mid-Year UPDATE ~ October 2020

duction well development stage.
development will be completed this fall. The well pump, building, and appertenances will be in th on line in summer 2021.
the files for the 3 MMSA sites to GH and negotiations will resume when time allows.
utilize this easement to access MCWD facilities
surs on a weekly/monthly schedule for summer and winter.
ent regulations, ordinances and policies into one document. Will utilize examples from peer utilities
ace and regular press releases occuring
ing WaterSmart and advertising. 237 violations issued in 2020, no fines or shutoffs necessary for
TOML DRC meetings and evaluates connection permit applications olan accordingly
ss" program will be presented to the Board for possible approval for next budget cycle
or recycled water delivered. Surface water treatment is under evaluation for future potential
optimized based on demand scenarios.
rses set new record in 2020; Expansion opportunities are limited by current golf course obligations inued evaluation of opportunities will be examined as they are indentified.
inue through legislators as well as LVHAC and GMRP meetings.
LM-2 this fall; Drilling is expected to start as soon as the FS permit is approved; A site is being
Monitoring Well with plans being developed to have it in place by spring 2021 irements to facilitate workflow optimization
staff each month during irrigation season
ngs as necessary and made necessary adjustments to transition to virtual meetings
ngs and serve on IRWMP Admin Committee
bugh meetings and memberships
veekly meetings
MCWD with any official request
ng due to Dept. of Industrial Relations (DIR) determination
inderway, new WSS is due July 2021
and CIPP lining of sewer lines is being done to protect from SSOs

Operations & Maintenance

<u>Strategic Objectives</u>	<u>Lead</u>	<u>Metrics for Progress</u>	<u>Status</u> <u>A</u>	<u>/0 1 2 3</u>	<u>4 5 10</u> <u>Comments</u>
1 Maintain Water Distribution, Collections Systems and	JBk	a. Zero sanitary/sewer over flows (SSO)	O 2	X	Two SSOs reported in 2020
Treatment Facilities to a high standard	JBk	b. Deliver water at 99% of customer service hours or better by managing outages	0	x	No outages reported in 2020
5	JBk	c. Exercise 20% of distribution system valves annually	0	x	Maintenance staff has presently met 97% of this goal for 2020
	JBk	d. Maintain 50% of hydrants annually	0	x	Maintenance staff has presently met 96% of this goal for 2020
	JBk	e. Clean and CCTV 20% of collection system annually	O 2	x	Maintenance staff has presently met 99% of this goal for 2020
	JBk	^{f.} Maintain Fats, Oils, & Grease (FOG) program	0	x	All FOG related activities are up to date
	JBk	g. Identify the ratio of preventive to reactive maintenance for establishing a future metric	0	x	Maintenance staff is utilizing Maintenance Mgmt software to build database
2 Protect Water Distribution system from contamination	JBk	a. Maintain Backflow/Cross Connection protection program	0	x	Annual testing of backflow devices in monitored and kept up to date
	GH/CM	b. Recycled Water annual testing and reporting	O 2	x	All testing has been conducted and reporting is on schedule
	JBk	c. Conduct district-wide Backflow/Cross Connection Control sanitary survey	С	X	Survey identified 153 SRF needing backflow assembly on irrigation, 15 on fire, 61 needing repairs
³ Maximize reliability of water production	GH/JBk	a. Well inspection, maintenance, rehab program development	0	X	X Next well rehab scheduled for 2022
	CM/GH	b. Optimize surface water treatment plant production	0	x	Staff continue to operate plant to the maximum of its production capabilities
	CM/GH	c. Optimize groundwater treatment plant production	0	X	Staff continue to operate plants to the maximum of their production capabilities
4 Maximize availability of recycled water	GH/CM/JBk	a. Meet all recycled water demands during irrigation season	0	X	Met all demands for 2020. Record breaking annual Golf Course deliveries for 2020
5 Minimize non-revenue water	CM/JBk	a. Stay under threshold of AWWA standards of 10% non-revenue water (annually)	0	x	2019 non-revenue water was 6%; 2020 is on track to be meet the <10% AWWA standard
	JBk	b. Maintain meter testing accuracy program	0	x	Meter testing program continues to maintain accuracy
6 Maximize energy efficiency and reduce energy costs	JBk	a. Operation and Maintenance of MCWD Solar PV system	O	x	Maintenance staff continues to operate plant to the maximum of its production capabilities
	CM/JBt	b. Balance between Demand charges & Time of Day use charges		x	Ongoing review of electric bills and facility operations occur as supply and demand scenarios change
	CM/JBk	c. Rightsizing of equipment to actual demands	0	x	Current equipment is sized appropriately; Continually monitor for opportunities
	GH	d. Maintain awareness of potential renewable energy opportunities	0	x	Exploring alternatives for battery systems funded by the Self-Generation Incentive Program (SGIP) that could increase the efficiency of our existing solar plant.
Emergency preparedness	CM	a. Emergency Operations Plan (EOP) Update	I	x	In April staff developed a multi-level Emergency Response Plan to address operating an essential business during the COVI 19 pandemic to ensure uninterrupted W & WW service to the community; Need to form a task force of department heads/supervisors to update all aspects of the EOP plan
	GH/CM	b. Review Emergency Operations Plan (EOP) concerning an extended power outage	1	X	This will be part of the District's EOP update

Capital Projects > \$100K

Strategic Objectives	<u>Lead</u>	<u>Metrics for Progress</u>	<u>Statu</u>	<u>s A/C</u>	<u>2</u> <u>1</u>	<u>2</u>	<u>3</u>	<u>4 5</u>	<u> </u>	<u>Comments</u>
1 Maintain regulatory compliance	GH/CM	a. Laurel Pond monitoring wells permitting and construction	1		Х					USFS permits are expected an
2 Correct assets that have failed or are projected to fail	GH	a. Well 6 replacement	N			Х				Well replacement projects are
	GH	b. Well 10 replacement	N			Х				Well replacement projects are
	GH	c. Well 17 replacement	N					х		Well replacement projects are
	JBk	d. Water lateral replacements	0		Х	х				FY21 replacements COMPLETE
	JBk	e. Sewer line repair & replacement	0	Х						FY21 sewer manhole rehab an
	JBk	^{f.} Water tank rehabilitation	1		Х	Х	Х	ΧХ	(COMPLETE Clear Well T-6 reha
	JBk	g. Sewer Lift Station rehabilitation	- T		Х	х	Х			Lift station rehab work continu
	JBk/JBt	h. Diesel equipment replacement	1		Х	Х				A consultant has evaluated the
3 Improve operational efficiency and reliability	GH/MB	a. Conduct MCWD Admin Building needs assessment, prepare report, possible remodel	1		Х					On hold for higher priority pro
	GH	b. Exploratory test well at Snowcreek Golf Course	С		Х					Well 32 is now in the production
	GH	c. Snowcreek production well	1			Х				Well 32 construction and deve
										the well brought on line in sun
	CM/GH	d. WWTP sludge dewatering improvements - Screw Press	- L		Х					Equipment is in transit or on si
	GH/CM	e. Secure alternative sludge hauling & disposal option	С		Х					Sludge will be hauled to Fallon
	GH/CM	^{f.} Lake Mary TP improvements	- I		Х	х				Project delayed, resources hav
	GH	g. WWTP backup power automation	1		Х					Analysis is complete & equipm

any time and drilling bids have been received; Completion is expected by summer 2021

are re-evaluated annually and weighted against other priorities

are re-evaluated annually and weighted against other priorities

are re-evaluated annually and weighted against other priorities

ETE

and CIPP COMPLETE

rehab

tinues with installation of new style clog-free pumps

the District's fleet and replacements have been scheduled

projects/tasks

uction well development stage.

levelopment will be completed this fall; Well pump, building, & appertenances will be installed & summer 2021

on site, installation likely in next few months

Ilon, NV; Trailers & scales have been purchased, a hauling contract is ready to execute

have been allocated to more immediate needs.

ipment procured; Ops staff ready to install when time allows & before next PSPS season

Financial Management Strategic Objectives Metrics for Progress <u>Status A/O 1 2 3 4 5 10</u> <u>Lead</u> Comments a. Monitor revenue and rate stabilization reserve and adjust expenses as needed 1 Maintain financially sound organization х 0 IBt b. Conduct a Water Rate Study and implement study recommendations every 5 years X JBt c. Conduct a Wastewater Rate Study and implement study recommendations every 5 years JBt d. Conduct a Connection Fee Study and implement recommendations N crease the water/wastewater system capacity e. Evaluate purchasing controls х redit card reconciliation f. Maintain an appropriate accounting and reporting system - Annually receive an "unmodified" opinion by Х 0 porting system as opportunities are identified. the District's auditors g. Regular Investment Committee meetings to monitor investments and ensure best investment strategy 0 Х JBt h. Regular Pension Trustee meetings to monitor pension plan 0 х 2 FY Budget JBt ^{a.} Draft budget review by Board in February, approval in March 0 X view in Feb JBt/MB a. Monitor and adjust fund balance allocation 3 Ensure adequate reserves in all funds 0 JBt/MB b. Reserve policy review and recommended changes if necessary 0 JBt/MB c. Continue to maintain fund for LA DWP 50 year payment 0 х erve fund. 4 Leverage financial systems software JBt a. Evaluate accounting software as part of an Enterprise Resource Planning (ERP) solution С Х Replacement ERP system selected JBt b. Maximize value of Springbrook software suite

Information Systems & GIS

		mjormation systems a c							
<u>Strategic Objectives</u>	<u>Lead</u>	<u>Metrics for Progress</u>	<u>Statu</u> :	<u>IS</u> <u>A/O</u>	<u>0 1</u>	<u>2</u> <u>3</u>	3 4	<u>5</u> <u>1</u>	<u> </u>
1 Keep MCWD hardware environment current	ML	a. Continue to refine and streamline MCWD Device Replacement program for all desktops, laptops and servers, as well as refurbish/re-image of old PCs	0	Х					Scheduled workstation replac
	ML	b. Continue to explore new hardware applications to streamline MCWD technical operations	0	Х	: []				Deploying iPads and Collector
	JM	c. Establish WiFi network through WWTP buildings	С		X				Project complete except re-sp
	ML	d. Replace Software Servers	0	Х	:				MCWDSVR12 replaced FY21;
2 Keep MCWD software environment current	ML	a. Install latest versions for all MCWD software platforms	0	X					Continue to update software
	JM/ALL	b. Evaluate, select, & implement new ERP software	- L.		х	X			Implementation underway with
3 Development of GIS to support MCWD work functions	ML	a. Maintain MCWD ArcGIS Online Mapping	0	Х	:				Continued development of M
	ML	b. Develop MCWD/MLFPD Hydrant Fire Flow Data Program	С		Х				Fire Flow Program developed ongoing annual program
	ML	c. Prioritize and Enter MCWD Engineering Projects into MCWD GIS	0	Х	.				Slow progress on this item du
	ML	d. Leverage ESRI MOU with TOML/Mono Co. for shared GIS services and collaborative mapping	0						Recent/upcoming GIS collabs Service for all Tyler GIS integra
4 Maintain web services platforms to current technology	ML	a. Manage both MCWD Public and Intranet sites for current content & regulatory compliance	0	Х					Both sites maintained for curr
	ML	b. Implement new web development software	С		X		-		MCWD Internet and Intranet
5 Maintain security of MCWD assets	JM/ALL	a. Continually evaluate MCWD security needs	0	Х					Always evaluating/abreast of in coming months
6 Data Management	ML	a. Purge and consolidate old data, duplicate data	0	Х					Cleaned MCWD Server Room;
		Customer Relations & Community	ı Ou	tr	'ec	loc	h		
<u>Strategic Objectives</u>	<u>Lead</u>	Metrics for Progress	<u>Statu</u> :	<u>IS</u> <u>A/O</u>	<u>0 1</u>	23	3 4	<u>5</u> <u>1</u>	<u>⁰</u> <u>Comments</u>
1 Maintain consistent, positive profile in community	ВН	a. Regular Press Releases	0	Х	•				Press releases continue to be customers of our service
					1 1	1	- I - I		

BH

BH

b. Web-based outreach

c. Event participation and sponsorship

O X

The Finance Dept. reviews revenue & expenses regularly & reports monthly to the Board. Finance staff regularly communicates with other Depts. re potential future expenses for operations or capital projects initiating October 2020, to be completed and implemented April 1, 2021 WW rate study almost complete - public meetings to be held together with water rate study Connection fee study completed & implemented in CY 2019; Connection fees are updated each fiscal year to adjust for inflation; Expansion fund balances are monitored regularly in the context of the expected cost of future capital projects to norcease the water/wastewater system capacity Procurement procedures were established defining the parameters for requisitions/purchase orders and practices for credit card purchases; Compliance with procedures is confirmed before payments are made for purchases and with the monthly credit card reconciliation The District has received an unmodified opinion in each of the last six audits. Refinements are made to the accounting and reporting system as opportunities are identified. Monthly reports of investment transactions are made to the Board, and the Investment Comm. meets quarterly with the nvestment advisors. Each security purchase for the portfolio is reviewed & approved by the Finance Mgr Semi-annual meetings of pension trustees review Ee participation in the plans, review the appropriateness of investment

mi-annual meetings of pension trustees review Ee participation in the plans, review the appropriateness of investment tions available, & the opportunity for employees to prepare for their retirement

Budget prep begins in Nov. with all mgmt staff providing proposed operating, personnel, & capital budgets; Finance staff prepares revenue projections. Proposed budget is reviewed by GM & Finance Mgr. before presentation to the Board for

und balances are reviewed monthly, with projections 5 yrs into the future. Known operating & capital expenses are ncorporated into the allocation of property tax revenue to maintain fund balances for future needs.

Fund reserve policies are evaluated as part of the budget process each year and modified as appropriate

he annual contribution required to meet the future obligation is included in the budget and transferred into the appropriate

eginning the transition from Springbrook to Tyler Technologies Incode and EnerGov software systems - Project includes akeholders from all departments

lacements behind schedule due to COVID but will have all replaced by end FY21

tor technology to enhance field staff connectivity to GIS and Neptune 360 in field

e-splicing fiber connx from WWTP to Main MCC

21; Next MCWDEXCH16

re versions as needed

with Tyler Technologies

⁴ MCWD GIS Portal, Services and Featured Maps and Apps

ed and used Summer 2020, focus will shift to application improvements and FU with MLFPD for

due to COVID

ibs between agencies; hydrant flow data project, renewal of ESRI ELA, and development of Map egration

surrent content and Brown Act compliance

et sites both migrated to WordPress platform in FY21

of digital security (recent Tyler breach did not affect MCWD), will conduct physical security meeting

om; Employee digital purge days scheduled periodically

be issued monthly. In the spring, weekly COVID-19 press releases were produced to assure

Effectively using WaterSmart and Facebook to communicate with our customers Sponship of IRWMP and Livingwise complete, events were all cancelled due to COVID

Mammoth Community Water District ~ FY 2021 Strategic Plan

		Regulatory Compliance & Agre	em	ent	S			
Strategic Objectives	<u>Lead</u>	Metrics for Progress	<u>Status</u>	<u>A/0</u>	<u>1 2</u>	<u>3 4</u>	<u>5 10</u>	Comments
1 <u>Federal</u>	BH	a. Master permit re-issued by USFS	С)	x			Issued March 2020
Comply with federal permit requirements	BH/GH/MB	b. Issuance of federal Granger-Thye permit for Lake Mary outlet structure, with acceptable water rights	1	Х				Actively working with USFS s
NPDES	DU /CU /MD	clause						
	BH/GH/MB	c. Termination of USFS/MCWD 1983 Lakes Basin MOA	I	X				Actively working with USFS s
	BH/GH/MB	d. Comply with NEPA for MCWD projects	0	X	_			NEPA review completed as n
2 <u>State</u>	CM/GH	a. Meet Lahontan Regional Water Quality Control Board discharge requirements	0	X				Still in discussions with regula
Comply with state public health, state water board, water	CM	b. Update permits received from SWRCB for each facility	0	X				Permits are current
quality and environmental documentation and permit	CM	c. Update Mammoth Creek operations manual	I	<u> </u>	×			Staff is reviewing permit con
3 Agreements	BH BH	d. Compliance with State mandates for conservation	0	X				Efforts are ongoing to prepar
	CM	 e. Comply with CEQA for MCWD projects f. Laboratory compliance with TNI and ELAP standards 	0	X X				CEQA review completed as n On track with TNI implement
	ВН	a. Coordinate with CalTrout and CDFW to implement Mammoth Creek settlement terms	0	X				Relationships have been esta
	CM	 Comply with LADWP settlement agreement with a goal of extending the primary term 	0	X				On track and banking water
	GH/MB/JBt	 comply with Loowr settlement agreement with a goal of excertaing the primary term c. Analyze Lakes Basin agreements for "Out of District" sewer services 	I	X				WW Rate Study is underway,
		Government Relations						
Strategic Objectives	<u>Lead</u>	Metrics for Progress	<u>Status</u>	<u>A/0</u>	<u>1 2</u>	<u>3 4</u>	<u>5 10</u>	<u>Comments</u>
1 Develop relationships with State and Federal representatives	MB	a. Maintain relationships with State-level representatives regarding MCWD issues	0	Х				Outreach efforts w/Lahonta
	MB	b. Maintain relationships with Federal-level representatives regarding MCWD issues	0	х				Good support from Sen. Feir
		Personnel						
Strategic Objectives	<u>Lead</u>	Metrics for Progress	<u>Status</u>	<u>A/0</u>	<u>1 2</u>	<u>3 4</u>	<u>5 10</u>	<u>Comments</u>
1 Attract & retain knowledgeable & talented staff	MB/SH	a. Conduct Employee Engagement Survey	С)	ĸ			Employee Survey completed
	ALL	b. Follow through with targeted goals identified through survey process to maintain high level of Ee	0	x				staff participating in the surv Management group following 2021 which will focus on surv
2 Coordinate succession planning and integration of Workforce	CW	engagement a. Implement staffing needs vis-à-vis budget and personnel review process	0	x				Continue to work with Depar
2 Coordinate succession planning and integration of Workforce Plan with overall MCWD Strategic Business Plan		- Imperient staming needs vis a vis budget and personner review process						contained to work with Deput
	CW/ALL	b. Work with departments to facilitate hiring and onboarding processes of new employees	ο	х				Continually coordinate with [
	CW/ALL	c. Succession continuity planning and cross training	ο	x				Meeting on department need
3 Provide housing opportunities for MCWD staff	CW	a. Facilitate L'Abri COA membership meetings & administrative activities	0	х				1st meeting conducted 8/4/2
	CW	b. Engage with HOAs for Tamarack, Timberline, & Mountain Meadows condo complexes	Ο	Х	+			Attending all HOA meetings
	CW	c Maintain Rental Housing Program that aligns with District needs and is consistent with state statutes	Ο	Х	+			Reviewing all documentation
		(bylaws, tenant communication, financial reporting, maintenance, etc.)				$ \rightarrow $		_
	JBt	d. Monitor Employee Home Purchase Assist. Program to ensure the goals of the program are appropriate	0	X				MCWD is responsive to the n The Ee Housing Comm. meet
4 Maintain a collaborative relationship with IOUE Local 12	CW	and meeting staff's needs while remaining consistent with state statutes a. Obtain parameters from principles in preparation for 2021 MOU negotiations	N	,		+		Working on research data for
		Solum parameters non principles in preparation for 2021 MOO negotiations		'	`			
(Union) representeds and staff	CW	b. Draft proposal process and proposals in preparation for 2021 MOU negotiations	N	\vdash	ĸ	+		Working on research data for
	CW	a. Convert hard copy MSDS to Keller SDS (Safety Data Sheets) online system			x x x	+		Assembling all SDS's for MCW
5 Maximize software & technology to support personnel related operations	CVV	••• Convert nard copy IVISDS to Kener SDS (Salety Data Sheets) Online System						
	CW	b. Establish intranet SDS access for staff	N		κх			No activity on this project yet
	CW	c. Implement HRMS (HR Mgmt. System) via Microsoft Access	1		K X	\square		Anticipate implementation o
	CW	d. Input/merge data into HRMS system		I 1	K X			Anticipate implementation of
6 Risk Management	CW	a. Assist, facilitate & provide resources to departments to enable them to minimize risk	0	X				Continually working with dep

5 staff

5 staff

needed

gulator re draft WDR & appropropriate classification of Laurel Pond

conditions to incorporate into an updated operations manual

pare for compliance with State mandates

needed

entation

established and planning for spring of 2021 is underway

vay, which is needed for this analysis

ntan, SWRCB, DWR, BLM, USFS and electeds Feinstein's offices

ted in October, results show MCWD is above both private and public sector benchmarks with 100% of urvey

wing through with consultant recommendations; Leadership training for Mgrs scheduled for spring survey results

partment Managers regarding their staffing needs

th Department Mgrs regarding the necessary orientation needed by their new hires

needs; Looking at potential retirements, etc.

/4/20, officers appointed; Quarterly meetings scheduled

tion from each HOA; keeping informed of activities at each complex

ne needs of Ees seeking to purchase a home under the program or refinance existing primary loans. Neets annually to review the program & consider any potental changes. In for preparation; Ad hoc committee appointed

a for preparation; Ad hoc committee appointed

1CWD

yet

n of Tyler software will replace this objective

of Tyler software will replace this objective

departments to minimize risk

AGENDA ITEM

Subject: Discussion and Possible Approval of a Request to Refinance a Primary Loan under the Employee Home Purchase Assistance Program

Information Provided By: Jeff Beatty, Finance Manager

Background

In March 2019 Karen Bedow purchased a home in Bishop using the District's Employee Home Purchase Assistance (EHPA) program. Ms. Bedow is in the Subordinated Loan program, with the District loan due after 15 years and regular interest payments each year.

The EHPA policy requires any refinance of the primary loan be reviewed and approved by the Board to insure the District's financial interests are protected. If a refinance is done to withdraw cash from the equity in the home, the loan-to-value ratio increases and the District's security interest decreases.

Discussion

In January 2020, Ms. Bedow made a similar request to refinance but the process did not complete at that time. Interest rates have dropped further since that request, and Ms. Bedow is again requesting the Board approve the refinance of her primary loan. The new loan will have a 30 year term.

Financial Impact

The refinance is for the current principal balance of the primary loan and fees associated with the new loan. Because the principle balance of the refinance is lower than the original primary loan, the District's security interest in the property is not compromised, and there will be no financial impact to the District.

Requested Action

Consider and approve Ms. Bedow's request to refinance her primary loan to obtain a lower interest rate.

AGENDA ITEM

Subject: Consideration and Possible Approval of Adjustments in Compensation and Benefits Provided to the General Manager

There are no materials to support this agenda item



MAMMOTH COMMUNITY WATER DISTRICT Post Office Box 597 Mammoth Lakes, California 93546-0597

NOTICE OF A INVESTMENT COMMITTEE MEETING

NOTICE IS HEREBY GIVEN that the Finance Committee of the Board of Directors of the Mammoth Community Water District will hold an **INVESTMENT COMMITTEE MEETING** on **TUESDAY, OCTOBER 27, 2020** at **12:00 P.M.**

Please Note:

Members of the public will have the opportunity to directly address the District Board of Directors concerning any item listed on the Agenda below before or during consideration of that item.

In accordance with the California Department of Public Health's and Governor Newsom's Executive Orders N-29-20 and N-33-20, the District boardroom is closed and this meeting will be conducted solely by video/teleconference with members of the Board attending from separate remote locations in response to the threat of COVID-19. The public is invited to listen, observe, and provide comments during the meeting by either method provided for below. The Board President will call for public comment on each agenda item at the appropriate time and all votes will be taken by roll call.

For members of the public interested in viewing and having the ability to comment at the public meeting via Zoom, an internet enabled computer equipped with a microphone and speaker or a mobile device with a data plan is required. Use of a webcam is optional. You also may call in to the meeting using teleconference without video. Directors, staff, and members of the public who wish to participate in the meeting may do so by joining the following Zoom Videoconference Meeting: <u>https://zoom.us/j/7609342596</u> (meeting ID: 760 934 2596) OR Join via teleconference by dialing 1-669-900-9128, 760-934-2596#

The agenda items are:

- 1. Review Management of Investment Accounts with Advisors from Chandler Asset Management, Inc. (CAM) (CAM advisors will participate by teleconference)
- 2. Provide Direction to General Manager to Maintain or Change Current Allocation of Investments, Maintain or Change Specific Investments, or Make a Combination of Changes to Allocations or Investments to Meet Cash Flow Objectives

The meeting will be held in the conference room at the District facility located one mile east of Old Mammoth Road on Meridian Boulevard, just off Highway 203, Mammoth Lakes, California.

MARK BUSBY General Manager

Date of Issuance: Friday, October 23, 2020

Posted: MCWD Office MCWD Website: www.mcwd.dst.ca.us cc: Members, Board of Directors Town of Mammoth Lakes KMMT, KIBS, KSRW Radio

If you are an individual with a disability and need assistance or accommodation to participate in this Board meeting at any time, please call Stephanie Hake at (760) 934-2596, ext. 321, or email Ms. Hake at: shake@mcwd.dst.ca.us.

Documents and material relating to an open session agenda item that are provided to the Mammoth Community Water District Board of Directors less than 72 hours prior to a regular meeting will be available for public inspection and copying at the District facility located at 1315 Meridian Boulevard, Mammoth Lakes, California.



Mammoth Community Water District

Period Ending September 30, 2020

CHANDLER ASSET MANAGEMENT, INC. | 800.317.4747 | www.chandlerasset.com



Table of Contents

	1
SECTION 1	Economic Update
SECTION 2	Account Profile
SECTION 3	Portfolio Holdings
SECTION 4	Transactions



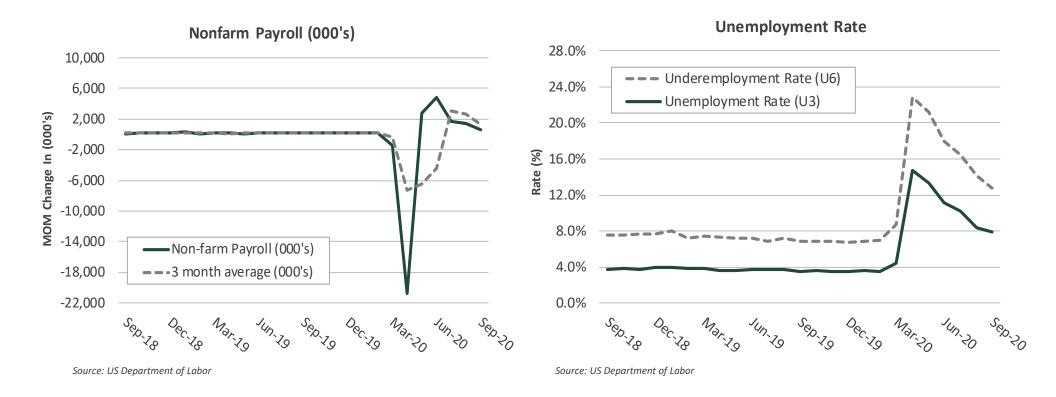
Section 1 | Economic Update



Economic Update

- The US economy continues to experience a somewhat uneven and slowing pace of economic growth, consistent with more of a U-shaped (rather than V-shaped) recovery, following a sharp decline in economic activity in the second quarter. The outlook for the economy remains uncertain and is largely dependent on the course of the pandemic, the amount of additional fiscal relief from the government, and the timeline for a vaccine, in our view. The Fed's highly accommodative monetary policy framework, along with a swift and robust fiscal policy response from the government earlier this year, has provided support for the financial markets amid a very challenging economic backdrop. However, we believe financial markets are poised for increased volatility through year-end due to the upcoming election, a resurgence in virus cases, and an unclear outlook for additional fiscal relief. If the expected timeline for a COVID-19 vaccine was pushed into second half of next year or beyond, we believe that would fuel a significant amount of financial market volatility. Concern regarding the President's health and an uncertain outlook for the rest of the campaign due to his positive COVID-19 diagnosis is likely to fuel increased volatility in the coming weeks as well.
- As expected, the Federal Open Market Committee (FOMC) kept monetary policy unchanged in September with the fed funds target rate in a range of 0.0% to 0.25%. Monetary policy remains highly accommodative and Fed Chair Powell maintained a dovish tone during his press conference. The Fed will continue to use its balance sheet to support smooth financial market functioning by purchasing Treasury and agency mortgage-backed securities and will continue to use its lending facilities to support the flow of credit to businesses and municipalities, as needed. In the September policy statement, the FOMC noted that inflation continues to run below its 2.0% target, as weaker demand and lower oil prices are holding down consumer prices. Longer-term, the FOMC will allow inflation to run above 2.0% for some period of time before it looks to tighten policy, which implies the fed funds target rate will remain anchored near zero for years. The Fed's updated summary of economic projections signals that the target fed funds rate will remain unchanged through at least 2023, as policymakers do not expect inflation to exceed 2.0% during that timeframe.
- On a year-to-date basis, the yield on 2-year Treasuries was down 144 basis points to 0.13% and the yield on 10-year Treasuries was down about 123 basis points to 0.68% at the end of September. In September, the Treasury yield curve was little changed on a month-over-month basis, following moderate curve steepening in August. We believe a wave of new Treasury issuance in August put increased upward pressure on longer-term rates.

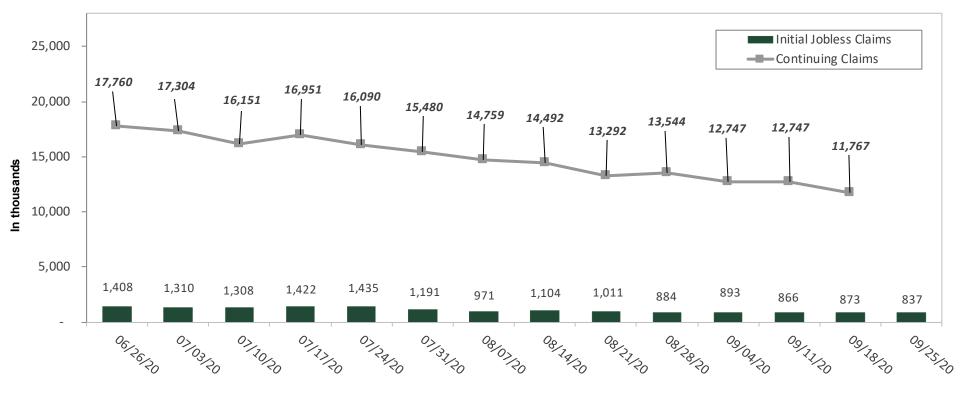
Employment



U.S. nonfarm payrolls were lower than expected, up 661,000 in September versus expectations of 859,000. The unemployment rate declined to 7.9% in September from 8.4% in August. The decline in the unemployment rate was better than expected, however, it was partially driven by a decline in the labor participation rate to 61.4% in September from 61.7% in August. The labor participation rate improved modestly after plunging to 60.2% in April, but remains near the lowest levels since the 1970's. Nearly 4.5 million people have dropped out of the labor force since January, and 12.6 million people in the labor force were unemployed in September, according to the U.S. Bureau of Labor Statistics household survey. Workers who classified themselves as employed but absent from work in the September survey understated the unemployment rate by about 0.4%. The U-6 underemployment rate, which includes those who are marginally attached to the labor force and employed part time for economic reasons, remained high but eased to 12.8% in September from 14.2% in August.



Initial Claims for Unemployment

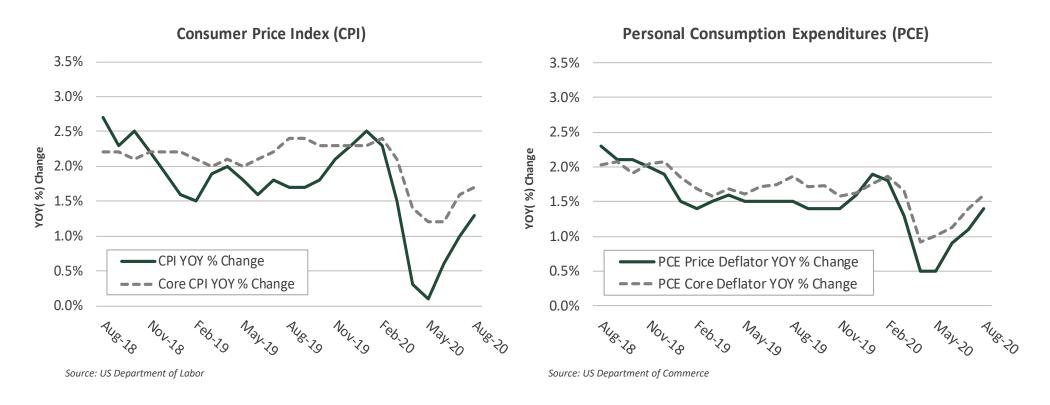


Initial Claims For Unemployment June 26, 2020 - September 25, 2020

Source: US Department of Labor

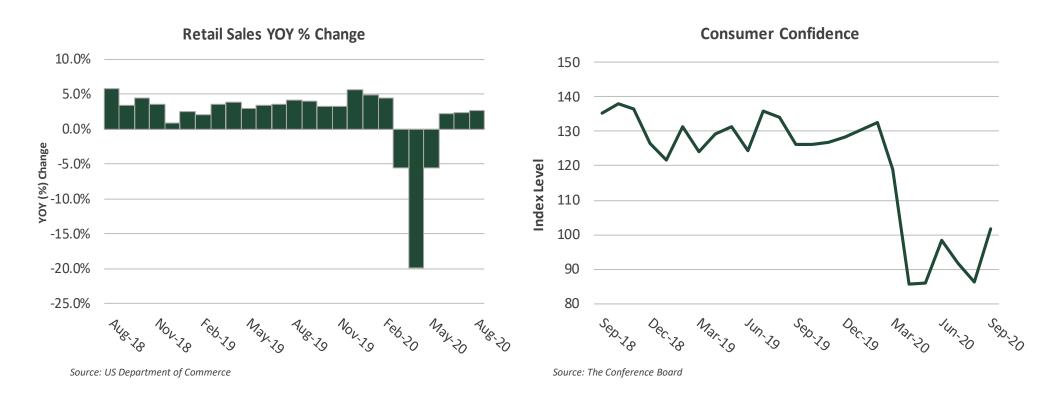
In the most recent week, initial jobless claims increased by 837,000, down slightly from 873,000 in the prior week. The level of continuing unemployment claims (where the data is lagged by one week) declined to 11.8 million from 12.7 million in the prior week. Continuing jobless claims have declined from the peak of nearly 25 million in early May, but they remain well above the 2019 average of 1.7 million.

Inflation



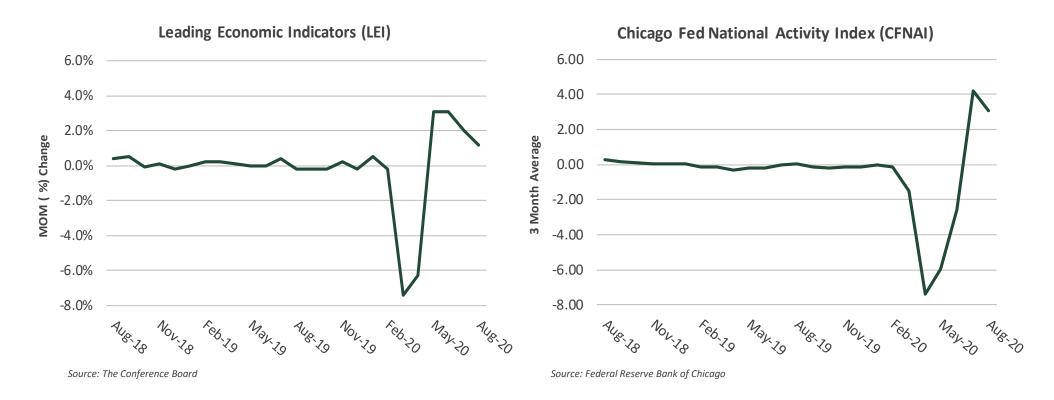
The Consumer Price Index (CPI) was up 1.3% year-over-year in August, versus up 1.0% in July. Core CPI (CPI less food and energy) was up 1.7% year-over-year in August, versus up 1.6% in July. The Personal Consumption Expenditures (PCE) index was up 1.4% year-over-year in August, versus up 1.1% year-over-year in July. Core PCE, which is the Fed's primary inflation gauge, was up 1.6% year-over-year in August, versus up 1.4% year-over-year in July. Pricing pressures are increasing but remain below the Fed's inflation target.

Consumer



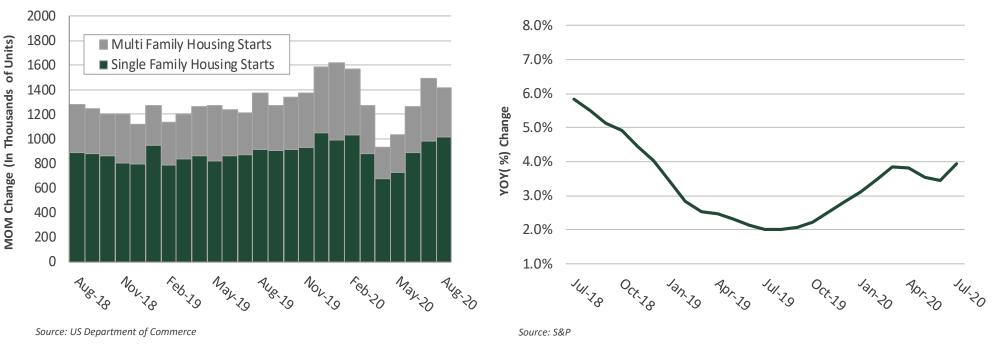
Retail sales were softer than expected in August and sales for July were revised down. On a year-over-year basis, retail sales were up 2.6% in August, versus up 2.4% in July. On a month-over-month basis, retail sales were up just 0.6% in August, following a 0.9% increase in July. Control group retail sales fell 0.2% in August, well below expectations for a 0.5% increase. The Consumer Confidence index jumped to 101.8 in September from 86.3 in August. The improvement in consumer confidence was much better than expected in September but the index remains well below pre-pandemic levels at the start of this year.

Economic Activity



The Conference Board's Leading Economic Index (LEI) rose 1.2% in August, following a 2.0% increase in July. On a year-over-year basis, the LEI was down 4.7% in August versus down 6.1% in July. According to the Conference Board, the recovery is losing steam and the US economy will likely head into 2021 under substantially weakened economic conditions. The Chicago Fed National Activity Index (CFNAI) declined to 0.79 in August from 2.54 in July. On a 3-month moving average basis, the CFNAI declined to 3.05 in August from 4.23 in July. Although the CFNAI declined in August on a 3-month moving basis, it is above the -0.7 recessionary level.

Housing

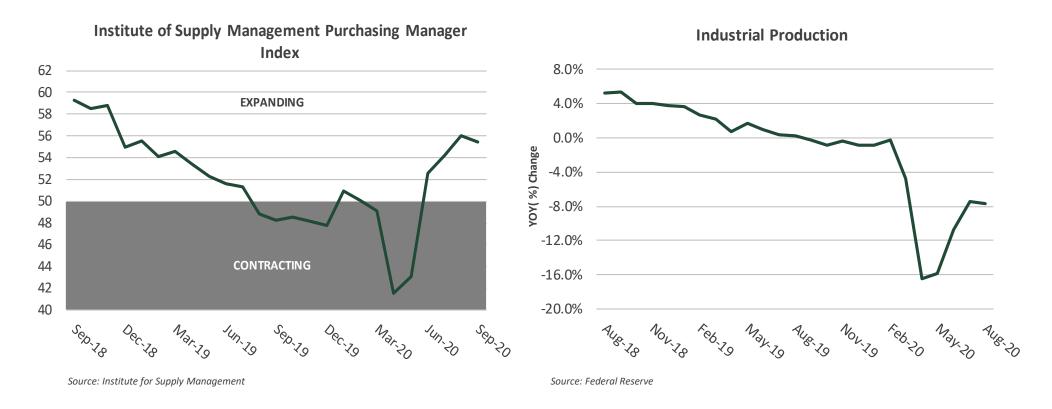


Housing Starts

S&P/Case-Shiller 20 City Composite Home Price Index

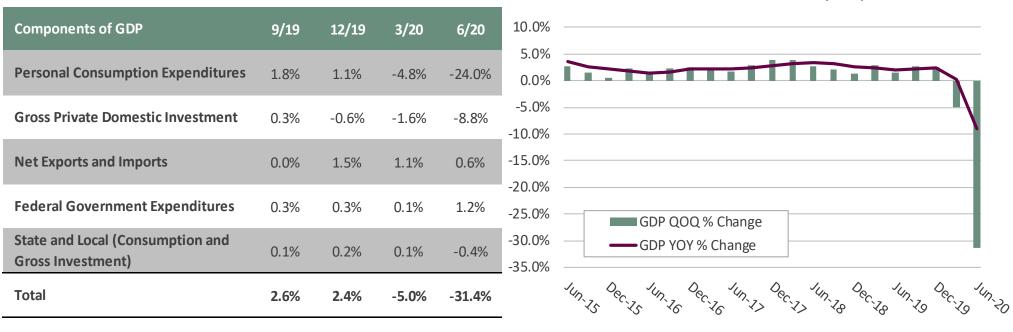
Total housing starts fell 5.1% in August to an annual pace of 1,416,000. Single family starts rose 4.1% to an annualized rate of 1,021,000, while multi-family starts declined 22.7% to an annualized rate of 395,000. On a year-over-year basis, total housing starts were up 2.8% in August. Meanwhile, permits declined 0.9% in August on a month-over-month basis, to an annualized rate of 1,470,000 (flat on a year-over-year basis). According to the Case-Shiller 20-City home price index, home prices were up 3.9% year-over-year in July versus up 3.5% year-over-year in June. The housing market has remained strong during the pandemic. Very low mortgage rates, solid stock market performance, and a meaningful shift toward working from home are providing strong tailwinds for the housing sector, despite an otherwise challenging economic backdrop.

Manufacturing



The Institute for Supply Management (ISM) manufacturing index slipped to 55.4 in September from 56.0 in August. New orders remained strong but declined to 60.2 in September from 67.6 in August. Readings above 50.0 are indicative of expansion in the manufacturing sector. The Industrial Production index was down 7.7% year-over-year in August, versus down 7.4% in July. On a month-over-month basis, the Industrial Production index increased just 0.4% in August, missing expectations of 1.2%, following a 3.5% increase in July. Capacity Utilization improved to 71.4% in August from 71.1% in July, but remains well below the long-run average of 79.8%. Overall manufacturing conditions have improved, following a deep contraction, but the pace of improvement is slowing.

Gross Domestic Product (GDP)



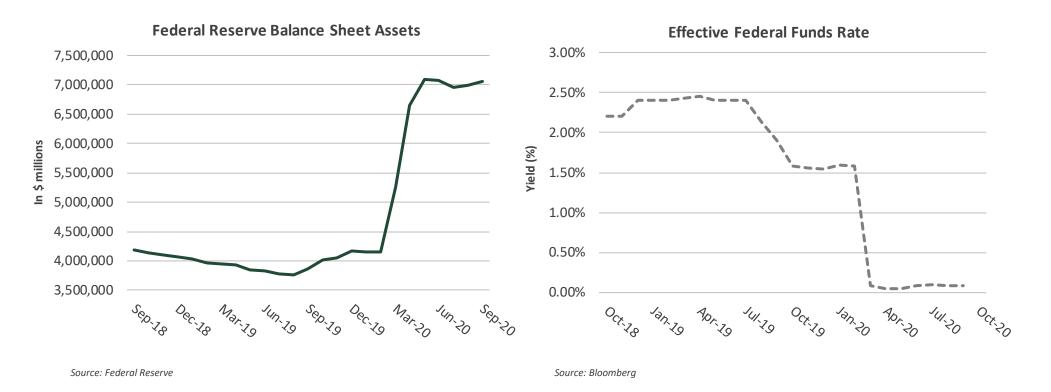
Gross Domestic Product (GDP)

Source: US Department of Commerce

Source: US Department of Commerce

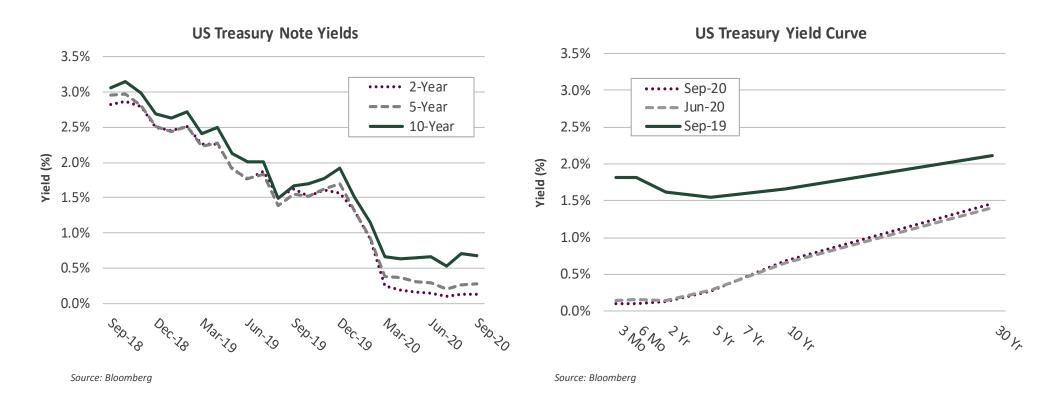
According to the third estimate, US gross domestic product (GDP) declined at an annual rate of 31.4% in the second quarter, just slightly less negative than the initial and second estimates but still the largest decline on record. This follows a 5.0% annualized decline in first quarter GDP. Personal consumption expenditures plunged 33.2% in the second quarter, following a 6.9% decline in the first quarter. The consensus forecast calls for a strong rebound in consumer spending and overall economic activity in the third quarter, and a slower pace of improvement in activity thereafter.

Federal Reserve



The Fed has taken a wide range of aggressive actions to help stabilize and provide liquidity to the financial markets. The Fed has lowered the fed funds target rate to a range of 0.0%-0.25% and continues to purchase Treasury and agency mortgage-backed securities to support smooth market functioning. Policymakers reinstated the Commercial Paper Funding Facility and Money Market Mutual Fund Liquidity Facility in order to provide liquidity to the commercial paper, money markets, and the municipal bond markets. The Fed has established the Primary Market Corporate Credit Facility and Secondary Market Corporate Credit Facility to support the corporate bond market. The Term Asset-Backed Securities Loan Facility has been established to enable the issuance of asset-backed securities backed by student loans, auto loans, credit card loans, and loans guaranteed by the Small Business Administration. The Fed has established the Paycheck Protection Program Liquidity Facility and Fed's Main Street Lending Facility to support the flow of credit to businesses. The Fed established the Municipal Liquidity Facility to purchase short-term debt directly from US states, counties, and cities. The Fed has also provided short-term funding through large-scale repo operations and lowered the reserve requirement for depository institutions.

Bond Yields



At September month-end, Treasury yields were much lower on a year-over-year basis. The 3-month T-bill yield was down 172 basis points, the 2-year Treasury yield was down 150 basis points, and the 10-Year Treasury yield was down 98 basis points, year-over-year. Yields declined precipitously in March 2020, with the Fed cutting rates by a total of 150 basis points and a flight to safe-haven assets driving down yields across the curve. The Fed has signaled plans to keep the front end of the Treasury yield curve anchored near zero for at least the next few years.

Section 2 | Account Profile

Investment Objectives

The Mammoth Community Water District's investment objectives, in order of priority, are to provide safety to ensure the preservation of capital in the overall portfolio, provide sufficient liquidity for cash needs and a market rate of return consistent with the investment program.

Chandler Asset Management Performance Objective

The performance objective for the portfolio is to earn a total rate of return through a market cycle that is equal to or above the return on the benchmark.

Strategy

In order to achieve these objectives, the portfolio invests in high quality fixed income securities consistent with the investment policy and California Government Code.



Mammoth Community Water District

Assets managed by Chandler Asset Management are in full compliance with state law and the Client's investment principles.

Category	Standard	Comment
Treasury Issues	No limitation; Faith and credit of the U.S. are pledged for the payment of principal and interest	Complies
Federal Agencies	25% max per Agency/GSE issuer; Federal agency or U.S. government-sponsored enterprises	Complies
Municipal Securities	"A" rating category or better by a NRSRO; 30% maximum; 5% max per issuer; Include obligations of the District, State of California, and any local agency within the State of California; Bonds of any of the other 49 states in addition to California; Including bonds payable solely out of the revenues from a revenue-producing property owned, controlled, or operated by the local agency, by the state, by any state, or by a department, board, agency, or authority of the local agency, authority of the state, or authority of any of the other 49 states, in addition to California.	Complies
Supranationals	"AA" rating category or better by a Nationally Recognized Statistical Rating Organization ("NRSRO"); 30% maximum; 10% max per issuer; USD denominated senior unsecured unsubordinated obligations; Issued or unconditionally guaranteed by International Bank for Reconstruction (IBRD), International Finance Corporation (IFC), or Inter-American Development Bank (IADB)	Complies
Banker's Acceptances	"A-1" short-term debt rated or better by a NRSRO; or "A" long-term debt rating category or better by a NRSRO; 40% maximum; 5% max per issuer; 180 days max maturity	Complies
Commercial Paper	"A-1" rated or better by a NRSRO; "A" long-term rating category or better by a NRSRO; 25% maximum; 5% max per issuer; District may purchase no more than 10% of the outstanding commercial paper of any single issuer; 270 days max maturity; Issuer is a corporation organized and operating in the U.S. with assets >\$500 million	Complies
Negotiable Certificates of Deposit ("NCD")	No rating required if amount of the NCD is covered by FDIC insured limit; If above FDIC insured limit, requires "A-1" short-term rated or "A" long-term issuer rating category or better by a NRSRO; 30% maximum (combined with CDARS); 5% max per issuer; Issued by a nationally or state-chartered bank, a savings association or a federal association, a state or federal credit union, or by a federally-licensed or state-licensed branch of a foreign bank.	Complies
Non-negotiable Certificates of Deposit	20% maximum (combined FDIC and collateralized); If issued in excess of the FDIC insurance limit, must be fully collateralized with securities in accordance with California law.	Complies
Placement Service (CDARS) Certificates of Deposit	30% maximum (combination of Certificates of Deposit, including CDARS)	Complies
Corporate Medium Term Notes	"A" rating category or better by a NRSRO; 10% max of the portfolio may be invested in securities where one NRSRO rates at "A" or better, and one or more NRSROs rate the security below "A" or equivalent; 30% maximum; 5% max per issuer; Corporate and depository institution debt securities; Issued by corporations organized and operating within the U.S. or by depository institutions licensed by the U.S. or any state and operating within the U.S.	Complies
Asset-Backed, Mortgage-Backed, Mortgage Pass-Through Securities, Collateralized Mortgage Obligations	"AA" rating category or better by a NRSRO; 20% maximum; 5% max per issuer; From issuers not defined as Federal Agencies, US Treasuries, or other government obligations	Does not Comply
Mutual Funds and Money Market Mutual Funds	Highest rating or "AAA" rated by two NRSROs; or SEC registered investment adviser with AUM >\$500 million and experience > 5 years; 20% maximum in Mutual Funds and Money Market Mutual Funds; 10% max per one Mutual Fund	Complies
Repurchase Agreements	102% collateralized; 1 year max maturity; Not used by Investment Adviser	Complies
Local Agency Investment Fund (LAIF)	Max amount permitted by LAIF; Not used by Investment Adviser	Complies
Local Government Investment Pools (LGIP)	other LGIPs permitted by client; No issuer limitation; Not used by Investment Adviser	Complies
Prohibited	Inverse floaters, range notes, or mortgage-derived interest-only strips, foreign currency-denominated securities, zero-interest accrual if held to maturity; Reverse repurchase agreements, securities lending, any other form of borrowing or leverage	Complies
Maximum maturity	5 years	Complies

*3 CMOs and 11 MPTs with maturities over 5 years; client contributed securities.



Portfolio Characteristics

Mammoth Community Water District

	9/30/2	020	6/30/2020
	Benchmark*	Portfolio	Portfolio
Average Maturity (yrs)	2.18	3.26	3.32
Average Modified Duration	2.12	1.99	2.03
Average Purchase Yield	n/a	1.87%	1.96%
Average Market Yield	0.15%	0.37%	0.45%
Average Quality**	AAA	AA/Aa1	AA/Aa2
Total Market Value		16,384,240	16,445,626

*ICE BAML 0-5 Yr US Treasury Index

**Benchmark is a blended rating of S&P, Moody's, and Fitch. Portfolio is S&P and Moody's respectively.

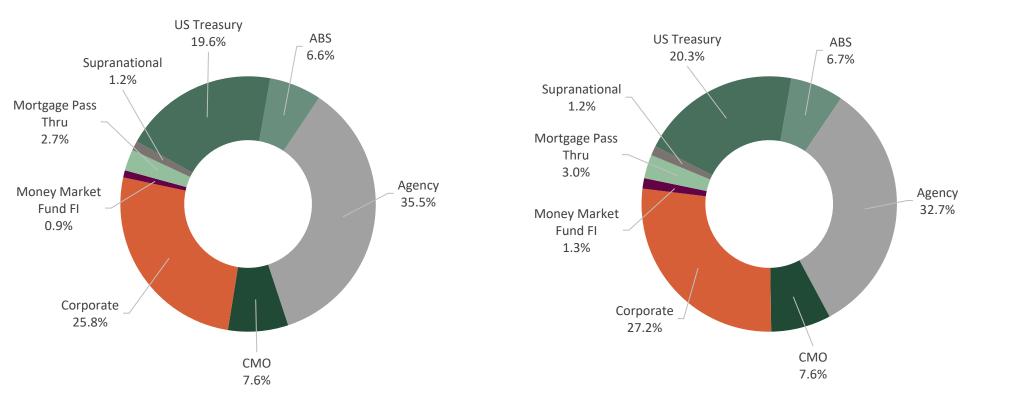


Sector Distribution

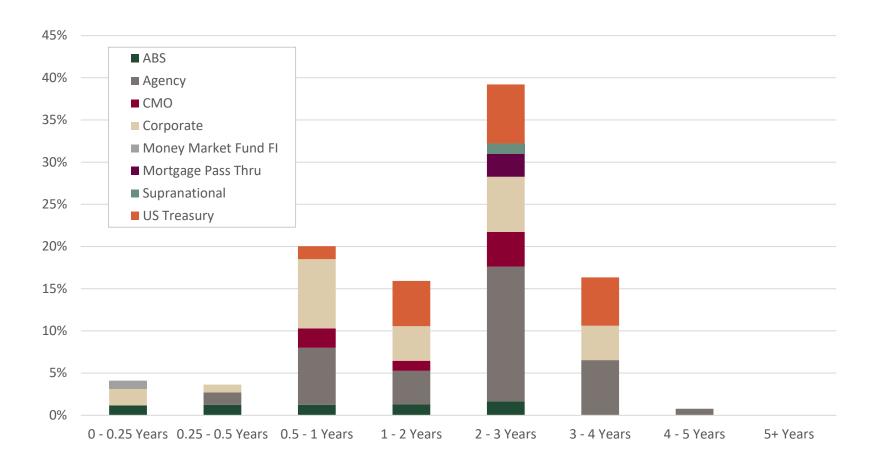
Mammoth Community Water District

September 30, 2020

June 30, 2020



Duration Allocation

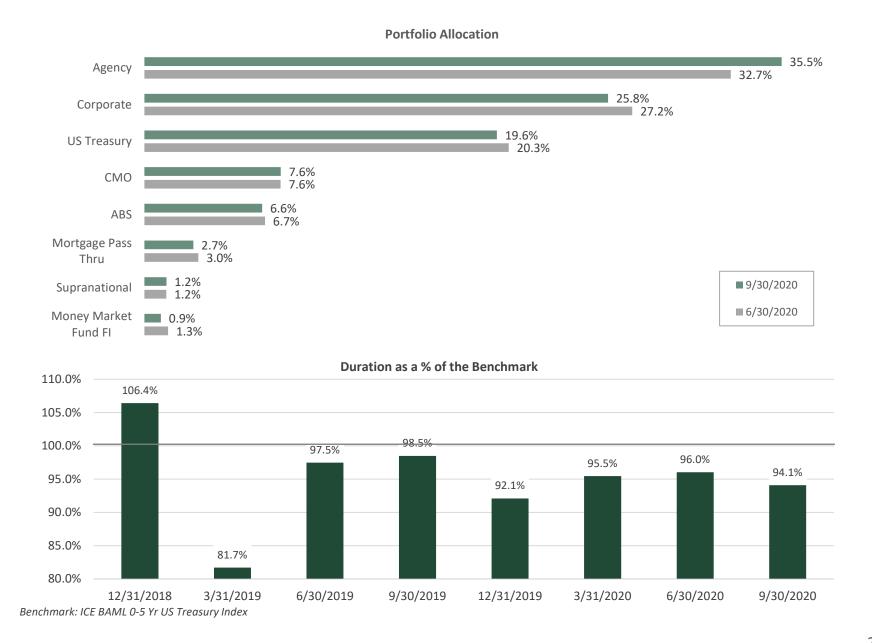


Mammoth Community Water District

	0 - 0.25	0.25 - 0.50	0.50 - 1	1 - 2	2 - 3	3 - 4	4 - 5	5+
09/30/20	4.1%	3.6%	20.0%	15.9%	39.2%	16.3%	0.8%	0.0%

Portfolio Allocation & Duration Changes

Mammoth Community Water District



As of September 30, 2020

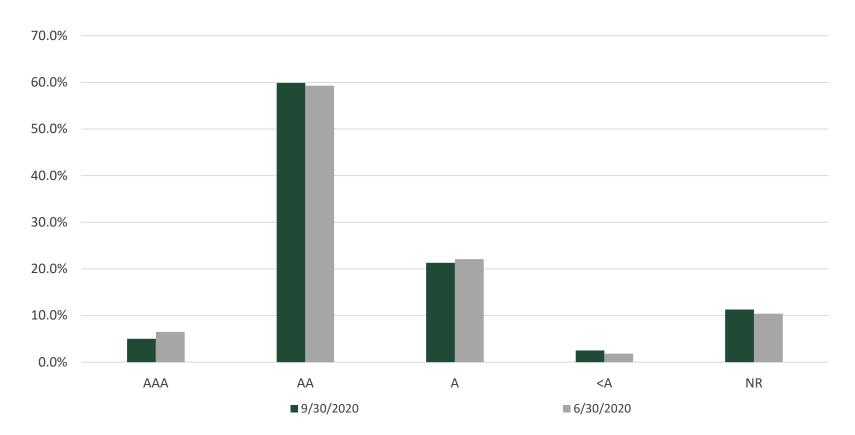
Issue Name	Investment Type	% Portfolio
Government of United States	US Treasury	19.64%
Federal Home Loan Bank	Agency	15.19%
Federal National Mortgage Association	Agency	11.68%
Federal Home Loan Mortgage Corp	Agency	6.64%
Federal Home Loan Mortgage Corp	СМО	3.93%
Federal Farm Credit Bank	Agency	1.99%
Federal National Mortgage Association	Mortgage Pass Thru	1.82%
Verizon Owner Trust	ABS	1.60%
PNC Financial Services Group	Corporate	1.58%
JP Morgan Chase & Co	Corporate	1.45%
Apple Inc	Corporate	1.43%
General Dynamics Corp	Corporate	1.38%
State Street Bank	Corporate	1.37%
Paccar Financial	Corporate	1.36%
Honda Motor Corporation	Corporate	1.36%
Chubb Corporation	Corporate	1.36%
Toronto Dominion Holdings	Corporate	1.33%
GS Mortgage Securities Corp II	СМО	1.32%
HSBC Holdings PLC	Corporate	1.32%
Royal Bank of Canada	Corporate	1.31%
Qualcomm Inc	Corporate	1.28%
Bank of New York	Corporate	1.27%
Wells Fargo Corp	Corporate	1.27%
John Deere ABS	ABS	1.25%
Citibank ABS	ABS	1.24%
Inter-American Dev Bank	Supranational	1.23%
Citigroup Commercial Mortgage Trust	CMO	1.20%
Morgan Stanley BAML Trust	СМО	1.15%
Oracle Corp	Corporate	1.02%
First American Govt Oblig Fund	Money Market Fund FI	0.92%
Federal Home Loan Mortgage Corp	Mortgage Pass Thru	0.91%
Nissan ABS	ABS	0.87%
Bank of America Corp	Corporate	0.67%
Morgan Stanley	Corporate	0.65%
Simon Property Group Inc	Corporate	0.63%
Duke Energy Field Services	Corporate	0.62%
Caterpillar Inc	Corporate	0.62%
US Bancorp	Corporate	0.62%

Issue Name	Investment Type	% Portfolio
Berkshire Hathaway	Corporate	0.62%
American Express ABS	ABS	0.61%
Honda ABS	ABS	0.59%
Goldman Sachs Inc.	Corporate	0.55%
American Express Credit	Corporate	0.47%
Toyota ABS	ABS	0.40%
Southern Company	Corporate	0.31%
TOTAL		100.00%



Quality Distribution

Mammoth Community Water District September 30, 2020 vs. June 30, 2020



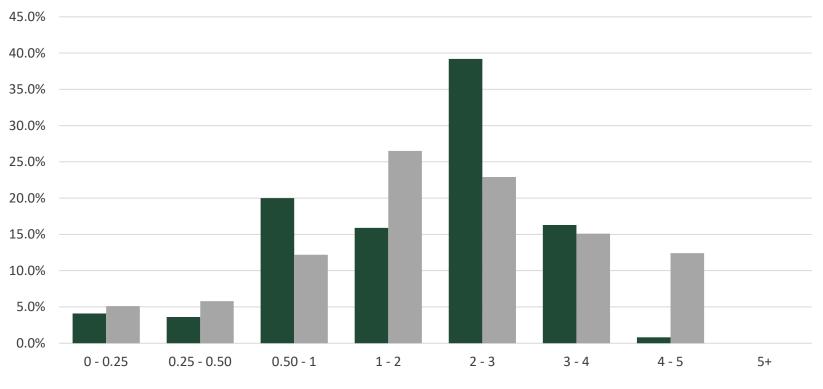
	AAA	AA	А	<a< th=""><th>NR</th></a<>	NR
09/30/20	5.0%	59.9%	21.3%	2.5%	11.3%
06/30/20	6.5%	59.3%	22.1%	1.8%	10.4%

Source: S&P Ratings

Duration Distribution

Mammoth Community Water District

Portfolio Compared to the Benchmark as of September 30, 2020



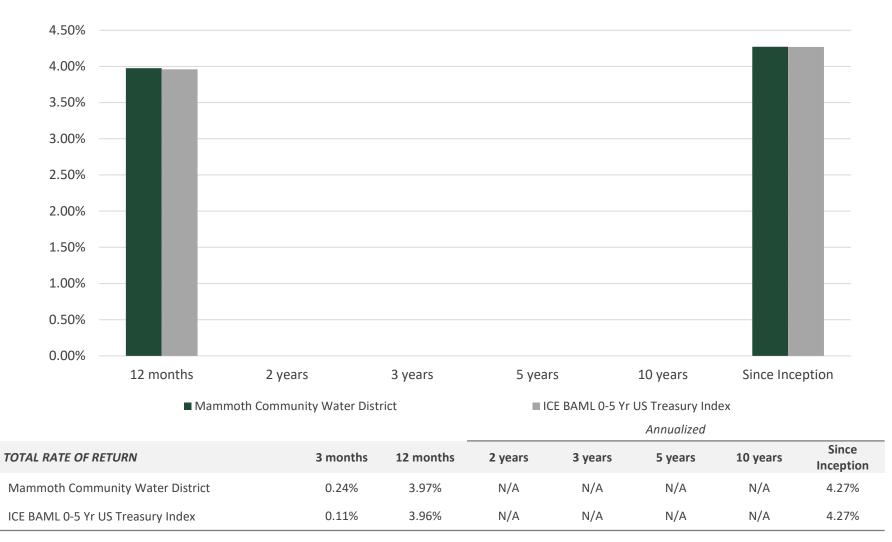
Mammoth Community Water District

■ ICE BAML 0-5 Yr US Treasury Index

	0 - 0.25	0.25 - 0.50	0.50 - 1	1 - 2	2 - 3	3 - 4	4 - 5	5+
Portfolio	4.1%	3.6%	20.0%	15.9%	39.2%	16.3%	0.8%	0.0%
Benchmark*	5.1%	5.8%	12.2%	26.5%	22.9%	15.1%	12.4%	0.0%

*ICE BAML 0-5 Yr US Treasury Index

Investment Performance



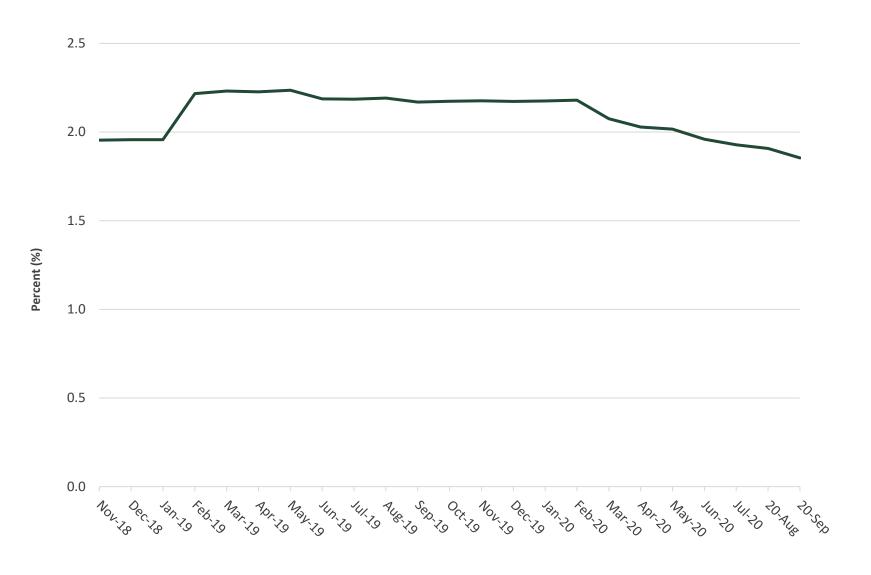
Mammoth Community Water District

Total Rate of Return Annualized Since Inception 01/31/2019

Total rate of return: A measure of a portfolio's performance over time. It is the internal rate of return, which equates the beginning value of the portfolio with the ending value; it includes interest earnings, realized and unrealized gains and losses in the portfolio.

Historical Average Purchase Yield

Mammoth Community Water District Purchase Yield as of 9/30/2020 = 1.87%



Section 3 | Portfolio Holdings

CUSIP	Security Description	Par Value/Units	Purchase Date Book Yield	Cost Value Book Value	Mkt Price Mkt YTM	Market Value Accrued Int.	% of Port. Gain/Loss	Moody/S&P Fitch	Maturity Duration
ABS									
43811BAC8	Honda Auto Receivables Trust 2017-2 A3 1.680% Due 08/16/2021	11,043.62	06/20/2017 1.67%	11,042.63 11,043.41	100.11 0.36%	11,055.52 8.25	0.07% 12.11	Aaa / AAA NR	0.88 0.08
89238KAD4	Toyota Auto Receivables Trust 2017-D A3 1.930% Due 01/18/2022	65,889.19	11/07/2017 1.92%	65,882.60 65,887.15	100.40 0.02%	66,152.54 45.92	0.40% 265.39	Aaa / AAA NR	1.30 0.21
65478WAE5	Nissan Auto Receivables Trust 2016-C A4 1.380% Due 01/17/2023	14,572.47	06/06/2017 1.81%	14,440.30 14,541.00	100.05 0.10%	14,579.38 8.94	0.09% 38.38	Aaa / NR AAA	2.30 0.03
17305EFM2	Citibank Credit Card Issuance 2014-A1 A1 2.880% Due 01/23/2023	200,000.00	06/06/2017 1.69%	207,156.00 202,936.15	100.81 0.12%	201,623.60 1,120.00	1.24% (1,312.55)	Aaa / NR AAA	2.32 0.29
02582JHJ2	American Express Credit Trust 2017-6 A 2.040% Due 05/15/2023	100,000.00	07/25/2018 2.92%	97,960.00 98,888.75	100.07 0.10%	100,069.80 90.67	0.61% 1,181.05	NR / AAA AAA	2.62 0.03
47789JAD8	John Deere Owner Trust 2019-A A3 2.910% Due 07/17/2023	200,000.00	06/24/2020 0.83%	205,257.81 204,603.95	102.25 0.27%	204,503.80 258.67	1.25% (100.15)	Aaa / NR AAA	2.79 0.85
92348AAA3	Verizon Owner Trust 2019-C A1A 1.940% Due 04/22/2024	80,000.00	10/01/2019 1.95%	79,993.83 79,995.17	102.35 0.38%	81,882.24 47.42	0.50% 1,887.07	NR / AAA AAA	3.56 1.49
65479JAD5	Nissan Auto Receivables Owner 2019-C A3 1.930% Due 07/15/2024	125,000.00	10/16/2019 1.94%	124,993.40 124,994.71	102.47 0.43%	128,087.13 107.22	0.78% 3,092.42	Aaa / AAA NR	3.79 1.62
43813KAC6	Honda Auto Receivables Trust 2020-3 A3 0.370% Due 10/18/2024	85,000.00	09/22/2020 0.38%	84,987.51 84,987.53	100.01 0.37%	85,008.84 1.75	0.52% 21.31	NR / AAA AAA	4.05 2.17
92290BAA9	Verizon Owner Trust 2020-B A 0.470% Due 02/20/2025	180,000.00	08/04/2020 0.48%	179,962.20 179,963.34	100.10 0.43%	180,172.98 25.85	1.10% 209.64	Aaa / NR AAA	4.39 2.32
TOTAL ABS		1,061,505.28	1.40%	1,071,676.28 1,067,841.16	0.27%	1,073,135.83 1,714.69	6.56% 5,294.67	Aaa / AAA Aaa	3.11 1.10
Agency									
3130A7CV5	FHLB Note 1.375% Due 02/18/2021	240,000.00	Various 1.38%	239,947.60 239,996.25	100.47 0.15%	241,125.84 394.17	1.47% 1,129.59	Aaa / AA+ AAA	0.39 0.38
3135G0K69	FNMA Note 1.250% Due 05/06/2021	350,000.00	Various 1.44%	347,202.00 349,609.88	100.66 0.15%	352,304.75 1,762.15	2.16% 2,694.87	Aaa / AA+ AAA	0.60 0.60
3130A1W95	FHLB Note 2.250% Due 06/11/2021	350,000.00	06/21/2019 1.89%	352,394.00 350,843.57	101.47 0.14%	355,135.90 2,406.25	2.18% 4,292.33	Aaa / AA+ AAA	0.70 0.69
313378JP7	FHLB Note 2.375% Due 09/10/2021	385,000.00	02/28/2019 2.57%	383,171.25 384,319.90	102.11 0.14%	393,114.65 533.39	2.40% 8,794.75	Aaa / AA+ AAA	0.95 0.94
3135G0T45	FNMA Note 1.875% Due 04/05/2022	150,000.00	08/08/2018 2.85%	144,949.50 147,917.05	102.63 0.13%	153,950.10 1,375.00	0.95% 6,033.05	Aaa / AA+ AAA	1.51 1.49



CUSIP	Security Description	Par Value/Units	Purchase Date Book Yield	Cost Value Book Value	Mkt Price Mkt YTM	Market Value Accrued Int.	% of Port. Gain/Loss	Moody/S&P Fitch	Maturity Duration
3133ELYR9	FFCB Note 0.250% Due 05/06/2022	325,000.00	04/30/2020 0.31%	324,587.25 324,670.93	100.15 0.15%	325,501.15 327.26	1.99% 830.22	Aaa / AA+ AAA	1.60 1.60
3137EAET2	FHLMC Note 0.125% Due 07/25/2022	170,000.00	07/21/2020 0.24%	169,615.80 169,652.54	99.91 0.17%	169,845.98 40.14	1.04% 193.44	Aaa / AA+ AAA	1.82 1.82
3135G0T94	FNMA Note 2.375% Due 01/19/2023	350,000.00	06/21/2019 1.83%	356,604.50 354,251.17	104.91 0.24%	367,168.55 1,662.50	2.25% 12,917.38	Aaa / AA+ AAA	2.30 2.24
3130ADRG9	FHLB Note 2.750% Due 03/10/2023	400,000.00	04/11/2019 2.34%	406,092.00 403,796.83	106.18 0.21%	424,716.80 641.67	2.60% 20,919.97	Aaa / AA+ NR	2.44 2.38
3137EAER6	FHLMC Note 0.375% Due 05/05/2023	305,000.00	05/05/2020 0.39%	304,871.90 304,889.13	100.43 0.21%	306,308.45 457.50	1.87% 1,419.32	Aaa / AA+ AAA	2.59 2.58
3135G04Q3	FNMA Note 0.250% Due 05/22/2023	245,000.00	05/20/2020 0.35%	244,262.55 244,351.45	100.07 0.22%	245,175.67 219.48	1.50% 824.22	Aaa / AA+ AAA	2.64 2.63
3137EAEN5	FHLMC Note 2.750% Due 06/19/2023	275,000.00	08/08/2018 2.92%	272,877.00 273,815.38	106.76 0.25%	293,590.28 2,142.71	1.80% 19,774.90	Aaa / AA+ AAA	2.72 2.62
3137EAES4	FHLMC Note 0.250% Due 06/26/2023	315,000.00	06/24/2020 0.35%	314,080.20 314,161.68	100.09 0.22%	315,282.87 207.81	1.93% 1,121.19	Aaa / AA+ AAA	2.74 2.73
3135G05G4	FNMA Note 0.250% Due 07/10/2023	285,000.00	07/08/2020 0.32%	284,387.25 284,433.70	99.98 0.26%	284,941.29 160.31	1.74% 507.59	Aaa / AA+ AAA	2.78 2.76
3135G0U43	FNMA Note 2.875% Due 09/12/2023	350,000.00	06/21/2019 1.87%	364,217.00 359,926.99	107.78 0.23%	377,227.55 531.08	2.31% 17,300.56	Aaa / AA+ AAA	2.95 2.85
3130A0F70	FHLB Note 3.375% Due 12/08/2023	325,000.00	02/12/2019 2.62%	336,037.00 332,297.35	109.84 0.27%	356,980.00 3,442.97	2.20%	Aaa / AA+ AAA	3.19 3.03
3130AB3H7	FHLB Note 2.375% Due 03/08/2024	250,000.00	06/14/2019 1.95%	254,782.50 253,474.66	107.06 0.31%	267,637.75 379.34	1.64% 14,163.09	Aaa / AA+ NR	3.44 3.32
3130A1XJ2	FHLB Note 2.875% Due 06/14/2024	400,000.00	03/24/2020 0.99%	430,996.00 427,176.78	109.68 0.25%	438,704.00 3,418.06	2.70% 11,527.22	Aaa / AA+ NR	3.71 3.52
3135G0X24	FNMA Note 1.625% Due 01/07/2025	120,000.00	01/08/2020 1.69%	119,617.20 119,672.82	105.38 0.35%	126,452.76 455.00	0.77% 6,779.94	Aaa / AA+ AAA	4.27 4.12
TOTAL Agen	су	5,590,000.00	1.53%	5,650,692.50 5,639,258.06	0.21%	5,795,164.34 20,556.79	35.50% 155,906.28	Aaa / AA+ Aaa	2.26 2.20
СМО									
3137BFDQ1	FHLMC K717 A2 2.991% Due 09/25/2021	369,518.01	04/30/2019 2.54%	372,303.83 370,659.69	101.77 1.45%	376,073.26 921.02	2.30% 5,413.57	NR / NR AAA	0.99 0.79
3137B3NX2	FHLMC K031 A2 3.300% Due 04/25/2023	250,000.00	03/12/2019 2.33%	255,048.83 253,146.27	106.74 0.49%	266,859.75 137.50	1.63% 13,713.48	Aaa / NR NR	2.57 2.40

CUSIP	Security Description	Par Value/Units	Purchase Date Book Yield	Cost Value Book Value	Mkt Price Mkt YTM	Market Value Accrued Int.	% of Port. Gain/Loss	Moody/S&P Fitch	Maturity Duration
17318UAD6	Citigroup Commercial Mtg Trust 2012-GC8 A4 3.024% Due 09/10/2045	191,232.01	06/22/2017 2.78%	197,357.17 196,645.83	102.42 1.55%	195,865.37 481.90	1.20% (780.46)	Aaa / NR AAA	24.96 1.66
61762MBW0	Morgan Stanley BAML Trust 2013-C10 A4 4.218% Due 07/15/2046	175,000.00	06/22/2017 1.31%	190,312.50 181,920.07	107.54 1.17%	188,198.50 615.13	1.15% 6,278.43	Aaa / NR AAA	25.81 2.50
36198FAE2	GS Mortgage Securities Trust 2013-GC14 A5 4.243% Due 08/10/2046	200,000.00	06/22/2017 1.34%	217,992.00 208,377.53	107.96 1.25%	215,914.80 707.17	1.32% 7,537.27	Aaa / NR NR	25.88 2.58
TOTAL CMO		1,185,750.02	2.14%	1,233,014.33 1,210,749.39	1.18%	1,242,911.68 2,862.72	7.60% 32,162.29	Aaa / NR Aaa	13.19 1.84
		1,100,700,001	212170	1,220,7 15105	1.10/0	2,002.72	01,101.10	7100	
Corporate									
00440EAT4	Chubb INA Holdings Inc Callable Note Cont 10/3/2020 2.300% Due 11/03/2020	220,000.00	02/21/2019 2.86%	217,984.80 219,892.22	100.14 0.54%	220,310.86 2,080.22	1.36% 418.64	A3 / A A	0.09 0.01
91159HHL7	US Bancorp Callable Note 1X 12/29/2020 2.350% Due 01/29/2021	100,000.00	06/20/2016 1.73%	102,740.00 100,195.25	100.51 0.28%	100,510.30 404.72	0.62% 315.05	A1/A+ A+	0.33 0.25
084670BQ0	Berkshire Hathaway Callable Note Cont 2/15/2021 2.200% Due 03/15/2021	100,000.00	03/10/2016 2.41%	100,186.00 100,016.76	100.72 0.27%	100,722.20 97.78	0.62% 705.44	Aa2 / AA A+	0.45 0.37
373334KF7	Georgia Power Company Callable Note Cont 3/1/2021 2.400% Due 04/01/2021	50,000.00	07/05/2016 1.47%	52,113.00 50,222.16	100.86 0.36%	50,428.15 600.00	0.31% 205.99	Baa1 / A- A-	0.50 0.41
0258M0EB1	American Express Credit Callable Note Cont 4/4/2021 2.250% Due 05/05/2021	75,000.00	09/15/2016 1.94%	76,014.00	101.00 0.30%	75,747.68 684.38	0.47% 618.31	A2 / A- A	0.59 0.51
369550BE7	General Dynamics Corp Note 3.000% Due 05/11/2021	220,000.00	02/21/2019 2.83%	220,781.00 220,215.11	101.67 0.27%	223,675.32 2,566.67	1.38% 3,460.21	A2 / A NR	0.61 0.61
857477AV5	State Street Bank Note 1.950% Due 05/19/2021	220,000.00	02/21/2019 2.93%	215,386.60 218,696.46	101.09 0.23%	222,407.68 1,573.00	1.37% 3,711.22	A1/A AA-	0.63 0.63
02665WBF7	American Honda Finance Note 1.650% Due 07/12/2021	220,000.00	02/21/2019 2.94%	213,536.40 217,885.18	101.02 0.34%	222,251.04 796.58	1.36% 4,365.86	A3 / A- NR	0.78 0.78
14912L6U0	Caterpillar Finance Serv Corp Note 1.700% Due 08/09/2021	100,000.00	04/03/2017 2.46%	96,895.00 99,390.33	101.25 0.24%	101,249.20 245.56	0.62% 1,858.87	A3 / A A	0.86 0.85
69371RN44	Paccar Financial Corp Note 1.650% Due 08/11/2021	220,000.00	02/21/2019 2.94%	213,318.60 217,663.74	101.17 0.29%	222,570.70 504.17	1.36% 4,906.96	A1/A+ NR	0.86 0.86
341099CP2	Florida Power Corp Callable Note Cont 5/15/2021 3.100% Due 08/15/2021	100,000.00	02/08/2017 2.27%	103,524.00 100,679.58	101.72 0.35%	101,718.50 396.11	0.62% 1,038.92	A1/A NR	0.87 0.62

CUSIP	Security Description	Par Value/Units	Purchase Date Book Yield	Cost Value Book Value	Mkt Price Mkt YTM	Market Value Accrued Int.	% of Port. Gain/Loss	Moody/S&P Fitch	Maturity Duration
68389XBK0	Oracle Corp Callable Note Cont 8/15/2021 1.900% Due 09/15/2021	165,000.00	11/22/2019 1.85%	165,143.55 165,076.02	101.42 0.27%	167,351.09 139.33	1.02% 2,275.07	A3 / A A-	0.96 0.87
06406RAA5	Bank of NY Mellon Corp Callable Note Cont 1/7/2022 2.600% Due 02/07/2022	100,000.00	11/28/2018 3.52%	97,233.00 98,828.71	102.90 0.31%	102,896.50 390.00	0.63% 4,067.79	A1/A AA-	1.36 1.25
69353RFB9	PNC Bank Callable Note Cont 1/18/2022 2.625% Due 02/17/2022	250,000.00	02/21/2019 3.07%	246,827.50 248,530.39	103.03 0.29%	257,572.00 802.08	1.58% 9,041.61	A2 / A A+	1.38 1.28
828807DB0	Simon Property Group Callable Note Cont 3/15/2022 2.625% Due 06/15/2022	100,000.00	08/08/2018 3.35%	97,380.00 98,841.76	102.66 1.05%	102,657.40 772.92	0.63% 3,815.64	A3 / A A	1.71 1.42
61744YAN8	Morgan Stanley Note 3.125% Due 01/23/2023	100,000.00	08/10/2018 3.55%	98,258.00 99,096.34	105.73 0.63%	105,727.00 590.28	0.65% 6,630.66	A3 / BBB+ A	2.32 2.23
949746SK8	Wells Fargo Company Callable Note 1X 1/24/2023 3.069% Due 01/24/2023	200,000.00	10/30/2019 2.52%	203,404.00 202,435.55	103.14 0.67%	206,284.60 1,142.35	1.27% 3,849.05	A2 / BBB+ A+	2.32 1.29
747525AR4	Qualcomm Inc Callable Note Cont 12/30/2022 2.600% Due 01/30/2023	200,000.00	02/11/2020 1.78%	204,734.00 203,723.32	104.79 0.46%	209,586.00 881.11	1.28% 5,862.68	A2 / A- NR	2.33 2.19
38141GWT7	Goldman Sachs Group Inc Callable Note Cont 1/23/2023 3.200% Due 02/23/2023	85,000.00	08/10/2018 3.61%	83,542.25 84,230.68	106.03 0.57%	90,125.59 287.11	0.55% 5,894.91	A3 / BBB+ A	2.40 2.24
037833AK6	Apple Inc Note 2.400% Due 05/03/2023	220,000.00	03/11/2019 2.79%	216,664.80 217,917.71	105.29 0.35%	231,632.94 2,170.67	1.43% 13,715.23	Aa1/AA+ NR	2.59 2.50
404280BA6	HSBC Holdings PLC Note 3.600% Due 05/25/2023	200,000.00	09/10/2019 2.37%	208,652.00 206,186.40	106.49 1.11%	212,985.00 2,520.00	1.32% 6,798.60	A2 / A- A+	2.65 2.51
06053FAA7	Bank of America Corp Note 4.100% Due 07/24/2023	100,000.00	08/10/2018 3.56%	102,422.00 101,373.67	109.48 0.69%	109,480.80 763.06	0.67% 8,107.13	A2 / A- A+	2.81 2.67
06406FAD5	Bank of NY Mellon Corp Callable Note Cont 6/16/2023 2.200% Due 08/16/2023	100,000.00	08/19/2019 2.05%	100,584.00 100,420.75	104.88 0.39%	104,882.80 275.00	0.64% 4,462.05	A1/A AA-	2.88 2.64
89114QCB2	Toronto Dominion Bank Note 3.250% Due 03/11/2024	200,000.00	08/19/2019 2.09%	210,012.00 207,563.15	108.41 0.77%	216,813.00 361.11	1.33% 9,249.85	Aa3 / A AA-	3.45 3.28
78015K7C2	Royal Bank of Canada Note 2.250% Due 11/01/2024	200,000.00	09/22/2020 0.69%	212,574.00 212,515.28	106.00 0.76%	211,997.00 1,875.00	1.31% (518.28)	A2 / A AA	4.09 3.88

CUSIP	Security Description	Par Value/Units	Purchase Date Book Yield	Cost Value Book Value	Mkt Price Mkt YTM	Market Value Accrued Int.	% of Port. Gain/Loss	Moody/S&P Fitch	Maturity Duration
46647PAH9	JP Morgan Chase & Co Callable Note 2X 3/1/2024 3.220% Due 03/01/2025	220,000.00	08/19/2020 1.01%	237,619.80 237,182.77	107.42 1.01%	236,315.20 590.33	1.45% (867.57)	A2 / A- AA-	4.42 3.25
TOTAL Corpo	prate	4,065,000.00	2.46%	4,097,530.30 4,103,908.66	0.51%	4,207,898.55 23,509.54	25.83% 103,989.89	A2 / A A+	1.83 1.62
Money Mark	ket Fund Fl								
31846V203	First American Govt Obligation Fund Class Y	150,713.84	Various 0.01%	150,713.84 150,713.84	1.00 0.01%	150,713.84 0.00	0.92% 0.00	Aaa / AAA AAA	0.00 0.00
TOTAL Mone	ey Market Fund Fl	150,713.84	0.01%	150,713.84 150,713.84	0.01%	150,713.84 0.00	0.92% 0.00	Aaa / AAA Aaa	0.00 0.00
Mortgage Pa	ass Thru								
3128PTJY2	FHLMC FG J13879 3.500% Due 12/01/2020	789.39	11/12/2015 1.56%	828.49 790.68	105.77 1.27%	834.91 2.30	0.01% 44.23	Aaa / AA+ AAA	0.17 0.11
3128PTM85	FHLMC FG J13983 3.500% Due 01/01/2021	887.81	10/14/2015 1.37%	937.75 890.22	105.77 1.39%	939.01 2.59	0.01% 48.79	Aaa / AA+ AAA	0.25 0.11
31418BLL8	FNMA FN MA2130 3.500% Due 12/01/2029	47,395.50	09/01/2015 2.64%	50,142.54 49,162.47	106.51 1.04%	50,479.43 138.24	0.31% 1,316.96	Aaa / AA+ AAA	9.18 2.88
3138YDAS8	FNMA FN AY0016 2.500% Due 01/01/2030	28,999.38	09/01/2015 2.24%	29,492.08 29,317.34	104.44 0.72%	30,287.76 60.42	0.19% 970.42	Aaa / AA+ AAA	9.26 2.74
3138YTMT8	FNMA FN AZ2169 2.500% Due 07/01/2030	40,349.47	09/01/2015 2.25%	41,039.44 40,802.91	104.49 0.77%	42,162.41 84.06	0.26% 1,359.50	Aaa / AA+ AAA	9.76 2.85
3138WE3R8	FNMA FN AS5307 3.000% Due 07/01/2030	35,559.55	09/01/2015 2.43%	36,973.40 36,488.72	105.01 1.07%	37,341.05 88.90	0.23% 852.33	Aaa / AA+ AAA	9.76 2.89
3138WE5U9	FNMA FN AS5358 3.000% Due 07/01/2030	36,237.64	09/01/2015 2.43%	37,678.45 37,184.53	105.01 1.08%	38,052.31 90.59	0.23% 867.78	Aaa / AA+ AAA	9.76 2.91
3138YR6T0	FNMA FN AZ0881 2.500% Due 07/01/2030	45,572.49	08/11/2016 1.95%	47,227.67 46,734.25	104.49 0.76%	47,620.65 94.94	0.29% 886.40	Aaa / AA+ AAA	9.76 2.82
31307PEF2	FHLMC FG J32834 2.500% Due 09/01/2030	26,957.48	10/14/2015 2.16%	27,610.10 27,392.32	105.75 0.65%	28,507.05 56.16	0.17% 1,114.73	Aaa / AA+ AAA	9.93 2.91
3132KFBZ4	FHLMC FG V60956 2.500% Due 09/01/2030	41,793.51	11/12/2015 2.32%	42,302.54 42,134.50	106.19 0.67%	44,379.48 87.07	0.27% 2,244.98	Aaa / AA+ AAA	9.93 2.94
3128MEMN8	FHLMC FG G15565 3.000% Due 10/01/2030	28,871.20	10/14/2015 2.38%	30,152.22 29,727.09	105.21 1.19%	30,374.12 72.18	0.19% 647.03	Aaa / AA+ AAA	10.01 2.90
31307PNB1	FHLMC FG J33086 3.000% Due 11/01/2030	41,429.58	11/12/2015 2.53%	42,834.03 42,375.55	105.04 1.11%	43,518.67 103.57	0.27% 1,143.12	Aaa / AA+ AAA	10.09 2.92

CUSIP	Security Description	Par Value/Units	Purchase Date Book Yield	Cost Value Book Value	Mkt Price Mkt YTM	Market Value Accrued Int.	% of Port. Gain/Loss	Moody/S&P Fitch	Maturity Duration
3138ETA55	FNMA FN AL8127	49,113.45	08/08/2016	49,926.77	104.85	51,493.54	0.31%	Aaa / AA+	10.26
	2.000% Due 01/01/2031		1.76%	49,692.47	0.43%	81.86	1,801.07	AAA	2.89
				437,145.48		445,990.39	2.73%	Aaa / AA+	9.75
TOTAL Mort	gage Pass Thru	423,956.45	2.27%	432,693.05	0.86%	962.88	13,297.34	Aaa	2.87
Supranation	al								
4581X0DM7	Inter-American Dev Bank Note	200,000.00	04/17/2020	199,932.00	100.64	201,278.00	1.23%	Aaa / AAA	2.65
	0.500% Due 05/24/2023		0.51%	199,941.67	0.26%	352.78	1,336.33	NR	2.63
				199,932.00		201,278.00	1.23%	Aaa / AAA	2.65
TOTAL Supra	anational	200,000.00	0.51%	199,941.67	0.26%	352.78	1,336.33	NR	2.63
US Treasury									
912828Q78	US Treasury Note	250,000.00	05/04/2016	251,552.73	100.74	251,845.75	1.55%	Aaa / AA+	0.58
512020070	1.375% Due 04/30/2021	230,000.00	1.25%	250,179.82	0.11%	1,438.52	1,665.93	AAA	0.58
912828V72	US Treasury Note	325,000.00	02/21/2019	319,210.94	102.33	332,566.33	2.04%	Aaa / AA+	1.34
512020172	1.875% Due 01/31/2022	,	2.51%	322,374.98	0.13%	1,026.66	10,191.35	AAA	1.32
912828XG0	US Treasury Note	325,000.00	02/21/2019	321,039.06	103.48	336,311.63	2.06%	Aaa / AA+	1.75
	2.125% Due 06/30/2022		2.51%	322,938.63	0.13%	1,745.33	13,373.00	AAA	1.72
912828258	US Treasury Note	200,000.00	08/29/2017	199,351.56	102.86	205,726.60	1.26%	Aaa / AA+	1.92
	1.625% Due 08/31/2022		1.53%	199,752.05	0.13%	278.31	5,974.55	AAA	1.89
912828M80	US Treasury Note	400,000.00	Various	398,554.69	104.04	416,140.80	2.56%	Aaa / AA+	2.17
	2.000% Due 11/30/2022		2.09%	399,236.25	0.13%	2,688.52	16,904.55	AAA	2.12
912828VB3	US Treasury Note	300,000.00	01/31/2020	303,984.38	104.20	312,597.60	1.92%	Aaa / AA+	2.62
	1.750% Due 05/15/2023		1.34%	303,174.22	0.15%	1,983.02	9,423.38	AAA	2.56
912828T26	US Treasury Note	400,000.00	04/11/2019	384,203.13	103.65	414,593.60	2.53%	Aaa / AA+	3.00
	1.375% Due 09/30/2023		2.31%	389,410.68	0.16%	15.11	25,182.92	AAA	2.95
9128285Z9	US Treasury Note	290,000.00	09/11/2019	300,863.67	107.72	312,395.83	1.91%	Aaa / AA+	3.34
	2.500% Due 01/31/2024		1.61%	298,252.86	0.18%	1,221.47	14,142.97	AAA	3.21
912828WJ5	US Treasury Note	280,000.00	09/11/2019	291,232.81	108.33	303,318.68	1.87%	Aaa / AA+	3.62
042020207	2.500% Due 05/15/2024	200.000.00	1.61%	288,699.34	0.19%	2,644.02	14,619.34	AAA	3.46
912828Y87	US Treasury Note	300,000.00	01/31/2020	305,203.13	105.92 0.20%	317,765.70	1.94%	Aaa / AA+	3.84
	1.750% Due 07/31/2024		1.35%	304,430.42	0.20%	884.51	13,335.28	AAA	3.72
		2 070 000 00	1.000/	3,075,196.10	0.45%	3,203,262.52	19.64%	Aaa / AA+	2.47
TOTAL US Treasury		3,070,000.00	1.86%	3,078,449.25	0.15%	13,925.47	124,813.27	Aaa	2.40
				15,915,900.83		16,320,355.15	100.00%	Aa1 / AA	3.26
TOTAL PORTFOLIO		15,746,925.59	1.87%	15,883,555.08	0.37%	63,884.87	436,800.07	Aaa	1.99
TOTAL MAR	KET VALUE PLUS ACCRUALS					16,384,240.02			



Section 4 | Transactions

Transaction Ledger

Mammoth Community Water District - Account #10652

June 30, 2020 through September 30, 2020

Transaction Type	Settlement Date	CUSIP	Quantity	Security Description	Price	Acq/Disp Yield	Amount	Interest Pur/Sold	Total Amount	Gain/Loss
ACQUISITION	S									
Purchase	07/10/2020	3135G05G4	285,000.00	FNMA Note 0.25% Due: 07/10/2023	99.785	0.32%	284,387.25	0.00	284,387.25	0.00
Purchase	07/23/2020	3137EAET2	170,000.00	FHLMC Note 0.125% Due: 07/25/2022	99.774	0.24%	169,615.80	0.00	169,615.80	0.00
Purchase	08/12/2020	92290BAA9	180,000.00	Verizon Owner Trust 2020-B A 0.47% Due: 02/20/2025	99.979	0.48%	179,962.20	0.00	179,962.20	0.00
Purchase	08/21/2020	46647PAH9	220,000.00	JP Morgan Chase & Co Callable Note 2X 3/1/2024 3.22% Due: 03/01/2025	108.009	1.01%	237,619.80	3,345.22	240,965.02	0.00
Purchase	09/24/2020	78015K7C2	200,000.00	Royal Bank of Canada Note 2.25% Due: 11/01/2024	106.287	0.69%	212,574.00	1,787.50	214,361.50	0.00
Purchase	09/29/2020	43813KAC6	85,000.00	Honda Auto Receivables Trust 2020-3 A3 0.37% Due: 10/18/2024	99.985	0.38%	84,987.51	0.00	84,987.51	0.00
Subtotal			1,140,000.00				1,169,146.56	5,132.72	1,174,279.28	0.00
TOTAL ACQUI	SITIONS		1,140,000.00				1,169,146.56	5,132.72	1,174,279.28	0.00
DISPOSITIONS	5									
Sale	07/10/2020	912828Q78	50,000.00	US Treasury Note 1.375% Due: 04/30/2021	100.988	0.15%	50,494.14	132.64	50,626.78	444.03
Sale	07/10/2020	912828XM7	60,000.00	US Treasury Note 1.625% Due: 07/31/2020	100.094		60,056.25	431.25	60,487.50	41.30
Sale	09/24/2020	78012KKU0	200,000.00	Royal Bank of Canada Note 2.5% Due: 01/19/2021	100.727	0.22%	201,454.00	902.78	202,356.78	1,674.98
Subtotal			310,000.00				312,004.39	1,466.67	313,471.06	2,160.31
Call	08/15/2020	38141GVP6	100,000.00	Goldman Sachs Group Inc Callable Note Cont 08/15/20 2.75% Due: 09/15/2020	100.000	2.73%	100,000.00	1,145.83	101,145.83	-54.96



Transaction Ledger

Mammoth Community Water District - Account #10652

June 30, 2020 through September 30, 2020

Transaction Type	Settlement Date	CUSIP	Quantity	Security Description	Price	Acq/Disp Yield	Amount	Interest Pur/Sold	Total Amount	Gain/Loss
Call	08/17/2020	46623EKG3	100,000.00	JP Morgan Chase Callable Note 1X 8/15/2020 2.295% Due: 08/15/2021	100.000	2.30%	100,000.00	0.00	100,000.00	165.91
Call	09/29/2020	46625HNX4	75,000.00	JP Morgan Chase Callable Note Cont 09/29/2020 2.55% Due: 10/29/2020	100.000	2.54%	75,000.00	796.88	75,796.88	-29.11
Subtotal			275,000.00				275,000.00	1,942.71	276,942.71	81.84
Maturity	07/22/2020	94974BGM6	100,000.00	Wells Fargo Corp Note 2.6% Due: 07/22/2020	100.000		100,000.00	0.00	100,000.00	0.00
Maturity	09/11/2020	24422ETB5	85,000.00	John Deere Capital Corp Note 2.45% Due: 09/11/2020	100.000		85,000.00	0.00	85,000.00	0.00
Subtotal			185,000.00				185,000.00	0.00	185,000.00	0.00
TOTAL DISPO	SITIONS		770,000.00				772,004.39	3,409.38	775,413.77	2,242.15

Important Disclosures

2020 Chandler Asset Management, Inc, An Independent Registered Investment Adviser.

Information contained herein is confidential. Prices are provided by IDC, an independent pricing source. In the event IDC does not provide a price or if the price provided is not reflective of fair market value, Chandler will obtain pricing from an alternative approved third party pricing source in accordance with our written valuation policy and procedures. Our valuation procedures are also disclosed in Item 5 of our Form ADV Part 2A.

Performance results are presented gross-of-advisory fees and represent the client's Total Return. The deduction of advisory fees lowers performance results. These results include the reinvestment of dividends and other earnings. Past performance may not be indicative of future results. Therefore, clients should not assume that future performance of any specific investment or investment strategy will be profitable or equal to past performance levels. All investment strategies have the potential for profit or loss. Economic factors, market conditions or changes in investment strategies, contributions or withdrawals may materially alter the performance and results of your portfolio.

Index returns assume reinvestment of all distributions. Historical performance results for investment indexes generally do not reflect the deduction of transaction and/or custodial charges or the deduction of an investment management fee, the incurrence of which would have the effect of decreasing historical performance results. It is not possible to invest directly in an index.

Source ice Data Indices, LLC ("ICE"), used with permission. ICE permits use of the ICE indices and related data on an "as is" basis; ICE, its affiliates and their respective third party suppliers disclaim any and all warranties and representations, express and/or implied, including any warranties of merchantability or fitness for a particular purpose or use, including the indices, index data and any data included in, related to, or derived therefrom. Neither ICE data, its affiliates or their respective third party providers guarantee the quality, adequacy, accuracy, timeliness or completeness of the indices or the index data or any component thereof, and the indices and index data and all components thereof are provided on an "as is" basis and licensee's use it at licensee's own risk. ICE data, its affiliates and their respective third party do not sponsor, endorse, or recommend chandler asset management, or any of its products or services.

This report is provided for informational purposes only and should not be construed as a specific investment or legal advice. The information contained herein was obtained from sources believed to be reliable as of the date of publication, but may become outdated or superseded at any time without notice. Any opinions or views expressed are based on current market conditions and are subject to change. This report may contain forecasts and forward-looking statements which are inherently limited and should not be relied upon as indicator of future results. Past performance is not indicative of future results. This report is not intended to constitute an offer, solicitation, recommendation or advice regarding any securities or investment strategy and should not be regarded by recipients as a substitute for the exercise of their own judgment.

Fixed income investments are subject to interest, credit and market risk. Interest rate risk: the value of fixed income investments will decline as interest rates rise. Credit risk: the possibility that the borrower may not be able to repay interest and principal. Low rated bonds generally have to pay higher interest rates to attract investors willing to take on greater risk. Market risk: the bond market in general could decline due to economic conditions, especially during periods of rising interest rates.

Ratings information have been provided by Moody's, S&P and Fitch through data feeds we believe to be reliable as of the date of this statement, however we cannot guarantee its accuracy.

Security level ratings for U.S. Agency issued mortgage-backed securities ("MBS") reflect the issuer rating because the securities themselves are not rated. The issuing U.S. Agency guarantees the full and timely payment of both principal and interest and carries a AA+/Aaa/AAA by S&P, Moody's and Fitch respectively.



Benchmark Disclosures

ICE BAML 0-5 Yr US Treasury Index

The ICE BAML 0-5 Year US Treasury Index tracks the performance of US Dollar denominated Sovereign debt publically issued by the US government in its domestic market with maturities less than three years. Qualifying securities must have at least 18 months to maturity at point of issuance, at least one month and less than five years remaining term to final maturity, a fixed coupon schedule and a minimum amount outstanding of \$1 billion. (Index: GVQA. Please visit www.mlindex.ml.com for more information)

